

# KTX-WN91242242ZZZZ

KTX Prime

**CONTRAST SENSORS** 





### Ordering information

Туре	Part no.
KTX-WN91242242ZZZZ	1078078

Other models and accessories → www.sick.com/KTX\_Prime





#### Detailed technical data

#### **Features**

Dimensions (W x H x D)	30 mm x 53 mm x 78.5 mm
Sensing distance	25 mm
Sensing distance tolerance	± 6 mm
Housing design (light emission)	Rectangular
Light source	LED, RGB <sup>1)</sup>
Wave length	470 nm, 525 nm, 625 nm
Light emission	Short device side
Light spot size	1.2 mm x 5.3 mm
Light spot direction	Vertical <sup>2)</sup>
Teach-in mode	1-point teach-in, 2-point teach-in, dynamic Teach-in, auto mode
Output function	Light/dark switching
Delay time	Adjustable

 $<sup>^{1)}</sup>$  Average service life: 100,000 h at  $T_U$  = +25 °C.

#### Mechanics/electronics

Supply voltage	10.8 V DC 28.8 V DC <sup>1)</sup>
Ripple	$\leq$ 5 $V_{pp}^{2}$
Power consumption	< 100 mA <sup>3)</sup>
Switching frequency	50 kHz <sup>4)</sup>
Response time	10 μs <sup>5)</sup>

 $<sup>^{1)}</sup>$  Limit values: DC 12 V (-10 %) ... DC 24 V (+20 %). Operation in short-circuit protected network max. 8 A.

 $<sup>^{2)}</sup>$  In relation to long side of housing.

 $<sup>^{\</sup>rm 2)}$  May not exceed or fall below  ${\rm U_{V}}$  tolerances.

<sup>3)</sup> Without load.

<sup>&</sup>lt;sup>4)</sup> With light/dark ratio 1:1.

 $<sup>^{5)}</sup>$  Signal transit time with resistive load.

 $<sup>^{6)}</sup>$  Total current of all Outputs.

Jitter	5 µs
Switching output	NPN
Switching output (voltage)	NPN: HIGH = $V_S$ / LOW $\leq$ 3 V
Output current I <sub>max.</sub>	100 mA <sup>6)</sup>
Input, blanking input (AT)	Blanked: U < 2 V: free-running: U = 10 V < Uv
Input, fine/coarse (F/C)	Coarse: U < 2 V: fine: U = 10 V < Uv
Input, light/dark (L/D)	Light: $U < 2 V$ : dark: $U = 10 V < U_V$
Retention time (ET)	25 ms, non-volatile memory
Connection type	Male connector M12, 4-pin
Protection class	III
Circuit protection	U <sub>V</sub> connections, reverse polarity protected Output Q short-circuit protected Interference pulse suppression
Enclosure rating	IP67
Weight	94 g
Housing material	VISTAL®

 $<sup>^{1)}</sup>$  Limit values: DC 12 V (-10 %) ... DC 24 V (+20 %). Operation in short-circuit protected network max. 8 A.

#### Ambient data

Ambient operating temperature	-20 °C +60 °C
Ambient storage temperature	-25 °C +75 °C
Shock load	According to IEC 60068-2-27 (30 g/11 ms)
UL File No.	E181493

#### Classifications

ECI@ss 5.0	27270906
ECI@ss 5.1.4	27270906
ECI@ss 6.0	27270906
ECI@ss 6.2	27270906
ECI@ss 7.0	27270906
ECI@ss 8.0	27270906
ECI@ss 8.1	27270906
ECI@ss 9.0	27270906
ETIM 5.0	EC001820
ETIM 6.0	EC001820
UNSPSC 16.0901	39121528

<sup>2)</sup> May not exceed or fall below U<sub>v</sub> tolerances.

<sup>3)</sup> Without load.

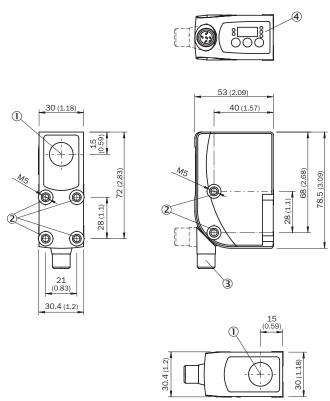
<sup>&</sup>lt;sup>4)</sup> With light/dark ratio 1:1.

<sup>5)</sup> Signal transit time with resistive load.

<sup>&</sup>lt;sup>6)</sup> Total current of all Outputs.

#### Dimensional drawing (Dimensions in mm (inch))

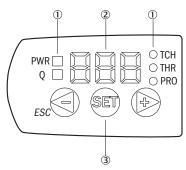
#### KTX Prime



- ① Optical axis and light emissionedge / length housing side
- ② Threaded mounting hole M5
- 3 Connector M12 (rotatable up to 180°)
- 4 Control panel

#### Adjustments

#### KTS/KTX Prime



- ① LED status indicator
- ② Display
- 3 Control panel

#### Connection diagram

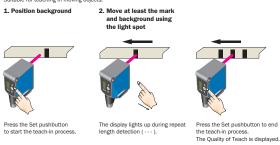
#### Cd-381

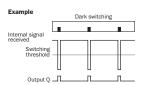


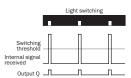
#### Concept of operation

KTS/KTX Prime - Setting the switching threshold (dynamic Teach-in)









Switching characteristics
The optimum emitted light is selected automatically (at RGB variants).
Static teach-in: light/dark setting is defined using teach-in sequence.
Dynamic teach-in: switching output active on mark, if background is longer in the field of view during the teach-in.

The switching threshold is set in the center between the background and the mark. Keylock (activation and deactivation): Press and hold the "+" pushbutton > 10 s.

The Q-LED (yellow) flashes and the "Err" error message appears on the display.

#### KTS/KTX Prime - setting the switching threshold (2-point teach-in)

Suitable for manual positioning of the object to be detected, e.g. marks and background.

#### 1. Position mark



When setting the contrasts to be detected, "1st" flashes. Press set button.

#### 2. Position background

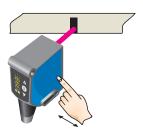


When setting the contrasts to be detected, "2nd" flashes. Press set button. The Quality of Teach is displayed.

KTS/KTX Prime - Setting the switching threshold (color mode)

Suitable for teaching in color properties.

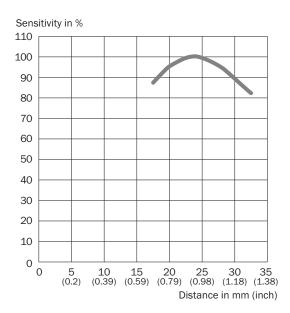
#### 1. Position mark/color property



When detecting the contrast or color to be detected, "1st" flashes.
Press set button. The Quality of Teach-in is displayed.

#### Characteristic curve

Sensing distance 25 mm, light spot direction horizontal/vertical



#### Recommended accessories

Other models and accessories → www.sick.com/KTX\_Prime

	Brief description	Туре	Part no.
Universal bar clamp systems			
	Plate G for universal clamp bracket, steel, zinc coated, universal clamp and mounting hardware included	BEF-KHS-G01	2022464

# KTX-WN91242242ZZZ | KTX Prime

CONTRAST SENSORS

	Brief description	Туре	Part no.
	Plate K for universal clamp bracket, steel, zinc coated, universal clamp and mounting hardware included	BEF-KHS-K01	2022718
	Universal clamp bracket for rod mounting, steel, zinc coated, without mounting hardware	BEF-KHS-KH1	2022726
	Mounting bar, straight, 200 mm, steel, steel, zinc coated, without mounting hardware	BEF-MS12G-A	4056054
	Mounting bar, straight, 300 mm, steel, steel, zinc coated, without mounting hardware	BEF-MS12G-B	4056055
	Mounting bar, L-shaped, 150 mm x 150 mm, steel, steel, zinc coated, without mounting hardware	BEF-MS12L-A	4056052
	Mounting bar, L-shaped, 250 x 250 mm, steel, steel, zinc coated, without mounting hardware	BEF-MS12L-B	4056053

## SICK AT A GLANCE

SICK is one of the leading manufacturers of intelligent sensors and sensor solutions for industrial applications. A unique range of products and services creates the perfect basis for controlling processes securely and efficiently, protecting individuals from accidents and preventing damage to the environment.

We have extensive experience in a wide range of industries and understand their processes and requirements. With intelligent sensors, we can deliver exactly what our customers need. In application centers in Europe, Asia and North America, system solutions are tested and optimized in accordance with customer specifications. All this makes us a reliable supplier and development partner.

Comprehensive services complete our offering: SICK LifeTime Services provide support throughout the machine life cycle and ensure safety and productivity.

For us, that is "Sensor Intelligence."

# **WORLDWIDE PRESENCE:**

Contacts and other locations www.sick.com

