

SAW Components

SAW RF filter for base station

Series/type: Ordering code: B5193 B39262B5193U410

Date: Version: June 18, 2013 2.0

© EPCOS AG 2015. Reproduction, publication and dissemination of this publication, enclosures hereto and the information contained therein without EPCOS' prior express consent is prohibited.

EPCOS AG is a TDK Group Company.

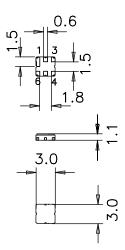
SAW Components		B5193
SAW RF filter		2580.00 MHz
Data sheet	SMD	
Application		
 Low-loss RF filter for TD-LTE Usable passband 100 MHz 		

Unbalanced to Unbalanced operation



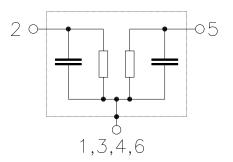
Features

- Package size 3.0 x 3.0 x 1.1 mm³
- Package code DCC6C
- RoHS compatible
- Approximate weight 0.037 g
- Ceranic Package for Surface Mount Technology (SMT)
- Ni, gold-plated terminals
- Electrostatic Sensitive Device (ESD)
- Moisture Sensitive Level 1
- Filter surface passivated



Pin configuration

- 2 Input
- 5 Output
- 1,3,4,6 Case grounded



Please read *cautions and warnings and important notes* at the end of this document.

June 18, 2013

2

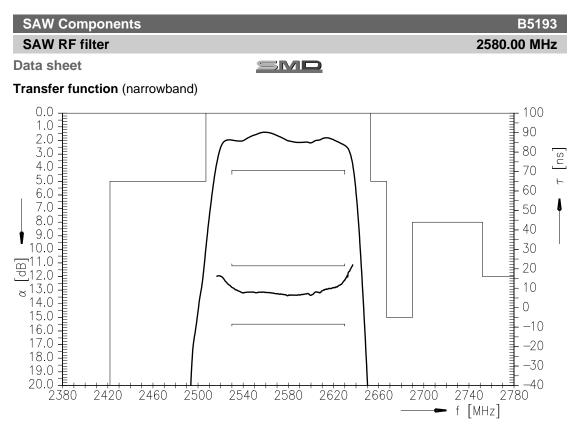
⇔TDK

SAW Components					B5193	
SAW RF filter					2580.00 MHz	
Data sheet	SME					
Characteristics						
Temperature range for specification:T= -40 °C to $+85$ °CTerminating source impedance: $Z_S = 50 \Omega$ Terminating load impedance: $Z_L = 50 \Omega$						
		min.	typ. @ 25 °C	max.		
Center frequency f ₀	с	_	2580.00	—	MHz	
Maximum insertion attenuation α 2530.0 2630.0 MHz	¢ _{max}	_	2.5	4.2	dB	
Amplitude ripple (p-p) ∆ 2530.0 2630.0 MHz	Δα	_	1.1	2.8	dB	
Group Delay ripple (p-p) ∆ 2530.0 2630.0 MHz	Δτ	_	10	30	ns	
Input VSWR 2530.0 2630.0 MHz Output VSWR 2530.0 2630.0 MHz		_	2.1 2.1	2.5 2.7		
Absolute Attenuation 0 50.00 2025.00 MHz 2110.00 2170.00 MHz 2170.00 2422.00 MHz 2422.00 2507.00 MHz 2652.88 2667.00 MHz 2667.00 2690.00 MHz 2690.00 2752.00 MHz 2800.00 3400.00 MHz 3400.00 5000.00 MHz 5000.00 6000.00 MHz	⁴ abs	25 30 24 5 15 8 12 20 13 8	40 38 32 9 20 23 22 25 25 25 24 15		dB dB dB dB dB dB dB dB dB dB dB dB dB d	

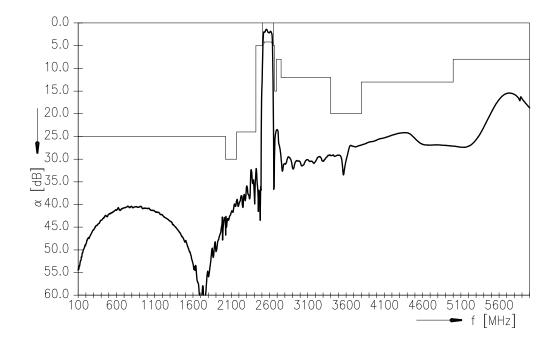
⇔TDK

SAW Components				B5193
SAW RF filter				2580.00 MHz
Data sheet		SM		
Maximum ratings				
Operable temperature range	Т	-45/+125	°C	
Storage temperature range	T _{stg}	-45/+125	°C	
DC voltage	V _{DC}	6	V	
ESD voltage	V _{ESD}	50 ¹⁾	V	machine model, 10 pulses
Input power at				
2530.0 2630.0MHz	P _{IN}	15	dBm	1000hrs@85°C , CW

¹⁾ acc. to JESD22-A115B (machine model), +/- 10 pulse.

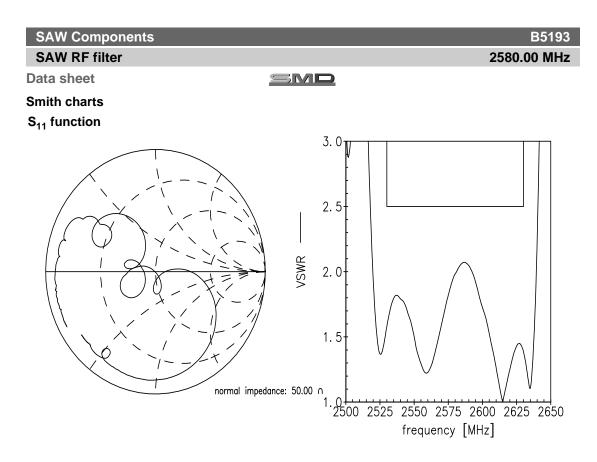


Transfer function (wideband)

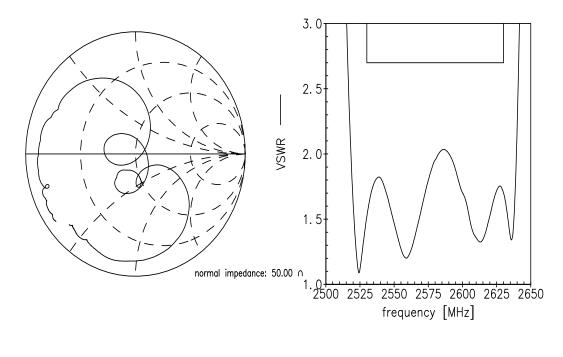


5

⇔TDK



S₂₂ function



6

Please read *cautions and warnings and important notes* at the end of this document.

SAW Components

B5193

2580.00 MHz

SAW RF filter

SMD

References

Туре	B5193
Ordering code	B39262B5193U410
Marking and package	C61157-A7-A67
Packaging	F61074-V8228-Z000
Date codes	L_1126
S-parameters	B5193_NB.s2p, B5193_WB.s2p See file header for port/pin assignment table
Soldering profile	S_6001
RoHS compatible	RoHS-compatible means that products are compatible with the requirements according to Art. 4 (substance restrictions) of Di- rective 2011/65/EU of the European Parliament and of the- Council of June 8th, 2011,on the restriction of the use of certain hazardous substances in electrical and electronic equipment ("Directive") with due regard to the application of exemptions as per Annex III of the Directive in certain cases.
Matching coils	See Inductor pdf-catalog <u>http://www.tdk.co.jp/tefe02/coil.htm#aname1</u> and Data Library for circuit simulation <u>http://www.tdk.co.jp/etvcl/index.htm</u> for a large variety of matching coils.

For further information please contact your local EPCOS sales office or visit our webpage at www.epcos.com.

Published by EPCOS AG Systems, Acoustics, Waves Business Group P.O. Box 80 17 09, 81617 Munich, GERMANY

© EPCOS AG 2013. This brochure replaces the previous edition.

For questions on technology, prices and delivery please contact the Sales Offices of EPCOS AG or the international Representatives.

Due to technical requirements components may contain dangerous substances. For information on the type in question please also contact one of our Sales Offices.

Please read *cautions and warnings and important notes* at the end of this document.

The following applies to all products named in this publication:

- 1. Some parts of this publication contain statements about the suitability of our products for certain areas of application. These statements are based on our knowledge of typical requirements that are often placed on our products in the areas of application concerned. We nevertheless expressly point out that such statements cannot be regarded as binding statements about the suitability of our products for a particular customer application. As a rule, EPCOS is either unfamiliar with individual customer applications or less familiar with them than the customers themselves. For these reasons, it is always ultimately incumbent on the customer to check and decide whether an EPCOS product with the properties described in the product specification is suitable for use in a particular customer application.
- 2. We also point out that in individual cases, a malfunction of electronic components or failure before the end of their usual service life cannot be completely ruled out in the current state of the art, even if they are operated as specified. In customer applications requiring a very high level of operational safety and especially in customer applications in which the malfunction or failure of an electronic component could endanger human life or health (e.g. in accident prevention or life-saving systems), it must therefore be ensured by means of suitable design of the customer application or other action taken by the customer (e.g. installation of protective circuitry or redundancy) that no injury or damage is sustained by third parties in the event of malfunction or failure of an electronic component.
- 3. The warnings, cautions and product-specific notes must be observed.
- 4. In order to satisfy certain technical requirements, some of the products described in this publication may contain substances subject to restrictions in certain jurisdictions (e.g. because they are classed as hazardous). Useful information on this will be found in our Material Data Sheets on the Internet (www.epcos.com/material). Should you have any more detailed questions, please contact our sales offices.
- 5. We constantly strive to improve our products. Consequently, the products described in this publication may change from time to time. The same is true of the corresponding product specifications. Please check therefore to what extent product descriptions and specifications contained in this publication are still applicable before or when you place an order. We also reserve the right to discontinue products named in this publication will always be available. The aforementioned does not apply in the case of individual agreements deviating from the foregoing for customer-specific products.
- 6. Unless otherwise agreed in individual contracts, all orders are subject to the current version of the "General Terms of Delivery for Products and Services in the Electrical Industry" published by the German Electrical and Electronics Industry Association (ZVEI).
- 7. The trade names EPCOS, BAOKE, Alu-X, CeraDiode, CeraLink, CSMP, CSSP, CTVS, DeltaCap, DigiSiMic, DSSP, FilterCap, FormFit, MiniBlue, MiniCell, MKD, MKK, MLSC, MotorCap, PCC, PhaseCap, PhaseCube, PhaseMod, PhiCap, SIFERRIT, SIFI, SIKOREL, SilverCap, SIMDAD, SiMic, SIMID, SineFormer, SIOV, SIP5D, SIP5K, ThermoFuse, WindCap are trademarks registered or pending in Europe and in other countries. Further information will be found on the Internet at www.epcos.com/trademarks.