

Multilayer Ceramic Chip Capacitors

C1608CH2A332J080AA



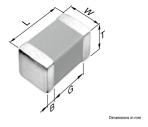






TDK item description C1608CH2A332JT****

Applications	Commercial Grade	
Feature	Mid Voltage (100 to 630V)	
Series	C1608 [EIA 0603]	
Status	Production	



	Size
Length(L)	1.60mm +0.15,-0.10mm
Width(W)	0.80mm +0.15,-0.10mm
Thickness(T)	0.80mm +0.15,-0.10mm
Terminal Width(B)	0.20mm Min.
Terminal Spacing(G)	
Recommended Land Pattern (PA)	0.70mm to 1.00mm(Flow Soldering)
	0.60mm to 0.80mm(Reflow Soldering)
Recommended Land Pattern (PB)	0.80mm to 1.00mm(Flow Soldering)
Necommended Land Fattern (FB)	0.60mm to 0.80mm(Reflow Soldering)
Recommended Land Pattern (PC)	0.60mm to 0.80mm(Flow Soldering)
necommended Land Fattern (FC)	0.60mm to 0.80mm(Reflow Soldering)

Electrical Characteristics		
Capacitance	3.3nF ±5%	
Rated Voltage	100VDC	
Temperature Characteristic	CH(0±60ppm/°C)	
Q (Min.)	1000	
Insulation Resistance (Min.)	10000ΜΩ	

Other	
Coldoring Mothod	Wave (Flow)
Soldering Method	Reflow
AEC-Q200	No
Packing	Punched (Paper)Taping [180mm Reel]
Package Quantity	4000pcs

[!] Images are for reference only and show exemplary products. ! This PDF document was created based on the data listed on the TDK Corporation website.

[!] All specifications are subject to change without notice.

C1608CH2A332J080AA

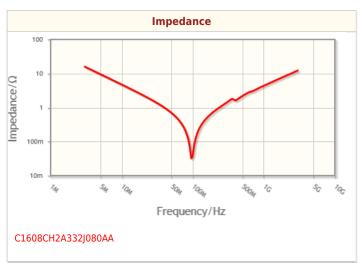


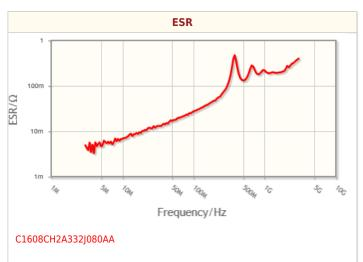


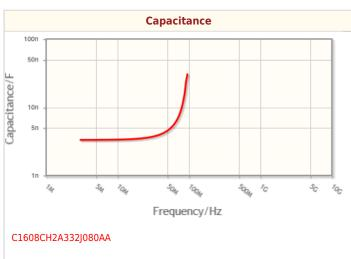


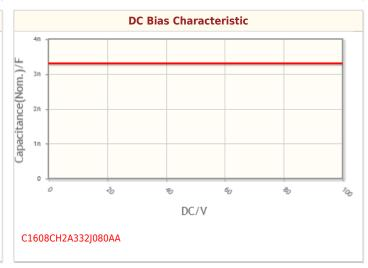


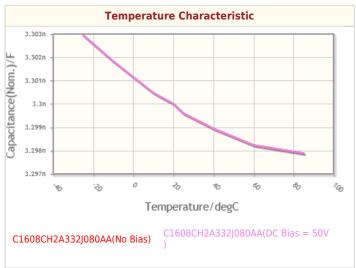
Characteristic Graphs(This is reference data, and does not guarantee the products characteristics.)











[!] Images are for reference only and show exemplary products.

[!] This PDF document was created based on the data listed on the TDK Corporation website.

[!] All specifications are subject to change without notice.

C1608CH2A332J080AA

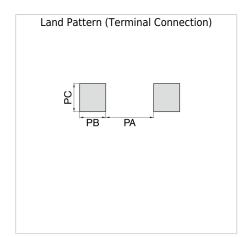








Associated Images



[!] This PDF document was created based on the data listed on the TDK Corporation website.

[!] All specifications are subject to change without notice.