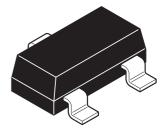


2N7002 60V SOT23 N-channel enhancement mode MOSFET

Summary

V _{(BR)DSS}	$R_{DS(on)}$ (Ω)	I _D (A)	
60	7.5 @ V _{GS} = 10V	0.5	
	7.5 @ V _{GS} = 5V	0.05	

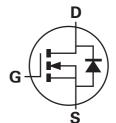


Description

A small signal MOSFET for general purpose switching applications.

Features

- · Fast switching speed
- · Low gate drive capability
- SOT23 package

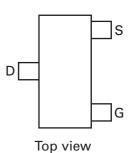


Applications

· General switching applications

Ordering information

Device	Reel size (inches)	Tape width (mm)	Quantity per reel
2N7002	7	8	3,000



Device marking

702

Absolute maximum ratings

Parameter	Symbol	Limit	Unit
Drain-source voltage	V _{DS}	60	V
Continuous drain current at T _{amb} =25°C	I _D	115	mA
Pulsed drain current	I _{DM}	800	mA
Gate-source voltage	V _{GS}	±40	V
Power dissipation at T _{amb} =25°C	P _{tot}	330	mW
Operating and storage temperature range	T _j , T _{stg}	-55 to +150	°C

Electrical characteristics (at T_{amb} = 25°C unless otherwise stated)

Parameter	Symbol	Min.	Max.	Unit	Conditions
Drain-source breakdown voltage	BV _{DSS}	60		V	I _D = 10μA, V _{GS} =0V
Gate-source threshold voltage	V _{GS(th)}	1	2.5	V	I _D = 250μA, V _{DS} =V _{GS}
Gate-body leakage	I _{GSS}		10	nA	V _{GS} =±20V, V _{DS} =0V
Zero gate voltage drain current	I _{DSS}		1	μΑ	V _{DS} = 48V, V _{GS} =0V
			500	μΑ	V _{DS} = 48V, V _{GS} =0V, T=125°C
On-state drain current ^(a)	I _{D(on)}	500		mA	V _{DS} = 25V, V _{GS} = 10V
Static drain-source on-state	V _{DS(on)}		3.75	V	V _{GS} = 10V, I _D = 500mA
voltage ^(a)			375	mV	V _{GS} = 5V, I _D = 50mA
Static drain-source on-state	R _{DS(on)}		7.5	Ω	V _{GS} = 10V, I _D = 500mA
resistance ^(a)			7.5	Ω	V _{GS} = 5V, I _D = 50mA
Forward transconductance ^{(a)(b)}	9 _{fs}	80		mS	V _{DS} = 25V, I _D = 500mA
Input capacitance ^(b)	C _{iss}		50	pF	
Common source output capacitance ^(b)	C _{oss}		25	pF	V _{DS} = 25V, V _{GS} =0V f=1MHz
Reverse transfer capacitance(b)	C _{rss}		5	pF	
Turn-on time ^{(b)(c)}	t _(on)		20	ns	V _{DD} ≈30V, I _D = 200mA,
Turn-off time ^{(b)(c)}	t _(off)		20	ns	R_g =25 Ω , R_L =150 Ω

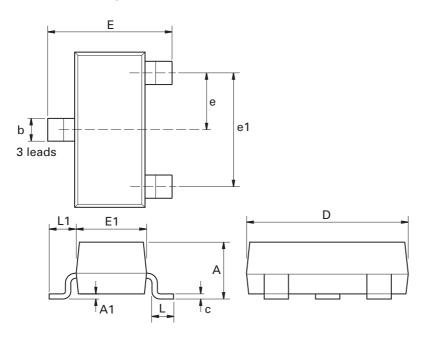
NOTES:

⁽a) Measured under pulsed conditions. Pulse width $\leq 300 \, \mu s$; duty cycle $\leq 2\%$.

⁽b) Sample test.

⁽c) Switching times measured with 50Ω source impedance and <5ns rise time on a pulse generator Spice parameter data is available upon request for this device.

SOT23 Package outline



Dim.	Millin	neters	Inc	hes	Dim.	Millimeters		Inches	
	Min.	Max.	Min.	Max.		Min.	Max.	Min.	Max.
Α	-	1.12	-	0.044	e1	1.90	NOM	0.075	NOM
A1	0.01	0.10	0.0004	0.004	Е	2.10	2.64	0.083	0.104
b	0.30	0.50	0.012	0.020	E1	1.20	1.40	0.047	0.055
С	0.085	0.20	0.003	0.008	L	0.25	0.60	0.0098	0.0236
D	2.80	3.04	0.110	0.120	L1	0.45	0.62	0.018	0.024
е	0.95	NOM	0.037	NOM	-	-	-	-	-

Note: Controlling dimensions are in millimeters. Approximate dimensions are provided in inches

Definitions

Product change

Zetex Semiconductors reserves the right to alter, without notice, specifications, design, price or conditions of supply of any product or service. Customers are solely responsible for obtaining the latest relevant information before placing orders.

Applications disclaimer

The circuits in this design/application note are offered as design ideas. It is the responsibility of the user to ensure that the circuit is fit for the user's application and meets with the user's requirements. No representation or warranty is given and no liability whatsoever is assumed by Zetex with respect to the accuracy or use of such information, or infringement of patents or other intellectual property rights arising from such use or otherwise. Zetex does not assume any legal responsibility or will not be held legally liable (whether in contract, tort (including negligence), breach of statutory duty, restriction or otherwise) for any damages, loss of profit, business, contract, opportunity or consequential loss in the use of these circuit applications, under any circumstances.

Life support

Zetex products are specifically not authorized for use as critical components in life support devices or systems without the express written approval of the Chief Executive Officer of Zetex Semiconductors plc. As used herein:

- A. Life support devices or systems are devices or systems which:
 - 1. are intended to implant into the body

0

- 2. support or sustain life and whose failure to perform when properly used in accordance with instructions for use provided in the labeling can be reasonably expected to result in significant injury to the user.
- B. A critical component is any component in a life support device or system whose failure to perform can be reasonably expected to cause the failure of the life support device or to affect its safety or effectiveness.

Reproduction

The product specifications contained in this publication are issued to provide outline information only which (unless agreed by the company in writing) may not be used, applied or reproduced for any purpose or form part of any order or contract or be regarded as a representation relating to the products or services concerned.

Terms and Conditions

All products are sold subjects to Zetex' terms and conditions of sale, and this disclaimer (save in the event of a conflict between the two when the terms of the contract shall prevail) according to region, supplied at the time of order acknowledgement.

For the latest information on technology, delivery terms and conditions and prices, please contact your nearest Zetex sales office.

Quality of product

Zetex is an ISO 9001 and TS16949 certified semiconductor manufacturer.

To ensure quality of service and products we strongly advise the purchase of parts directly from Zetex Semiconductors or one of our regionally authorized distributors. For a complete listing of authorized distributors please visit: www.zetex.com/salesnetwork

Zetex Semiconductors does not warrant or accept any liability whatsoever in respect of any parts purchased through unauthorized sales channels.

ESD (Electrostatic discharge)

Semiconductor devices are susceptible to damage by ESD. Suitable precautions should be taken when handling and transporting devices. The possible damage to devices depends on the circumstances of the handling and transporting, and the nature of the device. The extent of damage can vary from immediate functional or parametric malfunction to degradation of function or performance in use over time. Devices suspected of being affected should be replaced.

Green compliance

Zetex Semiconductors is committed to environmental excellence in all aspects of its operations which includes meeting or exceeding regulatory requirements with respect to the use of hazardous substances. Numerous successful programs have been implemented to reduce the use of hazardous substances and/or emissions.

All Zetex components are compliant with the RoHS directive, and through this it is supporting its customers in their compliance with WEEE and ELV directives.

Product status key:	
"Preview"	Future device intended for production at some point. Samples may be available
"Active"	Product status recommended for new designs
"Last time buy (LTB)"	Device will be discontinued and last time buy period and delivery is in effect
"Not recommended for new designs"	Device is still in production to support existing designs and production
"Obsolete"	Production has been discontinued
Datasheet status key:	
"Draft version"	This term denotes a very early datasheet version and contains highly provisional information, which may change in any manner without notice.
"Provisional version"	This term denotes a pre-release datasheet. It provides a clear indication of anticipated performance. However, changes to the test conditions and specifications may occur, at any time and without notice.
"Issue"	This term denotes an issued datasheet containing finalized specifications. However, changes to specifications may occur, at any time and without notice.

Zetex sales offices

Europe	Americas	Asia Pacific	Corporate Headquarters
Zetex GmbH Kustermann-park Balanstraße 59 D-81541 München Germany	Zetex Inc 700 Veterans Memorial Highway Hauppauge, NY 11788 USA	Zetex (Asia Ltd) 3701-04 Metroplaza Tower 1 Hing Fong Road, Kwai Fong Hong Kong	Zetex Semiconductors plc Zetex Technology Park, Chadderton Oldham, OL9 9LL United Kingdom
Telefon: (49) 89 45 49 49 0 Fax: (49) 89 45 49 49 49 europe.sales@zetex.com	Telephone: (1) 631 360 2222 Fax: (1) 631 360 8222 usa.sales@zetex.com	Telephone: (852) 26100 611 Fax: (852) 24250 494 asia.sales@zetex.com	Telephone: (44) 161 622 4444 Fax: (44) 161 622 4446 hq@zetex.com

© 2007 Published by Zetex Semiconductors plc