



# "Slim UltraMini" SiSonic<sup>™</sup> Microphone Specification With Enhanced RF Protection - *Halogen Free*





#### Knowles Acoustics 1151 Maplewood Drive Itasca, IL 60143



Knowles Acoustics, a division of Knowles Electronics, LLC.

Revision: A Release Level: ACTIVE Sheet 1 of 10



#### 1. DESCRIPTION AND APPLICATION

1.1 DESCRIPTION

"Slim UltraMini" Surface Mount Silicon Microphone with Enhanced RF Protection - *Halogen Free* 

#### **1.2 APPLICATION**

Consumer electronics devices

### 2. PART MARKING

Identification Number Convention

S	1	2	3
4	5	6	7

- S: Manufacturing Location
  - "S" Knowles Electronics Suzhou Suzhou, China

"No Alpha Character" - Knowles Electronics Itasca, IL USA

"E" - Engineering Samples

Digits 1-7: Job Identification Number

### **3. TEMPERATURE RANGE**

- 3.1 Operating Temperature Range: -40°C to +100°C
- 3.2 Storage Temperature Range: -40°C to +100°C



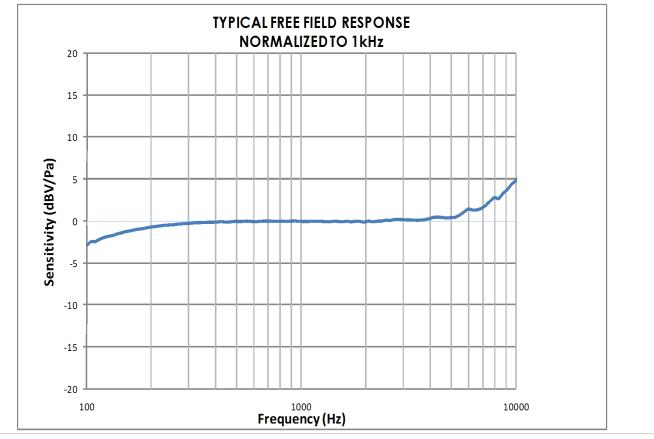


### 4. ACOUSTIC & ELECTRICAL SPECIFICATIONS

TEST CONDITIONS: +20°C, 60-70% R.H.

	Symbol	Condition	Limits		Unit	
	Symbol		Min.	Nom.	Max.	UTIII
Directivity		Omni-directional				
Sensitivity	S	@ 1kHz (0dB-1V/Pa)	-45	-42	-39	dB
Output Impedance	Ζουτ	@ 1kHz (0dB-1V/Pa)			400	Ω
Current Consumption	DDS	Across 1.5 to 3.6 volts			250	μA
Signal to Noise Ratio	S/N	@ 1kHz (0dB-1V/Pa)		59		dB
Supply Voltage	Vs		1.5		3.6	V
Sensitivity Loss Across		Change in sensitivity	No Change Across Voltage		dB	
Voltage		over 3.6V to 1.5V	Range		ЧЬ	
Total Harmonic	THD	At 100dB SPL, THD < 1%				
Distortion	IND	At 150dB SPL, THD ≤ 10%				

#### 5. FREQUENCY RESPONSE CURVE





Knowles Acoustics, a division of Knowles Electronics, LLC.

Revision: A Release Level: ACTIVE Sheet 3 of 10



$\begin{array}{c} 1.120 \\ \hline \\ \ \\ 1.000 \\ \hline \\ 1.150 \\ \hline \\ 0.550 \\ \hline \\ 0.550 \\ \hline \\ 1.000 \\ \hline \\ 0.560 \\ \hline \\ 2.660 \\ \hline \\ 2.660 \\ \hline \\ 0.700 \\ \hline \end{array}$
ITEM DIMENSION TOLERANCE UNITS PIN OUTPUT
LENGTH (L) 3.760 ±0.100 mm PIN # FUNCTI
WIDTH (W) 2.240 ±0.100 mm 1 POWER (
HEIGHT (H) 1.100 ±0.100 mm 2 GROU
ACOUSTIC      Ø0.500      ±0.100      mm      3      GROU        PORT (AP)      Ø0.500      ±0.100      mm      4      OUTP

Note:



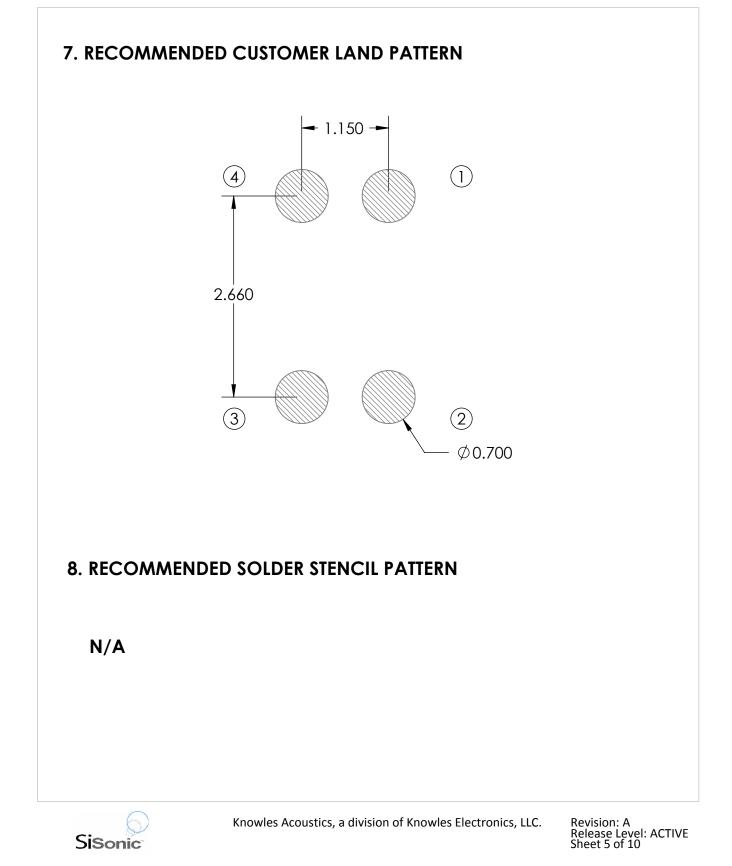
Dimensions are in milimeters unless otherwise specified.

Tolerance  $\pm 0.15$ mm unless otherwise specified.

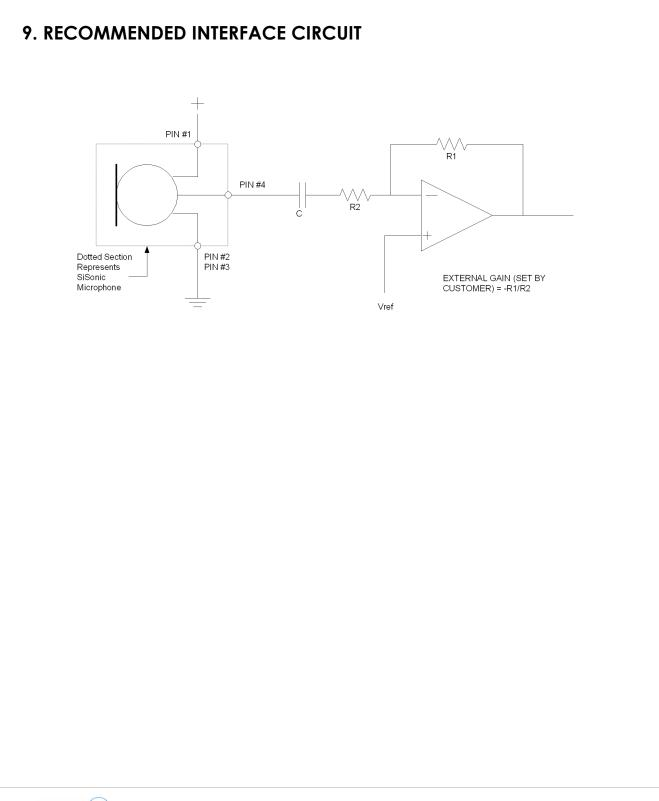


Knowles Acoustics, a division of Knowles Electronics, LLC.



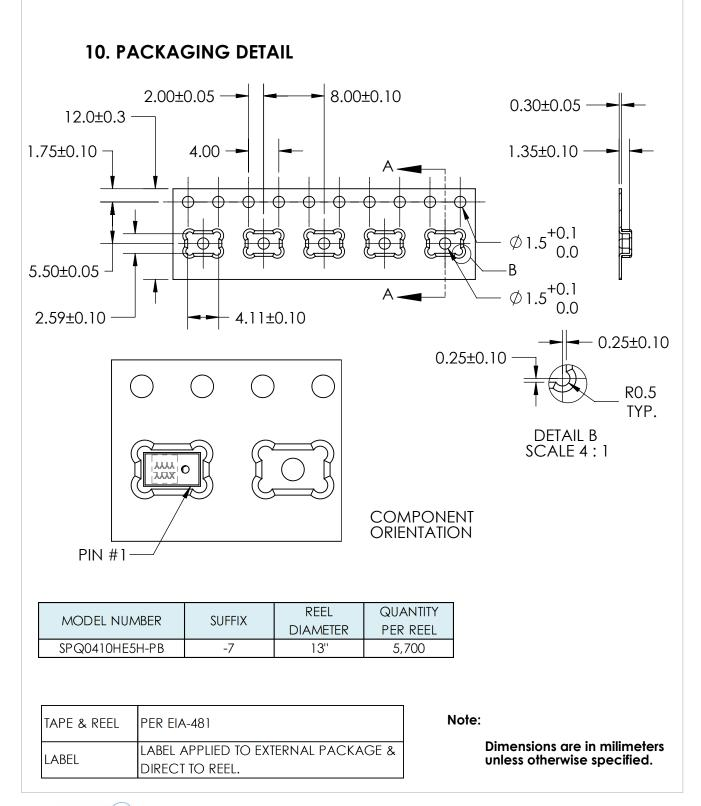












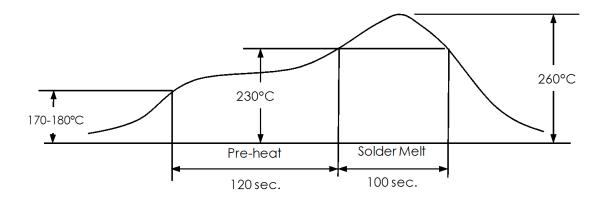


Knowles Acoustics, a division of Knowles Electronics, LLC.

Revision: A Release Level: ACTIVE Sheet 7 of 10



### **11. SOLDER FLOW PROFILE**



Stage	Temperature Profile	Time (maximim)
Pre-heat	170 ~ <mark>1</mark> 80℃	120 sec.
Solder Melt	Above 230°C	100 sec.
Peak	260°C maximum	n/a

Notes:	
1.	Do not pull a vacuum over port hole of the microphone. Pulling a
	vacum over the port hole can damage the device.
2.	Do not board wash after the reflow process. Board washing and
	cleaning agents can damage the device. Do not expose to
	ultrasonic processing or cleaning.
3.	Do not brush board after the reflow process. Brushing the board
	with/without solvents can damage the device.
4.	Do not insert any object in port hole of device at any time as this
	can damage the device.
5.	Number of reflow - Recommend no more than 3 cycles.

### **11. ADDITIONAL NOTES**

- (A) Shelf life: Twelve (12) months when devices are to be stored in factory supplied, unopened ESD moisture sensitive bag under maximum environmental conditions of 30°C, 70% R.H.
  (B) MS10 (2, 70% R.H.
- (B) MSL (moisture sensitivity level) Class 2a.



Knowles Acoustics, a division of Knowles Electronics, LLC.



### **13. RELIABILITY SPECIFICATIONS**

Note: After test conditions are performed, the sensitivity of the microphone shall not deviate more than 3dB from its initial value.

Test	Description
Thermal Shock	100 cycles of air-air thermal shock from -40°C to
	+125°C with 15 minute soaks. (ICE 68-2-4)
High Temperature	+105°C environment for 1,000 hours. (ICE 68-2-2 Test
Storage	Ba)
Low Temperature Storage	-40°C environment for 1,000 hours. (ICE 68-2-2 Test Aa)
High Temperature Bias	+105°C environment while under bias for 1,000 hours. (ICE 68-2-2 Test Ba)
Low Tomporature Pigs	-40°C environment while under bias for 1,000 hours.
Low Temperature Bias	(ICE 68-2-2 Test Aa)
Temperature / Humidity	+85°C/85% R.H. environment while under bias for 1,000
Bias	hours. (JESD22-A101A-B)
Vibration	4 cycles lasting 12 minutes from 20 TO 2,000 Hz in X, Y and Z direction with peak acceleration of 20g. (MIL
	883E, Method 2007.2, A)
Electrostatic Discharge	3 discharges at +/-8kV direct contact to lid when unit is grounded (IEC 61000-4-2) and 3 discharges at +/-2kV direct contact to I/O pins. (MIL 883E, Method 3015.7)
Reflow	5 reflow cycles with peak temperature of +260°C.
Mechanical Shock	3 pulses of 10,000g in the X, Y and Z direction. (IEC 68-2- 27, Test Ea)





#### **14. SPECIFICATION REVISIONS**

Revision	Detailed Specification Changes	Date
1	Preliminary Specification Release	
Α	Initial Release, C10109397, DMS	4-23-2009

The information contained in this literature is based on our experience to date and is believed to be reliable and it is subject to change without notice. It is intended as a guide for use by persons having technical skill at their own discretion and risk. We do not guarantee favorable results or assume any liability in connection with its use. Dimensions contained herein are for reference purposes only. For specific dimensional requirements consult factory. This publication is not to be taken as a license to operate under, or recommendation to infringe any existing patents. This supersedes and voids all previous literature.



Knowles Acoustics, a division of Knowles Electronics, LLC.

Revision: A Release Level: ACTIVE Sheet 10 of 10