

# 2.5W/CH Stereo Filter-less Class-D Audio Amplifier with Power Limit Function

#### **Features**

- Supply voltage range: 3.0 V to 5.0 V
- 2.5W power limit function
- 10mA static operation current
- <1uA shutdown current</li>
- 64-step DC volume control from mute to +24dB
- Overload and thermal protection
- Loudspeaker output power @ 1% THD+N
  - 1.4W/CH into 8Ω loudspeaker
  - 2.45W/CH into 4Ω loudspeaker

### **Applications**

- Monitor audio
- Portable multimedia devices
- Mobile phone

#### **Description**

The AD52655 is a stereo, filter-less class-D audio amplifier with 2.5W power limit. Operating with 5.0V loudspeaker driver supply, it can deliver 2.45W/CH output power into  $4\Omega$  loudspeaker within 1% THD+N.

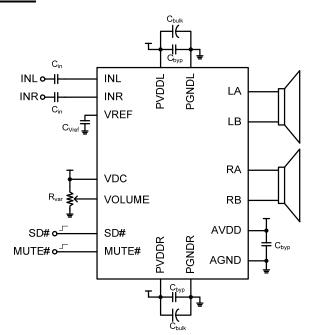
The AD52655 has not only a 64-step DC volume controller, but also a 2.5W power limiter, which implement with an automatic gain controller (AGC).

The AD52655 is packaged as SSOP-24L(150mil) is a stereo audio amplifier with high efficiency, which leads to longer battery life, less heat sink requirement, smaller board size and lower system cost, and suitable for the notebook computer, and portable multimedia devices.

#### **Ordering Information**

Product ID	Package	Packing	Comments
AD52655-ST24NAT	SSOP-24L	Tube 5.6K Units / Box	Green

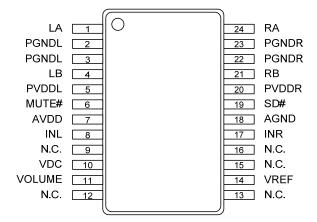
#### **Typical Application Circuit**



Publication Date: May 2011 Revision: 0.2 1/21



## **Pin Assignments**



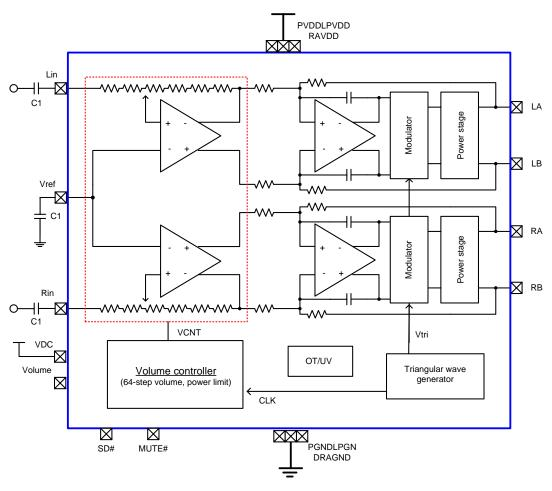
## **Pin Description**

N	IAME	TYP	DESCRIPTION	CHARACTERISTIC
1	LA	0	Speaker driver_Left (+)	
2	PGNDL	G	Power ground_Left	
3	PGNDL	G	Power ground_Left	
4	LB	0	Speaker driver_Left (-)	
5	PVDDL	Р	Power supply_Left	
6	MUTE#	1	Mute(low active)	Internal pull-up
7	AVDD	Р	Analog power supply	
8	INL	I	Single-ended audio input_Left	
9	N.C.	Х	No connection	
10	VDC	I	Full scale level for gain control	Internal pull-up
			section	
11	VOLUME	I	DC voltage for gain setting	Internal pull-up
12	N.C.	х	No connection	
13	N.C.	х	No connection	
14	VREF	I	AVDD/2 reference voltage_Right	
15	N.C.	х	No connection	
16	N.C.	х	No connection	
17	INR	I	Single-ended audio input_Right	
18	AGND	G	Analog power ground	
19	SD#	I	Shutdown(low active)	Internal pull-down
20	PVDDR	Р	Power supply_Right	
21	RB	0	Speaker driver_Right (-)	
22	PGNDR	G	Power ground_Right	
23	PGNDR	G	Power ground_Right	
24	RA	0	Speaker driver_Right (+)	

Publication Date: May 2011 Revision: 0.2 **2/21** 



#### **Functional Block Diagram**



## Available Package

Package Type	Device No.	θ <sub>ja</sub> (°C/W)	θ <sub>jc</sub> (°C/W)
SSOP-24	AD52655	90	17

Note 1:  $\theta_{ja}$  is measured on a room temperature ( $T_A$ =25 °C), natural convection environment test board, which is constructed with a thermally efficient, 2-layers PCB. The measurement is tested using the JEDEC51-3 thermal measurement standard.

Note 2:  $\theta_{jc}$  represents the heat resistance for the heat flow between the chip and the package's top surface.

## **Marking Information**

AD52655

Line 1 : LOGO

Line 2 : Product no.
Line 3 : Tracking Code

Line 4 : Date Code



Publication Date: May 2011 Revision: 0.2 **3/21**