

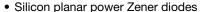
### Vishay Semiconductors

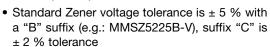
# **Small Signal Zener Diodes**



| PRIMARY CHARACTERISTICS      |                     |      |  |  |  |
|------------------------------|---------------------|------|--|--|--|
| PARAMETER                    | VALUE               | UNIT |  |  |  |
| V <sub>Z</sub> range nom.    | 3.3 to 75           | V    |  |  |  |
| Test current I <sub>ZT</sub> | 1.7 to 20           | mA   |  |  |  |
| V <sub>Z</sub> specification | Thermal equilibrium |      |  |  |  |
| Int. construction            | Single              |      |  |  |  |

#### **FEATURES**









- These diodes are also available in MiniMELF case with the designation TZM5225 to COMPLIANT TZM5267, DO-35 case with type designation 1N5225 to 1N5267 and SOT-23 case with the type designation MMBZ5225-V to MMBZ5267-V
- AEC-Q101 qualified
- Compliant to RoHS Directive 2002/95/EC and in accordance to WEEE 2002/96/EC

| ORDERING INFORMATION     |   |                                |                        |  |  |  |
|--------------------------|---|--------------------------------|------------------------|--|--|--|
| DEVICE NAME              | ORDERING CODE                           | TAPED UNITS PER REEL           | MINIMUM ORDER QUANTITY |  |  |  |
| MMSZ5225-V to MMSZ5267-V | MMSZ5225-V to<br>MMSZ5267-V-series-GS18 | 10 000 (8 mm tape on 13" reel) | 10 000/box             |  |  |  |
| MMSZ5225-V to MMSZ5267-V | MMSZ5225-V to<br>MMSZ5267-V-series-GS08 | 3000 (8 mm tape on 7" reel)    | 15 000/box             |  |  |  |

| PACKAGE             |         |                                      |                                   |                          |  |  |  |
|---------------------|---------|--------------------------------------|-----------------------------------|--------------------------|--|--|--|
| PACKAGE NAME WEIGHT |         | MOLDING COMPOUND FLAMMABILITY RATING | MOISTURE SENSITIVITY<br>LEVEL     | SOLDERING<br>CONDITIONS  |  |  |  |
| SOD-123             | 10.3 mg | UL 94 V-0                            | MSL level 1 (according J-STD-020) | 260 °C/10 s at terminals |  |  |  |

| ABSOLUTE MAXIMUM RATINGS (T <sub>amb</sub> = 25 °C, unless otherwise specified) |   |                       |               |      |  |  |
|---|---|-----------------------|---------------|------|--|--|
| PARAMETER   | TEST CONDITION  | SYMBOL                | VALUE         | UNIT |  |  |
| Power dissipation   | $T_L$ = 75 °C, on FR - 4 or FR - 5 board with minimum recommended solder pad layout | P <sub>tot</sub>      | mW            |      |  |  |
| Zener current   | See table "Characteristics"   |                       |               |      |  |  |
| Junction to ambient air   | On FR - 4 or FR - 5 board with minimum recommended solder pad layout                | R <sub>thJA</sub> 340 |               | K/W  |  |  |
| Junction temperature, maximum   |   | Tj                    | 150           | °C   |  |  |
| Storage temperature range   |   | T <sub>stg</sub>      | - 65 to + 175 | °C   |  |  |



www.vishay.com

### Vishay Semiconductors

| <b>ELECTRICAL CHARACTERISTICS</b> (T <sub>amb</sub> = 25 °C, unless otherwise specified) |                 |                                    |                  |                  |                               |                  |                                    |                                     |                            |
|--|-----------------|------------------------------------|------------------|------------------|-------------------------------|------------------|------------------------------------|-------------------------------------|----------------------------|
| MADWING  |                 | ZENER VOLTAGE<br>RANGE (1)         | TEST<br>CURRENT  |                  | REVERSE<br>LAEKAGE<br>CURRENT |                  | DYNAMIC<br>RESISTANCE (2)          |                                     | TEMPERATURE<br>COEFFICIENT |
| PART NUMBER  | MARKING<br>CODE | V <sub>Z</sub> at I <sub>ZT1</sub> | I <sub>ZT1</sub> | I <sub>ZT2</sub> | I <sub>R</sub> a              | t V <sub>R</sub> | Z <sub>Z</sub> at I <sub>ZT1</sub> | Z <sub>ZK</sub> at I <sub>ZT2</sub> | ανΖ                        |
|  |                 | V                                  | m                | Α                | μA                            | V                | !                                  | Ω                                   | %/°C                       |
|  |                 | NOM.                               |                  |                  | MAX.                          |                  | MAX.                               | MAX.                                | TYP.                       |
| MMSZ5225   | C5              | 3                                  | 20               | 0.25             | 50                            | 1                | 30                                 | 1600                                | - 0.075                    |
| MMSZ5226   | D1              | 3.3                                | 20               | 0.25             | 25                            | 1                | 28                                 | 1600                                | - 0.07                     |
| MMSZ5227   | D2              | 3.6                                | 20               | 0.25             | 15                            | 1                | 24                                 | 1700                                | - 0.065                    |
| MMSZ5228   | D3              | 3.9                                | 20               | 0.25             | 10                            | 1                | 23                                 | 1900                                | - 0.06                     |
| MMSZ5229   | D4              | 4.3                                | 20               | 0.25             | 5                             | 1                | 22                                 | 2000                                | - 0.055                    |
| MMSZ5230   | D5              | 4.7                                | 20               | 0.25             | 5                             | 2                | 19                                 | 1900                                | ± 0.030                    |
| MMSZ5231   | E1              | 5.1                                | 20               | 0.25             | 5                             | 2                | 17                                 | 1600                                | ± 0.030                    |
| MMSZ5232   | E2              | 5.6                                | 20               | 0.25             | 5                             | 3                | 11                                 | 1600                                | 0.038                      |
| MMSZ5233   | E3              | 6                                  | 20               | 0.25             | 5                             | 3.5              | 7                                  | 1600                                | 0.038                      |
| MMSZ5234   | E4              | 6.2                                | 20               | 0.25             | 5                             | 4                | 7                                  | 1000                                | 0.045                      |
| MMSZ5235   | E5              | 6.8                                | 20               | 0.25             | 3                             | 5                | 5                                  | 750                                 | 0.05                       |
| MMSZ5236   | F1              | 7.5                                | 20               | 0.25             | 3                             | 6                | 6                                  | 500                                 | 0.058                      |
| MMSZ5237   | F2              | 8.2                                | 20               | 0.25             | 3                             | 6.5              | 8                                  | 500                                 | 0.062                      |
| MMSZ5238   | F3              | 8.7                                | 20               | 0.25             | 3                             | 6.5              | 8                                  | 600                                 | 0.065                      |
| MMSZ5239   | F4              | 9.1                                | 20               | 0.25             | 3                             | 7                | 10                                 | 600                                 | 0.068                      |
| MMSZ5240   | F5              | 10                                 | 20               | 0.25             | 3                             | 8                | 17                                 | 600                                 | 0.075                      |
| MMSZ5241   | H1              | 11                                 | 20               | 0.25             | 2                             | 8.4              | 22                                 | 600                                 | 0.076                      |
| MMSZ5242   | H2              | 12                                 | 20               | 0.25             | 1                             | 9.1              | 30                                 | 600                                 | 0.077                      |
| MMSZ5243   | НЗ              | 13                                 | 9.5              | 0.25             | 0.5                           | 9.9              | 13                                 | 600                                 | 0.079                      |
| MMSZ5244   | H4              | 14                                 | 9                | 0.25             | 0.1                           | 10               | 15                                 | 600                                 | 0.082                      |
| MMSZ5245   | H5              | 15                                 | 8.5              | 0.25             | 0.1                           | 11               | 16                                 | 600                                 | 0.082                      |
| MMSZ5246   | J1              | 16                                 | 7.8              | 0.25             | 0.1                           | 12               | 17                                 | 600                                 | 0.083                      |
| MMSZ5247   | J2              | 17                                 | 7.4              | 0.25             | 0.1                           | 13               | 19                                 | 600                                 | 0.084                      |
| MMSZ5248   | J3              | 18                                 | 7                | 0.25             | 0.1                           | 14               | 21                                 | 600                                 | 0.085                      |
| MMSZ5249   | J4              | 19                                 | 6.6              | 0.25             | 0.1                           | 14               | 23                                 | 600                                 | 0.086                      |
| MMSZ5250   | J5              | 20                                 | 6.2              | 0.25             | 0.1                           | 15               | 25                                 | 600                                 | 0.086                      |
| MMSZ5251   | K1              | 22                                 | 5.6              | 0.25             | 0.1                           | 17               | 29                                 | 600                                 | 0.087                      |
| MMSZ5252   | K2              | 24                                 | 5.2              | 0.25             | 0.1                           | 18               | 33                                 | 600                                 | 0.087                      |
| MMSZ5253   | K3              | 25                                 | 5                | 0.25             | 0.1                           | 19               | 35                                 | 600                                 | 0.089                      |
| MMSZ5254   | K4              | 27                                 | 4.6              | 0.25             | 0.1                           | 21               | 41                                 | 600                                 | 0.09                       |
| MMSZ5255   | K5              | 28                                 | 4.5              | 0.25             | 0.1                           | 21               | 44                                 | 600                                 | 0.091                      |
| MMSZ5256   | M1              | 30                                 | 4.2              | 0.25             | 0.1                           | 23               | 49                                 | 600                                 | 0.091                      |
| MMSZ5257   | M2              | 33                                 | 3.8              | 0.25             | 0.1                           | 25               | 58                                 | 700                                 | 0.092                      |
| MMSZ5258   | M3              | 36                                 | 3.4              | 0.25             | 0.1                           | 27               | 70                                 | 700                                 | 0.093                      |
| MMSZ5259   | M4              | 39                                 | 3.2              | 0.25             | 0.1                           | 30               | 80                                 | 800                                 | 0.094                      |
| MMSZ5260   | M5              | 43                                 | 3                | 0.25             | 0.1                           | 33               | 93                                 | 900                                 | 0.095                      |
| MMSZ5261   | N1              | 47                                 | 2.7              | 0.25             | 0.1                           | 36               | 105                                | 1000                                | 0.095                      |
| MMSZ5262   | N2              | 51                                 | 2.5              | 0.25             | 0.1                           | 39               | 125                                | 1100                                | 0.096                      |
| MMSZ5263   | N3              | 56                                 | 2.2              | 0.25             | 0.1                           | 43               | 150                                | 1300                                | 0.096                      |
| MMSZ5264   | N4              | 60                                 | 2.1              | 0.25             | 0.1                           | 46               | 170                                | 1400                                | 0.097                      |
| MMSZ5265   | N5              | 62                                 | 2                | 0.25             | 0.1                           | 47               | 185                                | 1400                                | 0.097                      |
| MMSZ5266   | P1              | 68                                 | 1.8              | 0.25             | 0.1                           | 52               | 230                                | 1600                                | 0.097                      |
| MMSZ5267   | P2              | 75                                 | 1.7              | 0.25             | 0.1                           | 56               | 270                                | 1700                                | 0.098                      |

#### Notes

<sup>•</sup> Maximum  $V_F = 0.9 V$ , at  $I_F = 10 mA$ 

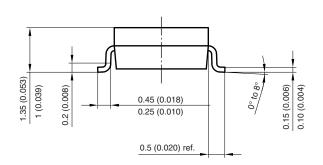
<sup>(1)</sup> Measured with device junction in thermal equilibrium

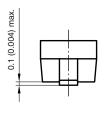
The Zener Impedance is derived from the 1 kHz AC voltage which results when an AC current having an RMS value equal to 10 % of the Zener current (I<sub>ZT1</sub> or I<sub>ZT2</sub>) is superimposed on I<sub>ZT1</sub> or I<sub>ZT2</sub>. Zener Impedance is measured at two points to insure a sharp knee on the breakdown curve and to eliminate unstable units



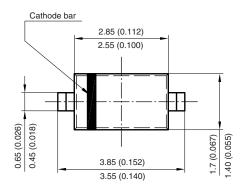
## Vishay Semiconductors

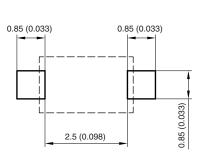
### PACKAGE DIMENSIONS in millimeters (inches): SOD-123





Mounting Pad Layout





Rev. 4 - Date: 24. Sep. 2009 Document no.: S8-V-3910.01-001 (4) 17432





Vishay

### **Disclaimer**

ALL PRODUCT, PRODUCT SPECIFICATIONS AND DATA ARE SUBJECT TO CHANGE WITHOUT NOTICE TO IMPROVE RELIABILITY, FUNCTION OR DESIGN OR OTHERWISE.

Vishay Intertechnology, Inc., its affiliates, agents, and employees, and all persons acting on its or their behalf (collectively, "Vishay"), disclaim any and all liability for any errors, inaccuracies or incompleteness contained in any datasheet or in any other disclosure relating to any product.

Vishay makes no warranty, representation or guarantee regarding the suitability of the products for any particular purpose or the continuing production of any product. To the maximum extent permitted by applicable law, Vishay disclaims (i) any and all liability arising out of the application or use of any product, (ii) any and all liability, including without limitation special, consequential or incidental damages, and (iii) any and all implied warranties, including warranties of fitness for particular purpose, non-infringement and merchantability.

Statements regarding the suitability of products for certain types of applications are based on Vishay's knowledge of typical requirements that are often placed on Vishay products in generic applications. Such statements are not binding statements about the suitability of products for a particular application. It is the customer's responsibility to validate that a particular product with the properties described in the product specification is suitable for use in a particular application. Parameters provided in datasheets and/or specifications may vary in different applications and performance may vary over time. All operating parameters, including typical parameters, must be validated for each customer application by the customer's technical experts. Product specifications do not expand or otherwise modify Vishay's terms and conditions of purchase, including but not limited to the warranty expressed therein.

Except as expressly indicated in writing, Vishay products are not designed for use in medical, life-saving, or life-sustaining applications or for any other application in which the failure of the Vishay product could result in personal injury or death. Customers using or selling Vishay products not expressly indicated for use in such applications do so at their own risk and agree to fully indemnify and hold Vishay and its distributors harmless from and against any and all claims, liabilities, expenses and damages arising or resulting in connection with such use or sale, including attorneys fees, even if such claim alleges that Vishay or its distributor was negligent regarding the design or manufacture of the part. Please contact authorized Vishay personnel to obtain written terms and conditions regarding products designed for such applications.

No license, express or implied, by estoppel or otherwise, to any intellectual property rights is granted by this document or by any conduct of Vishay. Product names and markings noted herein may be trademarks of their respective owners.

Document Number: 91000 www.vishay.com Revision: 11-Mar-11