www.Vishay Dale



Power Metal Strip® Resistors (Extended Range) Surface Mount

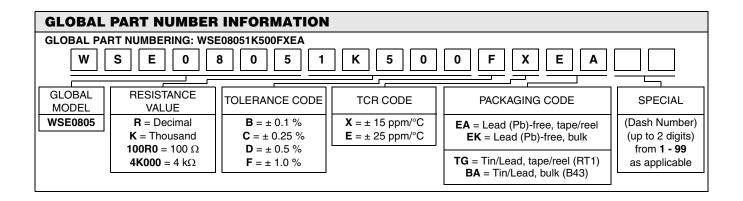


FEATURES

- 0805 size resistors with 0.25 W power rating
- Smaller footprint than a 1206 resistor (uses 40 % less board space)
- Superior overload and pulse handling capability
- SMD alternative for low power leaded wirewound resistors
- Low TCR 15 ppm/°C
- Low noise: < 40 dB
- Voltage Coefficient: < 0.00001 %/V (< 0.1 ppm/V)
- Very low inductance: < 0.08 μH

STANDARD ELECTRICAL SPECIFICATIONS						
MODEL	SIZE	POWER RATING P _{70 °C} W	LIMITING ELEMENT VOLTAGE V	TEMPERATURE COEFFICIENT ppm/K	RESISTANCE RANGE Ω	- E-SERIES
					± 0.1 %, ± 0.25 %, ± 0.5 %, ± 1 %	
WSE0805	0805	0.25	$(P \times R)^{1/2}$	15, 25	10 - 10K	96

TECHNICAL SPECIFICATIONS					
PARAMETER	UNIT	WSE0805			
Dielectric Withstanding Voltage	V _{AC}	200			
Insulation Resistance	Ω	> 10 ⁹			
Operating Temperature Range	°C	- 65 to + 150			
Weight/1000 pieces	g	5.5			

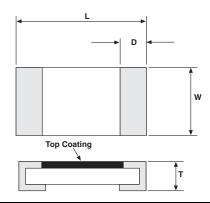




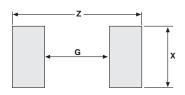
Power Metal Strip® Resistors (Extended Range) Surface Mount

Vishay Dale

DIMENSIONS



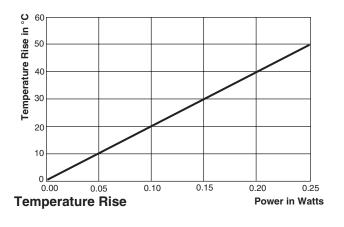
RECOMMENDED LAND PATTERN

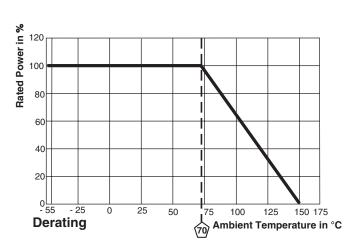


MODEL	DIMENSIONS in inches [millimeters]						
	D	L	W	Т	G ⁽¹⁾	X ⁽¹⁾	Z ⁽¹⁾
WSE0805	0.015 ± 0.005	0.080 ± 0.005	0.050 ± 0.005	0.025 max	0.028 ± 0.004	0.050 ± 0.004	0.122 ± 0.004
	$[0.38 \pm 0.13]$	$[2.30 \pm 0.13]$	$[1.27 \pm 0.13]$	[0.64 max]	$[0.70 \pm 0.10]$	$[1.27 \pm 0.10]$	$[3.103 \pm 0.10]$

Note

⁽¹⁾ Land pattern dimensions (G, X, Z) are per IPC-782A





PERFORMANCE					
TEST	CONDITIONS OF TEST	TEST LIMITS			
Thermal Shock	- 65 °C to + 150 °C, 100 cycles, 15 min at each extreme	± 0.10 % ΔR			
Short Time Overload	5 x rated power for 5 s	± 0.10 % ΔR			
Low Temperature Operation	- 65 °C, 0.25 W for 45 min	± 0.05 % ΔR			
High Temperature Exposure	100 h at + 150 °C	± 0.10 % ΔR			
Moisture Resistance	MIL-STD-202, Method 106, 0 % power, 7b not required	± 0.10 % ΔR			
Load Life	1000 h at 70 °C, 1.5 h "ON", 0.5 h "OFF"	± 0.05 % ΔR			
Resistance to Bonding Exposure	260 °C for 10 s	± 0.10 % ΔR			

PACKAGING					
MODEL	REEL				
WODEL	TAPE WIDTH	DIAMETER	PIECES/REEL	CODE	
WSE0805	8 mm/Punched Paper	178 mm/7"	5000	EA	

Note

• Embossed Carrier Tape per EIA-481-1A





Vishay

Disclaimer

All product specifications and data are subject to change without notice.

Vishay Intertechnology, Inc., its affiliates, agents, and employees, and all persons acting on its or their behalf (collectively, "Vishay"), disclaim any and all liability for any errors, inaccuracies or incompleteness contained herein or in any other disclosure relating to any product.

Vishay disclaims any and all liability arising out of the use or application of any product described herein or of any information provided herein to the maximum extent permitted by law. The product specifications do not expand or otherwise modify Vishay's terms and conditions of purchase, including but not limited to the warranty expressed therein, which apply to these products.

No license, express or implied, by estoppel or otherwise, to any intellectual property rights is granted by this document or by any conduct of Vishay.

The products shown herein are not designed for use in medical, life-saving, or life-sustaining applications unless otherwise expressly indicated. Customers using or selling Vishay products not expressly indicated for use in such applications do so entirely at their own risk and agree to fully indemnify Vishay for any damages arising or resulting from such use or sale. Please contact authorized Vishay personnel to obtain written terms and conditions regarding products designed for such applications.

Product names and markings noted herein may be trademarks of their respective owners.

Document Number: 91000 www.vishay.com www.DataSheet4U1com Revision: 18-Jul-08