# MASWSS0121



# SPDT High Isolation Terminated Switch 0.5 - 3.0 GHz

Rev. V3

#### **Features**

Positive Voltage Control (0 / +5 V)

High Isolation: 54 dB @ 0.9 GHz 52 dB @ 1.9 GHz

50-Ohm Internal Terminations

Low Insertion Loss: 0.6 dB @ 0.9 GHz
 0.7 dB @ 1.9 GHz

• Lead-Free Package: 4 mm 16-Lead PQFN

• 100% Matte Tin Plating over Copper

Halogen-Free "Green" Mold Compound

260°C Reflow Compatible

RoHS\* Compliant Version of SW-475

## **Description**

The M/A-COM MASWSS0121 GaAs monolithic switch provides high isolation in a low-cost, lead-free plastic surface mount package. The MASWSS0121 is ideal for applications across a broad range of frequencies including synthesizer switching, transmit / receive switching, switch matrices and filter banks in systems such as radio and cellular equipment, PCS, GPS, and fiber optic modules.

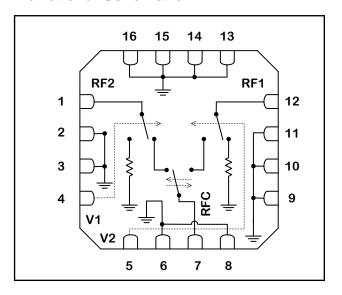
M/A-COM fabricates the MASWSS0121 using a 1.0-micron gate length MESFET process. The process features full chip passivation for performance and reliability.

## Ordering Information <sup>1</sup>

Part Number	Package
MASWSS0121	Bulk Packaging
MASWSS0121TR	1000 piece reel
MASWSS0121TR-3000	3000 piece reel
MASWSS0121SMB	Sample board

1. Reference Application Note M513 for reel size information.

### **Functional Schematic**



## **PIN Configuration**

Pin	Function	Description
1	RF2	RF port
2	GND	RF ground
3	GND	RF ground
4	V1	Control 1
5	V2	Control 2
6	GND	RF ground
7	RFC	RF port
8	GND	RF ground
9	GND	RF ground
10	GND	RF ground
11	GND	RF ground
12	RF1	RF port
13	GND	RF ground
14	GND	RF ground
15	GND	RF ground
16	GND	RF ground
17 (pad) <sup>2</sup>	GND	RF ground

The exposed pad centered on the package bottom must be connected to RF and DC ground.

<sup>\*</sup> Restrictions on Hazardous Substances, European Union Directive 2002/95/EC.

North America Tel: 800.366.2266 / Fax: 978.366.2266

<sup>•</sup> Europe Tel: 44.1908.574.200 / Fax: 44.1908.574.300

Asia/Pacific Tel: 81.44.844.8296 / Fax: 81.44.844.8298
 Visit www.macomtech.com for additional data sheets and product information.



# SPDT High Isolation Terminated Switch 0.5 - 3.0 GHz

Rev. V3

# Electrical Specifications: $T_A = 25$ °C, $Z_0 = 50$ Ohms, $V_C = 0$ , 5.0 V <sup>3</sup>

Parameter	Test Conditions	Units	Min.	Тур.	Max.
	0.5- 1 GHz	dB	_	0.6	0.7
Insertion Loss	1.0 - 2.0 GHz	dB	_	0.7	0.8
	2.0 - 3.0 GHz	dB	_	0.75	0.9
	0.5 - 1 GHz	dB	51	54	_
Isolation	1.0 - 2.0 GHz	dB	48	52	_
	2.0 - 3.0 GHz	dB	45	50	_
	0.5 - 1 GHz	dB	_	20	_
Return Loss	1.0 - 2.0 GHz	dB	_	20	_
	2.0 - 3.0 GHz	dB	_	20	_
Input IP <sub>2</sub>	2-Tone 900 MHz, 5 MHz spacing	dBm	_	83	_
Input IP <sub>3</sub>	2-Tone 900 MHz, 5 MHz spacing	dBm	_	46	_
P1dB	1 GHz, 5 V	dBm	_	27	_
FIUB	1 GHz, 3 V	dBm	_	18	_
P0.1dB	1 GHz, 5 V	dBm	_	24	_
PO.TOB	1 GHz, 3 V	dBm	_	11	_
T <sub>RISE</sub> , T <sub>FALL</sub>	10% to 90% RF & 90% to 10% RF	nS	_	24	_
$T_{ON}, T_{OFF}$	50% of $V_{\text{C}}$ to 10 % / 90% RF	nS	_	15	_
Transients	$V_C$ = 5.0 V square wave, in-band	mV	_	12	_
Control Current	Vc   = 4.5 V, 0 dBm	μA	_	2	13

<sup>3.</sup> External DC blocking capacitors are required on all RF ports (47 pF capacitors are recommended).

## **Absolute Maximum Ratings** 4,5

Parameter	Absolute Maximum
Input Power (0.5 - 3.0 GHz) 3 V Control 5 V Control	+30 dBm +33 dBm
Operating Voltage	+8.5 volts
Operating Temperature	-40°C to +85°C
Storage Temperature	-65°C to +150°C

<sup>4.</sup> Exceeding any one or combination of these limits may cause permanent damage to this device.

## **Handling Procedures**

Please observe the following precautions to avoid damage:

## Static Sensitivity

Gallium Arsenide Integrated Circuits are sensitive to electrostatic discharge (ESD) and can be damaged by static electricity. Proper ESD control techniques should be used when handling these devices.

### **Truth Table**

V1	V2	RFC - RF1	RFC - RF2
0	1	ON	OFF
1	0	OFF	ON

Logic Level	Voltage Level
0	0 V ± 0.2 V
1	3.0 V to 8.0 V

M/A-COM does not recommend sustained operation near these survivability limits.

<sup>•</sup> Europe Tel: 44.1908.574.200 / Fax: 44.1908.574.300

Asia/Pacific Tel: 81.44.844.8296 / Fax: 81.44.844.8298
 Visit www.macomtech.com for additional data sheets and product information.

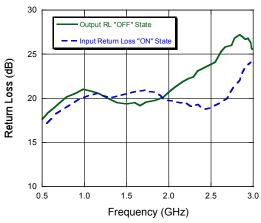


# SPDT High Isolation Terminated Switch 0.5 - 3.0 GHz

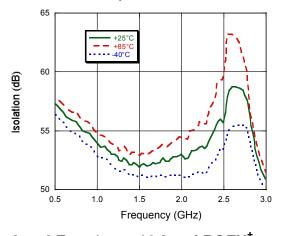
Rev. V3

## **Typical Performance Curves**

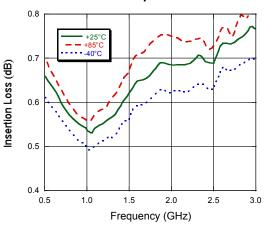
#### **Return Loss**



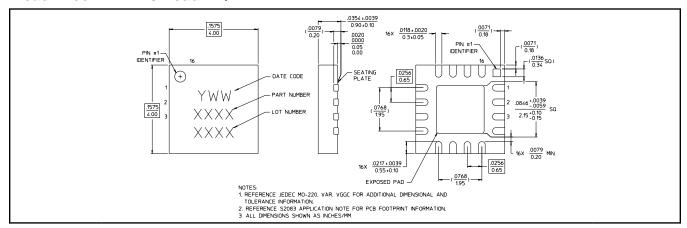
#### Isolation Over Temperature



#### Insertion Loss Over Temperature



### Lead-Free 4 mm 16-Lead PQFN<sup>†</sup>



† Reference Application Note M538 for lead-free solder reflow recommendations.

- ADVANCED: Data Sheets contain information regarding a product M/A-COM Technology Solutions is considering for development. Performance is based on target specifications, simulated results, and/or prototype measurements. Commitment to develop is not guaranteed.

  PRELIMINARY: Data Sheets contain information regarding a product M/A-COM Technology Solutions has under development. Performance is based on engineering tests. Specifications are typical. Mechanical outline has been fixed. Engineering samples and/or test data may be available. Commitment to produce in volume is not guaranteed.
- North America Tel: 800.366.2266 / Fax: 978.366.2266
- Europe Tel: 44.1908.574.200 / Fax: 44.1908.574.300
- Asia/Pacific Tel: 81.44.844.8296 / Fax: 81.44.844.8298
   Visit www.macomtech.com for additional data sheets and product information.

M/A-COM Technology Solutions Inc. and its affiliates reserve the right to make changes to the product(s) or information contained herein without notice.