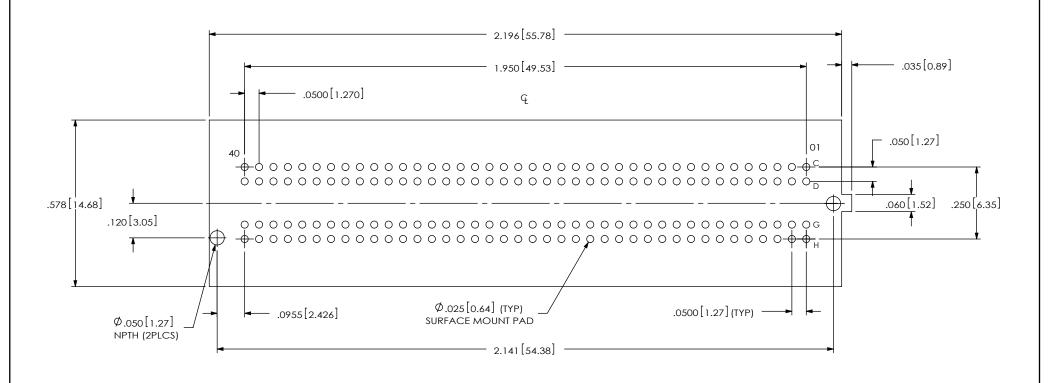



REVISION N

RECOMMENDED PCB LAYOUT FOR ASP-134604-01



ALL DIMENSIONS ARE SYMMETRIC ABOUT THE CENTERLINE.

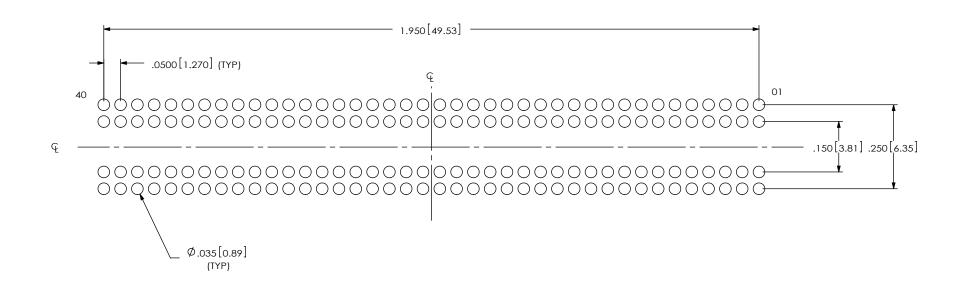


ASP-134604-01

RECOMMENDED STENCIL LAYOUT FOR ASP-134604-01

REVISION N

NOTES: STENCIL TO BE .0060 [.152] THICK.



ALL DIMENSIONS ARE SYMMETRIC ABOUT THE CENTERLINE.

PROPRIETARY NOTE

THIS DOCUMENT CONTAINS INFORMATION CONFIDENTIAL AND PROPRIETARY TO SAMTEC, INC. AND SHALL NOT BE REPRODUCED OR TRANSFERRED TO OTHER DOCUMENTS OR DISCLOSED TO OTHERS OR USED FOR ANY PURPOSE OTHER THAN THAT WHICH IT WAS OBTAINED WITHOUT THE EXPRESSED WRITTEN



520 PARK EAST BLVD, NEW ALBANY, IN 47150 PHONE: 812-944-6733 FAX: 812-948-5047 e-Mail_info@SAMTEC.com code 55322

SHEET SCALE: 1:2

.050 PITCH TERMINAL ARRAY ASSEMBLY

DWG. NO.

ASP-134604-01

BY: G. PURVIS 11/07/2007 | SHEET 3 OF 4

