EVERLIGHT EVERLIGHT ELECTRONICS CO., LTD.

Technical Data Sheet

1206 Package Chip LED with Inner Lens(1.1mm Height)

Features

- Package in 8mm tape on 7" diameter reel.
- Compatible with automatic placement equipment.
- Compatible with infrared and vapor phase reflow solder process.
- Mono-color type.
- Pb-free.
- The product itself will remain within RoHS compliant version.

Descriptions

- The 25-21 SMD LED is much smaller than lead frame type components, thus enable smaller board size, higher packing density, reduced storage space and finally smaller equipment to be obtained.
- Besides, lightweight makes them ideal for miniature applications. etc.

Applications

- Backlighting in dashboard and switch.
- Telecommunication: indicator and backlighting in telephone and fax.
- Flat backlight for LCD, switch and symbol.
- General use.

Device Selection Guide

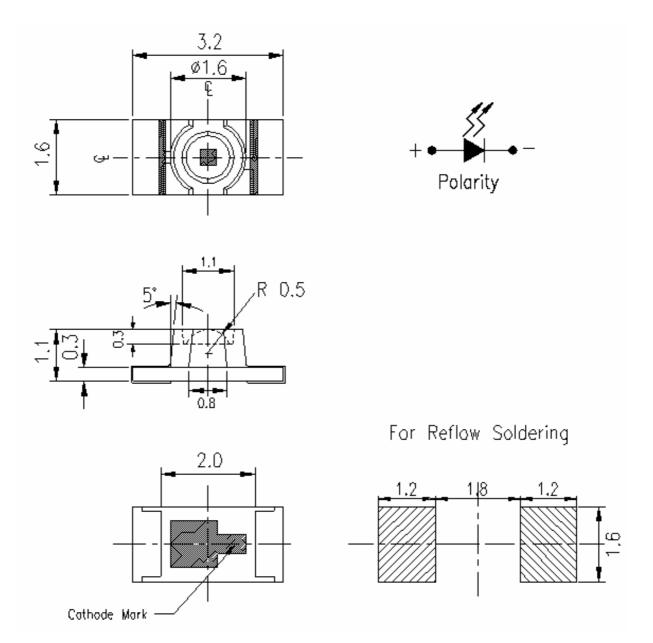
	Chip		Resin Color	
Part No.	Material	Emitted Color		
25-21BHC-APR2T	InGaN	Blue	Water Clear	





25-21BHC-APR2T

Package Outline Dimensions



Note: The tolerances unless mentioned is ± 0.1 mm, Unit = mm

http://www.everlight.com Prepared date: 1-Jul-2011



25-21BHC-APR2T

Absolute Maximum Ratings (Ta=25°C)

Parameter	Symbol	Rating	Unit	
Reverse Voltage	V _R	5	V	
Forward Current	$\mathrm{I_{F}}$	25	mA	
Peak Forward Current (Duty 1/10 @1KHz)	$I_{\rm FP}$	100	mA	
Power Dissipation	P _d	95	mW	
Electrostatic Discharge(HBM)	ESD	150	V	
Operating Temperature	T _{opr}	-40 ~ +85	°C	
Storage Temperature	T _{stg}	-40 ~ +90	°C	
Soldering Temperature	T _{sol}	Reflow Soldering : 260 °C for 10 sec. Hand Soldering : 350 °C for 3 sec.		

Electro-Optical Characteristics (Ta=25°C)

Parameter	Symbol	Min.	Тур.	Max.	Unit	Condition
Luminous Intensity	I_v	45.0		180	mcd	
Viewing Angle	2 heta 1/2		60		deg	
Peak Wavelength	λp		468		nm	
Dominant Wavelength	λd	464.5		476.5	nm	I _F =20mA
Spectrum Radiation Bandwidth	$ riangle \lambda$		25		nm	
Forward Voltage	$V_{\rm F}$	2.7	3.3	3.7	V	
Reverse Current	I _R			50	μA	V _R =5V

Notes:

1.Tolerance of Luminous Intensity ±11%2.Tolerance of Dominant Wavelength ±1nm

http://www.everlight.com Prepared date: 1-Jul-2011



25-21BHC-APR2T

Bin Range Of Dom. Wavelength

Group	Bin	Min	Max	Unit	Condition
А	A9	464.5	467.5		I _F =20mA
	A10	467.5	470.5	nm	
	A11	470.5	473.5		
	A12	473.5	476.5		

Bin Range Of Luminous Intensity

Bin	Min	Max	Unit	Condition
Р	45.0	72.0		
Q	72.0	112	mcd	I _F =20mA
R	112	180		

Notes:

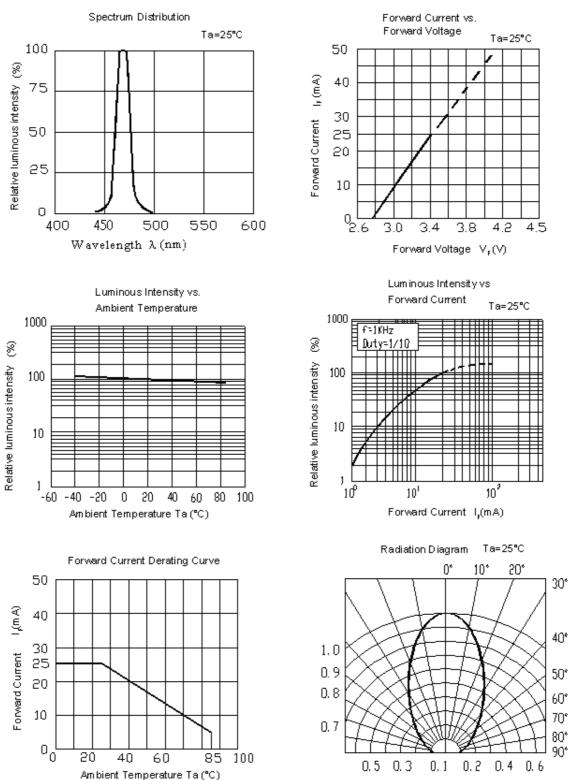
1.Tolerance of Luminous Intensity ±11%

2.Tolerance of Dominant Wavelength ±1nm

25-21BHC-APR2T

Typical Electro-Optical Characteristics Curves

ÆRLIGHT



Everlight Electronics Co., Ltd. Device No: http://www.everlight.com Prepared date: 1-Jul-2011 Rev 2Page: 5 of 11Prepared by:Sam Feng



25-21BHC-APR2T

Label explanation

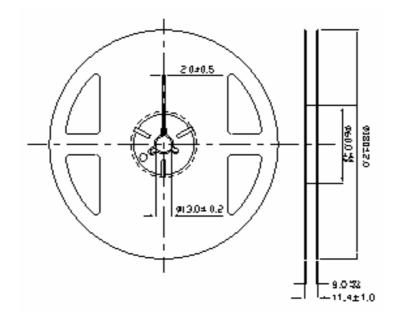
CAT: Luminous Intensity Rank

HUE: Dom. Wavelength Rank

REF: Forward Voltage Rank



Reel Dimensions

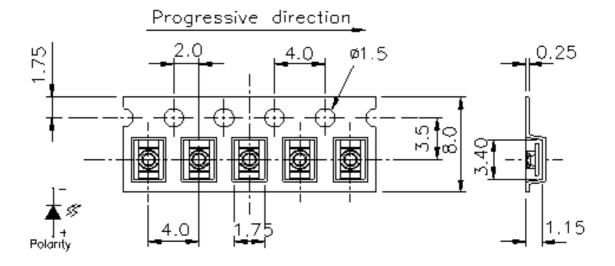


Note: Tolerances Unless Dimension ± 0.1 mm, Unit = mm

http://www.everlight.com Prepared date: 1-Jul-2011

25-21BHC-APR2T

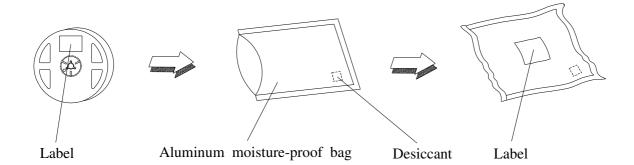
Carrier Tape Dimensions: Loaded quantity 2000 PCS per reel



Note: The tolerances unless mentioned is ± 0.1 mm, Unit = mm

Moisture Resistant Packaging

EVERLIGHT



Reliability Test Items And Conditions

Everlight Electronics Co., Ltd. Device No: http://www.everlight.com Prepared date: 1-Jul-2011 Rev 2Page: 7 of 11Prepared by:Sam Feng



25-21BHC-APR2T

The reliability of products shall be satisfied with items listed below. Confidence level : 90%

LTPD: 10%

EVERLIGHT

FOREVER

No.	Items	Test Condition	Test Hours/Cycles	Sample Size	Ac/Re
1	Reflow Soldering	Temp. : 260°C±5°C 5sec.	6 Min.	22 PCS.	0/1
2	Temperature Cycle	H : +100°C 15min ∫ 5 min L : -40°C 15min	300 Cycles	22 PCS.	0/1
3	Thermal Shock	H: +100°C 5min $\int 10 \sec$ L: -10°C 5min	300 Cycles	22 PCS.	0/1
4	High Temperature Storage	Temp. : 100°C	1000 Hrs.	22 PCS.	0/1
5	Low Temperature Storage	Temp. : -40°℃	1000 Hrs.	22 PCS.	0/1
6	DC Operating Life	IF = 20 mA	1000 Hrs.	22 PCS.	0/1
7	High Temperature / High Humidity	85℃/85% RH	1000 Hrs.	22 PCS.	0/1

25-21BHC-APR2T

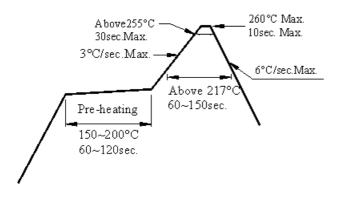
Precautions For Use

ERLIGHT

1. Over-current-proof

Customer must apply resistors for protection, otherwise slight voltage shift will cause big current change (Burn out will happen).

- 2. Storage
 - 2.1 Do not open moisture proof bag before the products are ready to use.
 - 2.2 Before opening the package: The LEDs should be kept at 30° C or less and 90%RH or less.
 - 2.3 After opening the package: The LED's floor life is 1 year under 30℃ or less and 60% RH or less. If unused LEDs remain, it should be stored in moisture proof packages.
- 2.4 If the moisture absorbent material (silica gel) has faded away or the LEDs have exceeded the storage time, baking treatment should be performed using the following conditions.Baking treatment : 60±5°C for 24 hours.
- 3. Soldering Condition
- 3.1 Pb-free solder temperature profile



- 3.2 Reflow soldering should not be done more than two times.
- 3.3 When soldering, do not put stress on the LEDs during heating.
- 3.4 After soldering, do not warp the circuit board.



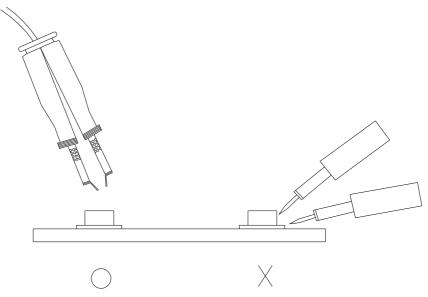
25-21BHC-APR2T

4. Soldering Iron

Each terminal is to go to the tip of soldering iron temperature less than 350° C for 3 seconds within once in less than the soldering iron capacity 25W. Leave two seconds and more intervals, and do soldering of each terminal. Be careful because the damage of the product is often started at the time of the hand solder.

5.Repairing

Repair should not be done after the LEDs have been soldered. When repairing is unavoidable, a double-head soldering iron should be used (as below figure). It should be confirmed beforehand whether the characteristics of the LEDs will or will not be damaged by repairing.



EVERLIGHT ELECTRONICS CO., LTD. Office: No 25, Lane 76, Sec 3, Chung Yang Rd, Tucheng, Taipei 236, Taiwan, R.O.C *Tel:* 886-2-2267-2000, 2267-9936 *Fax:* 886-2267-6244, 2267-6189, 2267-6306 *http://www.everlight.com*

Everlight Electronics Co., Ltd.

Device No:

http://www.everlight.com

Prepared date: 1-Jul-2011

Rev 2 Page: 10 of 11

Prepared by:Sam Feng



25-21BHC-APR2T