<u>muRata</u>

# **Crystal Resonator**


## XRCGB\_F\_N Series [For Consumer Equipment]

#### Features

Small package (2.0x1.6mm) Compatible with RoHS directive (phase 3)

#### Applications

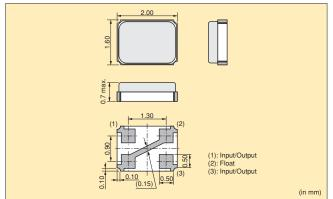
PC / Visual Equipment / Small Portable Equipment



#### Standard Specifications

Part Number	Nominal Frequency (MHz)	Frequency Tolerance (at 25±3°C)	Equivalent Series Resistance (ohm)	Temperature Stability (Based on +25°C)	Drive Level (µW)	Load Capacitance (pF)
XRCGB24M000F3N00R0	24.0000	±30ppm max.	150 max.	±30ppm max. (-20 to +85°C)	300 max.	6
XRCGB24M000FAN00R0	24.0000	±25ppm max.	150 max.	±25ppm max. (-10 to +70°C)	300 max.	6
XRCGB25M000F3N00R0	25.0000	±30ppm max.	150 max.	±30ppm max. (-20 to +85°C)	300 max.	6
XRCGB25M000FAN00R0	25.0000	±25ppm max.	150 max.	±25ppm max. (-10 to +70°C)	300 max.	6
XRCGB26M000F3N00R0	26.0000	±30ppm max.	150 max.	±30ppm max. (-20 to +85°C)	300 max.	6
XRCGB26M000FAN00R0	26.0000	±25ppm max.	150 max.	$\pm 25$ ppm max. (-10 to $+70^{\circ}$ C)	300 max.	6
XRCGB27M000F3N00R0	27.0000	±30ppm max.	150 max.	±30ppm max. (-20 to +85°C)	300 max.	6
XRCGB27M000FAN00R0	27.0000	±25ppm max.	150 max.	±25ppm max. (-10 to +70°C)	300 max.	6
XRCGB30M000F3N00R0	30.0000	±30ppm max.	100 max.	±30ppm max. (-20 to +85°C)	300 max.	6
XRCGB30M000FAN00R0	30.0000	±25ppm max.	100 max.	±25ppm max. (-10 to +70°C)	300 max.	6

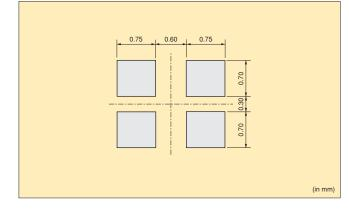
#### Dimensions



#### Part Numbering

XRCGB	30M000	F3N00	R0				
0	2	8	4				
DSeries N	lame						
2Nominal	Frequency						
Frequ	ency is exp	ressed by	six-dig	it alpha	numerio	<b>)</b> .	
(exam	ple: 30.000	0MHz →	30M00	<b>)0</b> )			
3 Individua	al Specificat	ion					
	standard pro		dividual	Specifi	cation is	s " <b>F⊡N</b>	00".
	the alphani			•			

#### Recommendable Land Pattern





# **Crystal Resonator**




## XRCGB\_F\_M Series [For Consumer Equipment]

#### Features

Small package (2.0x1.6mm) Compatible with RoHS directive (phase 3)

#### Applications

PC / Visual Equipment / Small Portable Equipment

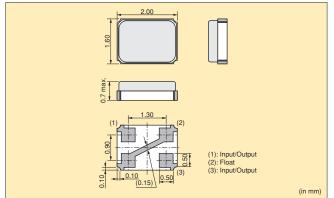


#### Standard Specifications

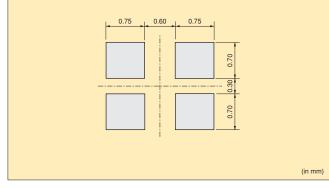
Part Number	Nominal Frequency (MHz)	Frequency Tolerance (at 25±3°C)	Equivalent Series Resistance (ohm)	Temperature Stability (Based on +25°C)	Drive Level (µW)	Load Capacitance (pF)
XRCGB24M000F3M00R0	24.0000	±30ppm max.	150 max.	$\pm$ 40ppm max. (-30 to +85°C)	300 max.	6
XRCGB25M000F3M00R0	25.0000	±30ppm max.	150 max.	$\pm$ 40ppm max. (-30 to +85°C)	300 max.	6
XRCGB26M000F3M00R0	26.0000	±30ppm max.	150 max.	±40ppm max. (-30 to +85°C)	300 max.	6
XRCGB27M000F3M00R0	27.0000	±30ppm max.	150 max.	$\pm$ 40ppm max. (-30 to +85°C)	300 max.	6
XRCGB27M120F3M00R0	27.1200	±30ppm max.	150 max.	$\pm$ 40ppm max. (-30 to +85°C)	300 max.	6
XRCGB30M000F3M00R0	30.0000	±30ppm max.	100 max.	$\pm$ 40ppm max. (-30 to +85°C)	300 max.	6
XRCGB33M868F4M00R0	33.8688	±45ppm max.	100 max.	$\pm$ 40ppm max. (-30 to +85°C)	300 max.	6
XRCGB40M000F4M00R0	40.0000	±45ppm max.	100 max.	$\pm$ 40ppm max. (-30 to +85°C)	300 max.	6
XRCGB48M000F4M00R0	48.0000	±45ppm max.	100 max.	$\pm$ 40ppm max. (-30 to +85°C)	300 max.	6

Operating Temperature Range: -30 to +85°C

#### Dimensions



## Recommendable Land Pattern



#### Part Numbering

XRCGB	30M000	F3M00	R0						
0	2	3	4						
Series N	lame								
2Nominal	Frequency								
Frequ	ency is exp	ressed by	six-di	git alp	hanu	meric			
(exam	ple: 30.000	0MHz →	30M0	00)					
3Individua	al Specificat	ion							
With s	standard pro	ducts, Ind	dividua	I Spe	cificat	tion is	"F□N	/100".	
	the alphan	umeric ch	aracte	rs indi	icatin	g Fre	quenc	y Tolera	ince
∟ are									



# **Crystal Resonator**




### XRCGB\_F\_L Series [For Consumer Equipment]

#### Features

Available for S-ATA and USB2.0 (High Speed) / USB3.0 (Super Speed) Small package (2.0x1.6mm) Compatible with RoHS directive (phase 3)

### Applications

HDD / SSD /Optical Drive (Available for S-ATA interface) DSC / Camcorder / USB Flash Drive / Printer / Mobile Phone etc. (USB2.0 / 3.0)

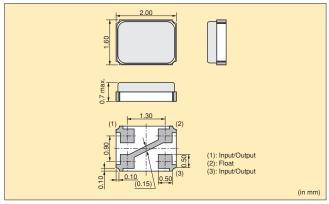


#### Standard Specifications

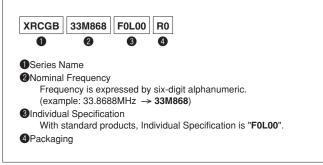
Part Number	Nominal Frequency (MHz)	Frequency Tolerance (at 25±3°C)	Equivalent Series Resistance (ohm)	Temperature Stability (Based on +25°C)	Drive Level (µW)	Load Capacitance (pF)
XRCGB24M000F0L00R0	24.0000	±100ppm max.	150 max.	$\pm$ 50ppm max. (-30 to +85°C)	300 max.	6
XRCGB25M000F0L00R0	25.0000	±100ppm max.	150 max.	$\pm$ 50ppm max. (-30 to +85°C)	300 max.	6
XRCGB26M000F0L00R0	26.0000	±100ppm max.	150 max.	$\pm$ 50ppm max. (-30 to +85°C)	300 max.	6
XRCGB27M000F0L00R0	27.0000	±100ppm max.	150 max.	$\pm$ 50ppm max. (-30 to +85°C)	300 max.	6
XRCGB30M000F0L00R0	30.0000	±100ppm max.	100 max.	$\pm$ 50ppm max. (-30 to +85°C)	300 max.	6
XRCGB33M868F0L00R0	33.8688	±100ppm max.	100 max.	$\pm$ 50ppm max. (-30 to +85°C)	300 max.	6
XRCGB40M000F0L00R0	40.0000	±100ppm max.	100 max.	±50ppm max. (-30 to +85°C)	300 max.	6
XRCGB48M000F0L00R0	48.0000	±100ppm max.	100 max.	$\pm$ 50ppm max. (-30 to +85°C)	300 max.	6

Operating Temperature Range: -30 to +85°C

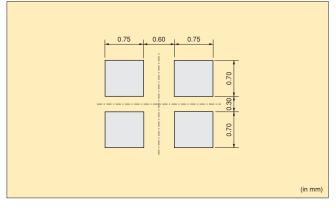
#### Dimensions



#### Part Numbering



#### Recommendable Land Pattern





### EU RoHS Compliant

- · All the products in this catalog comply with EU RoHS.
- · EU RoHS is "the European Directive 2011/65/EU on the Restriction of the Use of Certain Hazardous Substances in Electrical and Electronic Equipment."
- · For more details, please refer to our website 'Murata's Approach for EU RoHS' (http://www.murata.com/info/rohs.html).

#### **∆Note:**

#### 1. Export Control

<For customers outside Japan>

No Murata products should be used or sold, through any channels, for use in the design, development, production, utilization, maintenance or operation of, or otherwise contribution to (1) any weapons (Weapons of Mass Destruction [nuclear, chemical or biological weapons or missiles] or conventional weapons) or (2) goods or systems specially designed or intended for military end-use or utilization by military end-users. <For customers in Japan>

For products which are controlled items subject to the "Foreign Exchange and Foreign Trade Law" of Japan, the export license specified by the law is required for export. 2. Please contact our sales representatives or product engineers before using the products in this catalog for the applications listed below, which require especially high reliability

for the prevention of defects which might directly damage a third party's life, body or property, or when one of our products is intended for use in applications other than those specified in this catalog. (2) Aerospace equipment

- (1) Aircraft equipment
- ③ Undersea equipment
- (5) Medical equipment
- (7) Traffic signal equipment
- (4) Power plant equipment
- (9) Data-processing equipment
- 6 Transportation equipment (vehicles, trains, ships, etc.)
- (8) Disaster prevention / crime prevention equipment
  - 1 Application of similar complexity and/or reliability requirements to the applications listed above

3. Product specifications in this catalog are as of July 2012. They are subject to change or our products in it may be discontinued without advance notice. Please check with our sales representatives or product engineers before ordering. If there are any questions, please contact our sales representatives or product engineers.

- 4. Please read rating and (CAUTION (for storage, operating, rating, soldering, mounting and handling) in this catalog to prevent smoking and/or burning, etc.
- 5. This catalog has only typical specifications. Therefore, please approve our product specifications or transact the approval sheet for product specifications before ordering.
- 6. Please note that unless otherwise specified, we shall assume no responsibility whatsoever for any conflict or dispute that may occur in connection with the effect of our and/or a third party's intellectual property rights and other related rights in consideration of your use of our products and/or information described or contained in our catalogs. In this connection, no representation shall be made to the effect that any third parties are authorized to use the rights mentioned above under licenses without our consent.
- 7. No ozone depleting substances (ODS) under the Montreal Protocol are used in our manufacturing process.

### muRata Murata Manufacturing Co., Ltd.

http://www.murata.com/

Head Office 1-10-1, Higashi Kotari, Nagaokakyo-shi, Kyoto 617-8555, Japan Phone: 81-75-951-9111

International Division 3-29-12, Shibuya, Shibuya-ku, Tokyo 150-0002, Japan Phone: 81-3-5469-6123 Fax: 81-3-5469-6155 E-mail: intl@murata.co.jp