

Micro Commercial Components

Micro Commercial Components 20736 Marilla Street Chatsworth CA 91311

Phone: (818) 701-4933 Fax: (818) 701-4939

2KBP005M THRU 2KBP10M

Features

- UL Recognized File # E165989
- Marking : type number
- Case Material: Molded Plastic. UL Flammability Classification Rating 94V-0 and MSL Rating 1
- Glass Passivated Die Construction
- Ideal for Printed Circuit Boards

Maximum Ratings

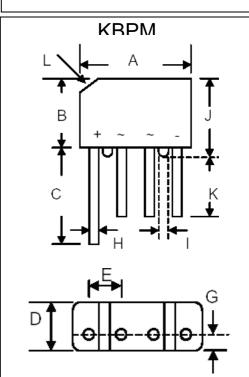
- Lead Free Finish/RoHS Compliant (NOTE 1)("P" Suffix designates RoHS Compliant. See ordering information)
- Operating Temperature: -55°C to +165°C
- Storage Temperature: -55°C to +165°C

MCC Part Number	Maximum Recurrent Peak Reverse Voltage	Maximum RMS Voltage	Maximum DC Blocking Voltage
2KBP005M	50V	35V	50V
2KBP01M	100V	70V	100V
2KBP02M	200V	140V	200V
2KBP04M	400V	280V	400V
2KBP06M	600V	420V	600V
2KBP08M	800V	560V	800V
2KBP10M	1000V	700V	1000V

Electrical Characteristics @ 25°C Unless Otherwise Specified

Average Forward Current	I _{F(AV)}	2.0A	$T_a = 40^{\circ}C$
Peak Forward Surge Current	I _{FSM}	60A	8.3ms, half sine
Maximum Forward Voltage Drop Per Element	V_{F}	1.1V	I _F = 1.5A per element; T _J = 25∘C
Maximum DC Reverse Current At Rated DC Blocking Voltage	I _R	5.0 _μ A 0.5mA	T _J = 25°C T _J = 125°C
Typical Junction Capacitance per element	Cj	25PF	Measured at 1MHZ, VR=4V(DC)
Typical Thermal Resistance	Rthja	30 °C/W	

2.0 Amp Glass Passivated Bridge Rectifier 50 to 1000 Volts



DIMENSIONS						
	INCHES		MM			
DIM	MIN	MAX	MIN	MAX		
Α	.559	.60	14.22	15.24		
В	.42	.46	10.67	11.68		
С	.60		15.2			
D	.179	.20	4.57	5.08		
Е	.142	.161	3.60	4.10		
G	.085	.105	2.16	2.67		
Н	.03	.034	0.76	0.86		
	.06		1.52			
J	.46	.50	11.68	12.70		
K	.50		12.7			
L	3.2*45 ⁰ Typ.		3.2*45	⁰ Typ.		

- Note: 1. High Temperature Solder Exemption Applied, see EU Directive Annex Notes 7
 - 2. Leads maintained at ambient temp. at a distance of 9.5mm from the case
 - 3. Mounted on PC board with 12mm² copper pad

2KBP005M~2KBP10M



Micro Commercial Components

RECTIFIED CURRENT 2.0 60 Hz AVERAGE FORWARD OUTPUT CURRENT, RESISTIVE OR INDUCTIVE LOAD 1.5 P.C.B MOUNTED WITH 0.47 x 0.47 (12 x 12mm) COPPER PADS CAPACITIVE LOAD

0.5

20

lpk/lav=5.0 lpk/lav=10

ipk/I_{AV}=20

(PER LEG)

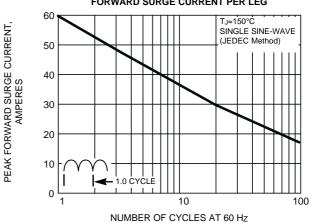
40

60

80

FIG. 1 - DERATING CURVE OUTPUT

FIG. 2 - MAXIMUM NON-REPETITIVE PEAK FORWARD SURGE CURRENT PER LEG





100 AMBIENT TEMPERATURE, °C

120

140

160 170

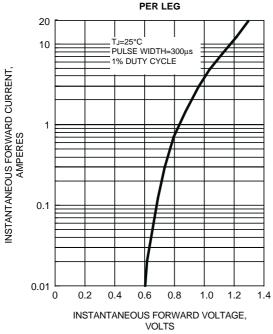


FIG. 4 - TYPICAL REVERSE LEAKAGE **CHARACTERISTICS PER LEG**

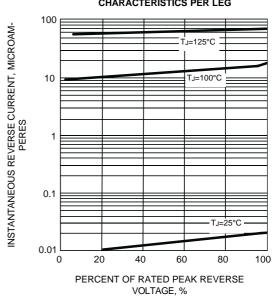
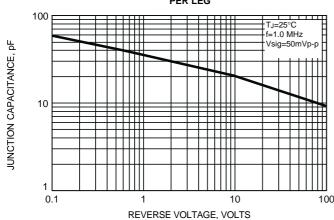


FIG. 5 - TYPICAL JUNCTION CAPACITANCE **PER LEG**





Ordering Information

Device	Packing
(Part Number)-BP	Bulk;600pcs/Box

IMPORTANT NOTICE

Micro Commercial Components Corp. reserves the right to make changes without further notice to any product herein to make corrections, modifications, enhancements, improvements, or other changes.
Micro Commercial Components Corp. does not assume any liability arising out of the application or use of any product described herein; neither does it convey any license under its patent rights, nor the rights of others. The user of products in such applications shall assume all risks of such use and will agree to hold Micro Commercial Components Corp. and all the companies whose products are represented on our website, harmless against all damages.

APPLICATIONS DISCLAIMER

Products offer by *Micro Commercial Components Corp* . are not intended for use in Medical,

Aerospace or Military Applications.