Vishay General Semiconductor

General Purpose Plastic Rectifier



PRIMARY CHARACTERISTICS							
I _{F(AV)} 3.0 A							
V _{RRM}	50 V to 1000 V						
I _{FSM}	200 A						
I _R	5.0 μA						
V _F	1.2 V						
T _J max.	150 °C						

FEATURES

- Low forward voltage drop
- Low leakage current, I_{R} less than 0.1 μA
- High forward surge capability
- Solder dip 275 °C max. 10 s, per JESD 22-B106



COMPLIANT

Compliant to RoHS directive 2002/95/EC and in accordance to WEEE 2002/96/EC

TYPICAL APPLICATIONS

For use in general purpose rectification of power supplies, inverters, converters and freewheeling diodes application.

Note

• These devices are not AEC-Q101 qualified.

MECHANICAL DATA

Case: DO-201AD, molded epoxy body Molding compound meets UL 94 V-0 flammability rating Base P/N-E3 - RoHS compliant, commercial grade

Terminals: Matte tin plated leads, solderable per J-STD-002 and JESD 22-B102

E3 suffix meets JESD 201 class 1A whisker test

Polarity: Color band denotes cathode end

MAXIMUM RATINGS ($T_A = 25 \ ^{\circ}C$ unless otherwise noted)									
PARAMETER	SYMBOL	P300A	P300B	P300D	P300G	P300J	P300K	P300M	UNIT
Maximum repetitive peak reverse voltage	V _{RRM}	50	100	200	400	600	800	1000	V
Maximum RMS voltage	V _{RMS}	35	70	140	280	420	560	700	V
Maximum DC blocking voltage	V _{DC}	50	100	200	400	600	800	1000	V
Maximum average forward rectified current 0.375" (9.5 mm) lead length at $T_A = 55$ °C	I _{F(AV)}	3.0						A	
Peak forward surge current 8.3 ms single half sine-wave superimposed on rated load	I _{FSM}	200					A		
Operating junction and storage temperature range	T _J , T _{STG}	- 50 to + 150					°C		

ELECTRICAL CHARACTERISTICS ($T_A = 25 \text{ °C}$ unless otherwise noted)															
PARAMETER	TEST CONDITIONS		SYMBOL	P300A	P300B	P300D	P300G	P300J	P300K	P300M	UNIT				
Maximum instantaneous forward voltage	3.0 A		V _F	V _F 1.2				1.2			1.2				V
Maximum DC reverse current at rated DC		5.0							μA						
blocking voltage		T _A = 100 °C	I _R	25							μΑ				
Typical reverse recovery time	I _F = 0.5 A I _{rr} = 0.25	A, I _R = 1.0 A, A	t _{rr}	2.0							μs				
Typical junction capacitance	4.0 V, 1 N	MHz	CJ	30					pF						

For technical questions within your region, please contact one of the following: <u>DiodesAmericas@vishay.com</u>, <u>DiodesAsia@vishay.com</u>, <u>DiodesEurope@vishay.com</u>

Vishay General Semiconductor



THERMAL CHARACTERISTICS ($T_A = 25$ °C unless otherwise noted)									
PARAMETER	SYMBOL	L P300A P300B P300D P300G P300J P300K P300M					P300M	UNIT	
Typical thermal resistance	R _{0JA} ⁽¹⁾	20							°C/W
Typical mermai resistance	R _{0JL} ⁽¹⁾	5.0							C/W

Note

(1) Thermal resistance from junction to ambient and from junction to lead at 0.375" (9.5 mm) lead length, P.C.B. mounted with 0.8" x 0.8" (20 mm x 20 mm) copper heatsinks

ORDERING INFORMATION (Example)									
PREFERRED P/N	UNIT WEIGHT (g)	PREFERRED PACKAGE CODE	BASE QUANTITY	DELIVERY MODE					
P300J-E3/54	1.1	54	1400	13" diameter paper tape and reel					
P300J-E3/73	1.1	73	1000	Ammo pack packaging					

RATINGS AND CHARACTERISTICS CURVES

(T_A = 25 °C unless otherwise noted)

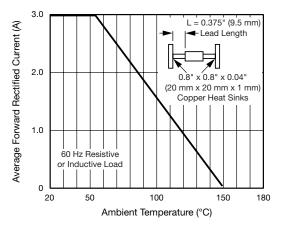
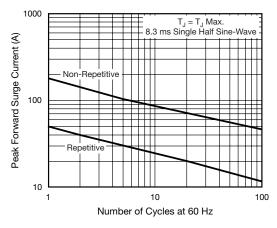


Fig. 1 - Forward Current Derating Curve





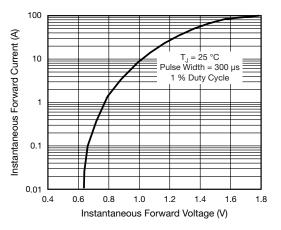


Fig. 3 - Typical Instantaneous Forward Characteristics

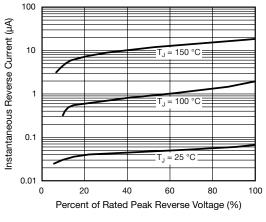
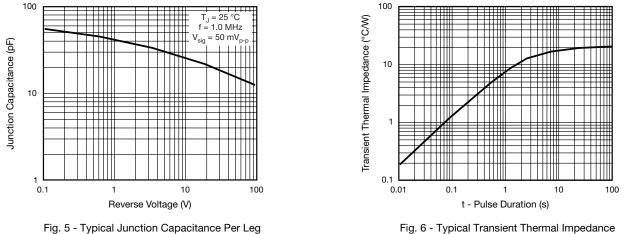


Fig. 4 - Typical Reverse Characteristics



P300A thru P300M

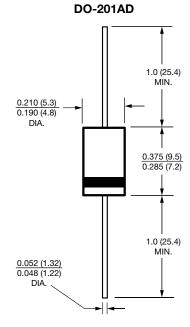
Vishay General Semiconductor













Vishay

Disclaimer

ALL PRODUCT, PRODUCT SPECIFICATIONS AND DATA ARE SUBJECT TO CHANGE WITHOUT NOTICE TO IMPROVE RELIABILITY, FUNCTION OR DESIGN OR OTHERWISE.

Vishay Intertechnology, Inc., its affiliates, agents, and employees, and all persons acting on its or their behalf (collectively, "Vishay"), disclaim any and all liability for any errors, inaccuracies or incompleteness contained in any datasheet or in any other disclosure relating to any product.

Vishay makes no warranty, representation or guarantee regarding the suitability of the products for any particular purpose or the continuing production of any product. To the maximum extent permitted by applicable law, Vishay disclaims (i) any and all liability arising out of the application or use of any product, (ii) any and all liability, including without limitation special, consequential or incidental damages, and (iii) any and all implied warranties, including warranties of fitness for particular purpose, non-infringement and merchantability.

Statements regarding the suitability of products for certain types of applications are based on Vishay's knowledge of typical requirements that are often placed on Vishay products in generic applications. Such statements are not binding statements about the suitability of products for a particular application. It is the customer's responsibility to validate that a particular product with the properties described in the product specification is suitable for use in a particular application. Parameters provided in datasheets and/or specifications may vary in different applications and performance may vary over time. All operating parameters, including typical parameters, must be validated for each customer application by the customer's technical experts. Product specifications do not expand or otherwise modify Vishay's terms and conditions of purchase, including but not limited to the warranty expressed therein.

Except as expressly indicated in writing, Vishay products are not designed for use in medical, life-saving, or life-sustaining applications or for any other application in which the failure of the Vishay product could result in personal injury or death. Customers using or selling Vishay products not expressly indicated for use in such applications do so at their own risk and agree to fully indemnify and hold Vishay and its distributors harmless from and against any and all claims, liabilities, expenses and damages arising or resulting in connection with such use or sale, including attorneys fees, even if such claim alleges that Vishay or its distributor was negligent regarding the design or manufacture of the part. Please contact authorized Vishay personnel to obtain written terms and conditions regarding products designed for such applications.

No license, express or implied, by estoppel or otherwise, to any intellectual property rights is granted by this document or by any conduct of Vishay. Product names and markings noted herein may be trademarks of their respective owners.