

Continental Device India Limited

An IS/ISO 9002 and IECQ Certified Manufacturer



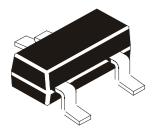


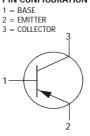
CPBT720

PNP SILICON PLANAR SWITCHING TRANSISTOR

PIN CONFIGURATION (PNP)

SOT-23





MARKING: C20

ABSOLUTE MAXIMUM RATINGS

DESCRIPTION	SYMBOL	VALUE	UNIT
Collector -Base Voltage	VCBO	35	V
Collector -Emitter Voltage	VCEO	40	V
Emitter Base Voltage	VEBO	5.0	V
Peak Pulse Current **	ICM	4.0	Α
Continuous Collector Current	IC	1.50	Α
Base Current	IB	500	mA
Power Dissipation @ Tamb=25 deg C *	Ptot	350	mW
Operating And Storage Junction	Tj, Tstg	-55 to +150	deg C
Temperature Range	-		_

^{*}Maximum Power Dissipation is Calculated Assuming That The Device is Mounted on A Ceramic Substrate Measuring 15x15x0.6mm

** Measured Under Pulsed Conditions. Pulse Width =300us, Duty Cycle=2%

ELECTRICAL CHARACTERISTICS (Ta=25 deg C Unless Otherwise Specified)									
DESCRIPTION	SYMBOL	TEST CONDITION	MIN	TYP	MAX	UNIT			
Collector -Base Voltage	VCBO	IC=100uA, IE=0	40	-		V			
Collector -Emitter Voltage	VCEO*	IC=10mA, IB=0	35	-		V			
Emitter Base Voltage	VEBO	IE=100uA, IC=0	5.0	-		V			
Collector Cut off Current	ICBO	VCB=35V, IE=0	-	-	100	nA			
	ICES	VCE=35V, VEB=0	-	-	100	nA			
Emitter Cut off Current	IEBO	VEB=4V, IC=0	-	-	100	nA			
Collector Emitter Saturation Voltage	VCE(Sat)*	IC=0.1A, IB=10mA	-	-	50	mV			
		IC=1A, IB=50mA	-	-	350	mV			
		IC=1.5A, IB=100mA	-	-	500	mV			
Base Emitter Saturation Voltage	VBE(Sat)*	IC=1.5A, IB=75mA	-		1.5	V			
Base Emitter (on) Voltage	VBE(on)*	IC=1.5A,VCE=2V	-	-	1.0	V			
DC Current Gain	hFE*	IC=10mA,VCE=2V	300	-	-				
		IC=0.1A,VCE=2V	300	-	-				
		IC=1A,VCE=2V	180	-	-				
		IC=1.5A,VCE=2V	60	-	-				
		IC=3A,VCE=2V	12	-	-				

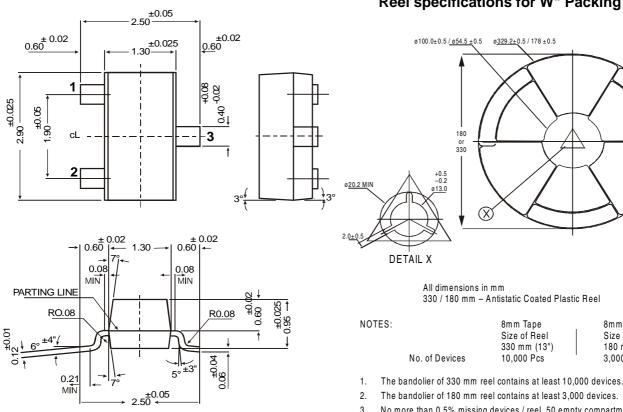
ELECTRICAL CHARACTERISTICS	CPBT720					
DESCRIPTION	SYMBOL	TEST CONDITION	MIN	TYP	MAX	UNIT
Dynamic Characteristics						
Transition Frequency	ft	VCE=10V,IC=50mA, f=100MHz	150	-	-	MHz
Output Capacitance	Cobo	VCB=10V, f=1MHz	-	-	25	pF

SOT-23 Formed SMD Package

SOT-23 Package Reel Information Reel specifications for W" Packing (13" reel)

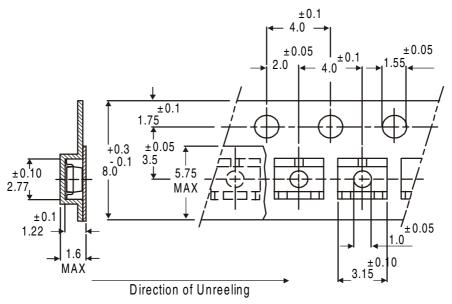
7.9 – 10.9

9.2±0.5



- 8mm Tape Size of Reel 180 mm (7") 3,000 Pcs
- No more than 0.5% missing devices / reel. 50 empty compartments for 330 mm reel. 15 empty compartments for 180 mm reel.
- Three consecutive empty places might be found provided this gap is followed by 6 consecutive devices.
- The carrier tape (leader) starts with at least 75 empty positions (equivalent to 330 mm). In order to fix the carrier tape a self adhesive tape of 20 to 50 mm is applied. At the end of the bandolier at least 40 empty positions (equivalent to 160 mm) are there.

Tape Specification for SOT-23 Surface Mount Device



All dimensions in mm

Packing Detail

1 doking Dokun								
PACKAGE	STANDA	RD PACK	INNER CARTON BOX		OUTER CARTON BOX			
	Details	Net Weight/Qty	Size	Qty	Size	Qty	Gr Wt	
SOT-23 T&R	3K/reel	136 gm/3K pcs	3" x 7.5" x 7.5" 9" x 9" x 9"	12.0K 51.0K	17" x 15" x 13.5" 19" x 19" x 19"	192.0K 408.0K	12 kgs 28 kgs	
	10K/reel	415 gm/10K pcs	13" x 13" x 0.5"	10.0K	17" x 15" x 13.5"	300.0K	16 kgs	

Notes

Disclaimer

The product information and the selection guides facilitate selection of the CDIL's Discrete Semiconductor Device(s) best suited for application in your product(s) as per your requirement. It is recommended that you completely review our Data Sheet(s) so as to confirm that the Device(s) meet functionality parameters for your application. The information furnished on the CDIL Web Site/CD is believed to be accurate and reliable. CDIL however, does not assume responsibility for inaccuracies or incomplete information. Furthermore, CDIL does not assume liability whatsoever, arising out of the application or use of any CDIL product; neither does it convey any license under its patent rights nor rights of others. These products are not designed for use in life saving/support appliances or systems. CDIL customers selling these products (either as individual Discrete Semiconductor Devices or incorporated in their end products), in any life saving/support appliances or systems or applications do so at their own risk and CDIL will not be responsible for any damages resulting from such sale(s).

CDIL strives for continuous improvement and reserves the right to change the specifications of its products without prior notice.



CDIL is a registered Trademark of

Continental Device India Limited

C-120 Naraina Industrial Area, New Delhi 110 028, India.
Telephone + 91-11-579 6150 Fax + 91-11-579 9569, 579 5290
e-mail sales@cdil.com www.cdil.com