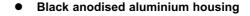


PROFESSIONAL LED INDICATORS Ø 8.1mm Mounting

FEATURES



- Sealed to IP67
- Smoked lens for good on/off contrast ratio
- Internally potted for use in high vibration applications
- Internal reverse protection diode fitted as standard in all voltage models.
- Wide viewing angle



SPECIFICATION

Ordering Information & Typical Technical Characteristics (Ta = 25°C)

Mean Time Between Failure = 100,000 Hours. Luminous intensity figures refer to the unmodified discrete LED.

PART NUMBER	COLOUR		LENS	VOLTAGE DC (Vdc) Vopr	CURRENT DC (mA) lopr	LUMINOUS INTENSITY Iv@20mA (mcd)	WAVE LENGTH λp (nm)	OPERATING TEMP Topr	STORAGE TEMP Tstg	RoHS
HIGH INTENSITY										2002/95/EC
676-501-21	Red	0	Smoked	12	20	11000	643	-40 ~ +95^	-40 ~ +100	Yes
676-521-21	Yellow		Smoked	12	20	16000	591	-40 ~ +95^	-40 ~ +100	Yes
676-532-21	Green		Smoked	12	20	23000	527	-40 ~ +95^	-40 ~ +100	Yes
676-930-21	Blue	0	Smoked	12	20	7000	470	-40 ~ +95^	-40 ~ +100	Yes
676-997-21	Cool White		Smoked	12	20	14000	see below	-40 ~ +95^	-40 ~ +100	Yes
676-501-23	Red)	Smoked	24-28	20	11000	643	-40 ~ +95^	-40 ~ +100	Yes
676-521-23	Yellow		Smoked	24-28	20	16000	591	-40 ~ +95^	-40 ~ +100	Yes
676-532-23	Green		Smoked	24-28	20	23000	527	-40 ~ +95^	-40 ~ +100	Yes
676-930-23	Blue	0	Smoked	24-28	20	7000	470	-40 ~ +95^	-40 ~ +100	Yes
676-997-23	Cool White		Smoked	24-28	20	14000	see below	-40 ~ +95^	-40 ~ +100	Yes
UNITS				Vdc	mA	mcd	nm	°C	°C	

Other voltages AC/DC available. Please contact our Technical Sales.

^{^ =} Products must be derated according to the derating information. Each derating graph refers to specific LEDs.

997F-C	*Typical emission colour cool white								
х	0.245	0.361	0.356	0.264	1				
У	0.229	0.385	0.351	0.220	1				

Intensities (Iv) and colour shades of white (x,y) co-ordinates (x,y) may vary between LEDs within a batch.

How to Order:

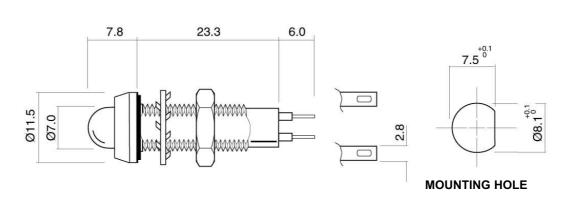
website: www.marl.co.uk • email: sales@marl.co.uk •

• Telephone +44 (0)1229 582430 • Fax: +44 (0)1229 585155

The information contained in this datasheet does not constitute part of any order or contract and should not be regarded as a representation relating to either products or service. Marl International reserve the right to alter without notice the specification or any conditions of supply for products or service.



676 Series



Dimensions in mm (Typical) Not to scale Anode termination indicated by red sleeve Mounting hole to be clean and burr free.

	MATERIALS	PUSH-ON CONNECTORS				
Body	Black anodised aluminium					
Nut	Bright Nickel Plated Brass	14.5				
Panel Seal	Viton					
Termination Tags	Silver Flash Coated Brass	2.8				
Lens	Polycarbonate					
Encapsulation	PC5430 resin	925-000-00 is brass tin plated. For use with 676 series lamps.	Dimensions in mm (Typical) Not to scale			
Lock Washer	Spring Steel	Tor use with oro series lamps.				

TECHNICAL CHARACTERISTICS							
SERIES	MAXIMUM POWER DISSIPATION	MAXIMUM REVERSE VOLTAGE	PANEL CUTOUT	NUT MOUNTING TORQUE	MINIMUM MOUNTING CENTRES	MIN/MAX. PANEL THICKNESS	
676	700	3* / 1000•	8.1	0.6	x,y = 14.5	1.5-13.0	
UNITS	mW	Vdc	mm	Nm	mm	mm	
* = Current Version • = Voltage Version							

OPTIONAL FLYING LEAD TERMINATIONS							
ORDER CODE SUFFIX	SUPPLY VOLTAGE	WIRE COLOUR	WIRE LENGTH	NO/DIAMETER OF CONDUCTORS	DIAMETER OVER INSULATION	COMMENTS	
15	DC Products	Red-anode / Black-cathode	150mm				
15	AC Products	Brown-live / Blue-neutral	150mm	19/0.15mm	1.2mm	Customised lengths available	
19	DC Products	Red-anode / Black-cathode	1000mm	19/0.15/11/11			
19	AC Products	Brown-live / Blue-neutral	1000mm	_			

website: www.marl.co.uk • email: sales@marl.co.uk •

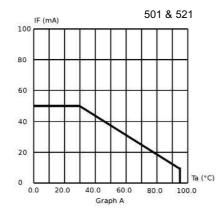
The information contained in this datasheet does not constitute part of any order or contract and should not be regarded as a representation relating to either products or service. Marl International reserve the right to alter without notice the specification or any conditions of supply for products or service.

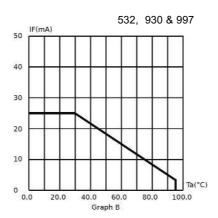


[•] Telephone +44 (0)1229 582430 • Fax: +44 (0)1229 585155



DERATING INFORMATION





website: www.marl.co.uk • email: sales@marl.co.uk •

• Telephone +44 (0)1229 582430 • Fax: +44 (0)1229 585155

The information contained in this datasheet does not constitute part of any order or contract and should not be regarded as a representation relating to either products or service. Marl International reserve the right to alter without notice the specification or any conditions of supply for products or service.

