SK 20 DGDL 066 ET



SEMITOP®3

3-phase bridge rectifier + brake chopper + 3-phase bridge inverter SK 20 DGDL 066 ET

Target Data

Features

- Compact design
- · One screw mounting
- · Heat transfer and isolation through direct copper bonded aluminium oxide ceramic (DCB)
- Trench IGBT technology
- CAL technology FWD
- Integrated NTC temperature sensor

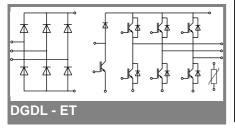
Typical Applications*

- Inverter up to 6,3 kVA
- Typ. motor power 4 kW

Remarks

- V_{CE,sat} , V_F = chip level value
 SC data:

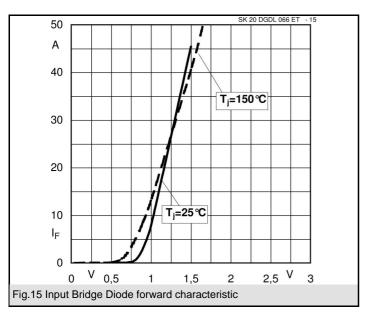
 $\begin{array}{l} t_{p} \!\! \leq \!\! 6\mu s; \! V_{GE} \!\! \leq \!\! 15V; \! T_{j} \!\! = \!\! 150^{\circ} C; \! V_{cc} \!\! = \!\! 360 \\ V_{isol} = 3000V \ AC, \! 50Hz, \! 1s \end{array}$

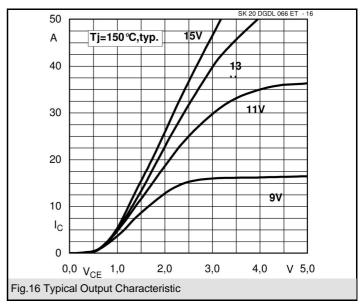


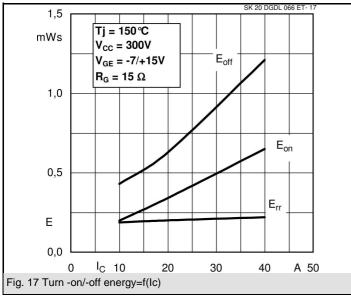
Absolute	Maximum Ratings	= 25°C , unless otherwise specified					
Symbol	Conditions	Values	Units				
IGBT - Inverter, chopper							
V_{CES}		600	V				
I _C	$T_s = 25 (70) ^{\circ}C, T_j = 175 ^{\circ}C$	30 (24)	Α				
I _C	$T_s = 25 (70) ^{\circ}\text{C}, T_j = 150 ^{\circ}\text{C}$	27 (21)	Α				
I _{CRM}	$I_{CRM} = 2 \times I_{Cnom}, t_p = 1 \text{ ms}$	40	Α				
V_{GES}		± 20	V				
T_j		-40 + 175	°C				
Diode - Inverter, chopper							
I _F	$T_s = 25 (70) ^{\circ}C, T_j = 150 ^{\circ}C$	27 (20)	Α				
I _F	$T_s = 25 (70) ^{\circ}C, T_j = 175 ^{\circ}C$	31 (24)	Α				
I _{FRM}	$I_{FRM} = 2xI_{Fnom}, t_p = 1 \text{ ms}$	40	Α				
Diode - Rectifier							
V_{RRM}		800	V				
I _F	$T_s = 70 ^{\circ}C$	26	Α				
I _{FSM}	$t_p = 10 \text{ ms, sin } 180 ^\circ, T_j = 25 ^\circ\text{C}$	220	Α				
i²t	t_p = 10 ms, sin 180 °, T_j = 25 °C	240	A²s				
T _j		-40 + 175	°C				
T _{sol}	Terminals, 10 s	260	°C				
T _{stg}		-40 + 125	°C				
V _{isol}	AC, 1 min.	2500	V				

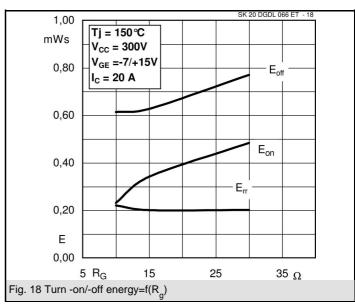
Characteristics		T _s = 25°C , unless otherwise specified						
Symbol	Conditions	min.	typ.	max.	Units			
IGBT - Inverter, chopper								
$V_{CE(sat)}$ $V_{GE(th)}$ $V_{CE(TO)}$	$I_{Cnom} = 20 \text{ A}, T_j = 25 (150) ^{\circ}\text{C}$ $V_{GE} = V_{CE}, I_C = 0,29 \text{ mA}$ $T_j = 25 (150) ^{\circ}\text{C}$ $T_i = 25 (150) ^{\circ}\text{C}$	5	1,45 (1,65) 5,8 0,9 (0,85) 27,5 (40)	1,85 (2,05) 6,5 1 (0,9) 37,5 (52,5)	V V V mΩ			
$\begin{aligned} & r_{\text{CE}} \\ & C_{\text{ies}} \\ & C_{\text{oes}} \\ & C_{\text{res}} \\ & R_{\text{th(j-s)}} \end{aligned}$	$V_{CE} = 25 \text{ V}, V_{GE} = 0 \text{ V}, f = 1 \text{ MHz}$ $V_{CE} = 25 \text{ V}, V_{GE} = 0 \text{ V}, f = 1 \text{ MHz}$ $V_{CE} = 25 \text{ V}, V_{GE} = 0 \text{ V}, f = 1 \text{ MHz}$ per IGBT		1,1 0,071 0,32 1,95	37,3 (32,3)	nF nF nF			
t _{d(on)} t _r t _{d(off)} t _f E _{on} (E _{off})	under following conditions V_{CC} = 300 V, V_{GE} = -7/+15 I_{Cnom} = 20 A, T_j = 150 °C R_{Gon} = R_{Goff} = 15 Ω inductive load		16 15 166 40 0,3 (0,6)		ns ns ns ns mJ			
Diode - Inverter, chopper								
$W_{F} = V_{EC}$ $V_{(TO)}$ r_{T} $R_{th(j-s)}$	$I_F = 20 \text{ A}, T_j = 25 (150) ^{\circ}\text{C}$ $T_j = 25 (150) ^{\circ}\text{C}$ $T_j = 150 () ^{\circ}\text{C}$ per diode		1,4 (1,4) 1 (0,9) 20 (25) 2,46	1,7 (1,7) 1,1 (1) 30 (35)	V V mΩ K/W			
I _{RRM} Q _{rr} E _{rr}	under following conditions I_{Fnom} = 20 A, V_{R} = 300 V V_{GE} = 0 V, T_{j} = 150°C di_{F}/dt = -3300 A/ μ s		32 2 0,2		Α μC mJ			
Diode rectifier								
$V_F \ V_{(TO)} \ r_T$	$I_{Fnom} = 15 \text{ A}, T_j = 25 \text{ °C}$ $T_j = 150 \text{ °C}$ $T_j = 150 \text{ °C}$		1,1 0,8 20		V V mΩ			
$R_{th(j-s)}$	per diode		2,15		K/W			
Temperature Sensor								
R _{ts}	5 %, T _r = 25 (100) °C		5000(493)		Ω			
Mechanical Data								
w M _s	Mounting torque	2,25	30	2,5	g Nm			

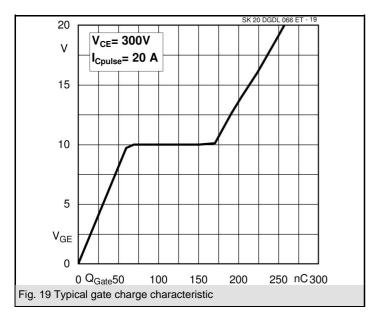
SK 20 DGDL 066 ET



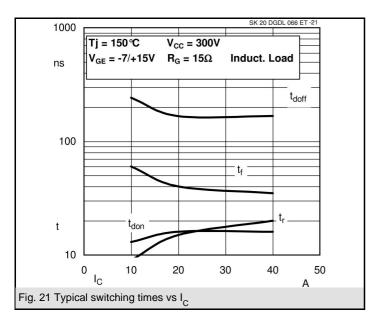


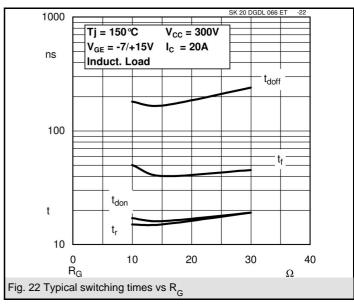


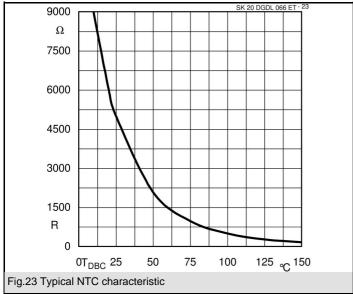


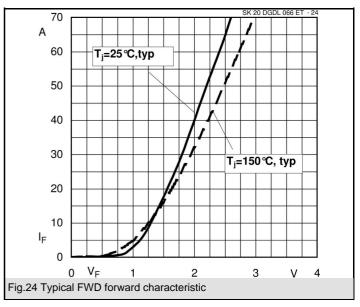


SK 20 DGDL 066 ET

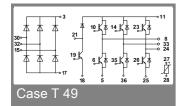


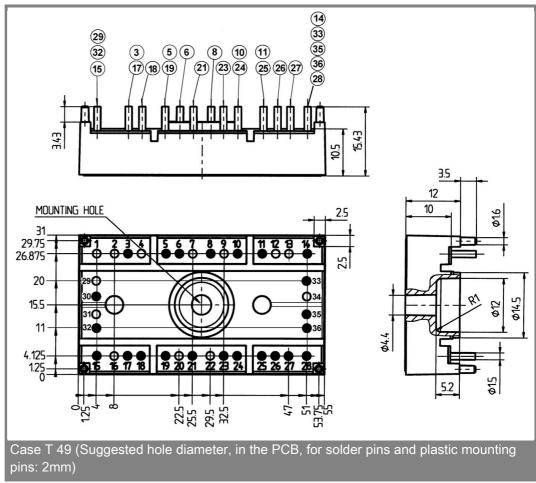






20 DGDL 066 ET





This is an electrostatic discharge sensitive device (ESDS), international standard IEC 60747-1, Chapter IX.

* The specifications of our components may not be considered as an assurance of component characteristics. Components have to be tested for the respective application. Adjustments may be necessary. The use of SEMIKRON products in life support appliances and systems is subject to prior specification and written approval by SEMIKRON. We therefore strongly recommend prior consultation of our personal.