


Universal LED in Ø 5 mm Tinted Diffused Package

Features

- For DC and pulse operation
- · Luminous intensity categorized
- Standard Ø 5 mm (T-1¾) package
- TLUR64.. without stand-offs
- · Lead-free device

Applications

General indicating and lighting purposes



Parts Table

Part	Color, Luminous Intensity	Angle of Half Intensity (±φ)	Technology
TLUR6400	Red, I _V > 4 mcd	30 °	GaAsP on GaAs
TLUR6401	Red, I _V = (4 to 32) mcd	30 °	GaAsP on GaAs

Absolute Maximum Ratings

 T_{amb} = 25 °C, unless otherwise specified **TLUR64..**

Parameter	Test condition	Symbol	Value	Unit
Reverse voltage		V _R	6	V
DC Forward current		I _F	20	mA
Surge forward current	t _p ≤ 10 μs	I _{FSM}	1	Α
Power dissipation	T _{amb} ≤ 65 °C	P _V	60	mW
Junction temperature		T _j	100	°C
Operating temperature range		T _{amb}	- 40 to + 100	°C
Storage temperature range		T _{stg}	- 55 to + 100	°C
Soldering temperature	$t \le 5$ s, 2 mm from body	T _{sd}	260	°C
Thermal resistance junction/ ambient		R _{thJA}	500	K/W

Rev. 1.7, 31-Aug-04



Optical and Electrical Characteristics

T_{amb} = 25 °C, unless otherwise specified

Red

TLUR64..

Parameter	Test condition	Part	Symbol	Min	Тур.	Max	Unit
Luminous intensity 1)	I _F = 10 mA	TLUR6400	Ι _V	4	15		mcd
		TLUR6401	I _V	4	15	32	mcd
Dominant wavelength	I _F = 10 mA		λ_{d}		630		nm
Peak wavelength	I _F = 10 mA		λ_{p}		640		nm
Angle of half intensity	I _F = 10 mA		φ		± 30		deg
Forward voltage	I _F = 20 mA		V _F		2	3	V
Reverse voltage	I _R = 10 μA		V _R	6	15		V
Junction capacitance	V _R = 0, f = 1 MHz		C _j		50		pF

 $^{^{1)}}$ in one Packing Unit $I_{Vmin}/I_{Vmax} \le 0.5$

Typical Characteristics ($T_{amb} = 25$ °C unless otherwise specified)

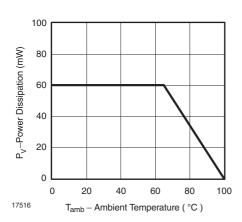


Figure 1. Power Dissipation vs. Ambient Temperature

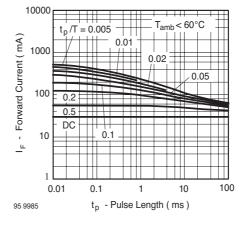


Figure 3. Pulse Forward Current vs. Pulse Duration

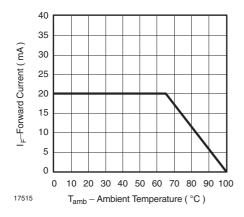


Figure 2. Forward Current vs. Ambient Temperature

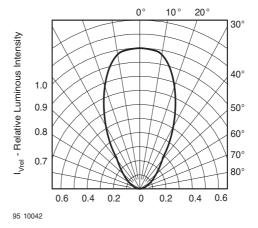


Figure 4. Rel. Luminous Intensity vs. Angular Displacement



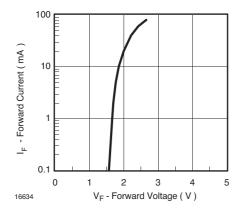


Figure 5. Forward Current vs. Forward Voltage

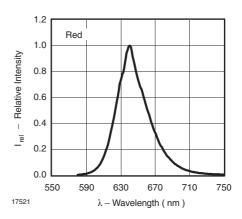


Figure 8. Relative Intensity vs. Wavelength

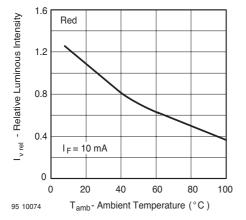


Figure 6. Rel. Luminous Intensity vs. Ambient Temperature

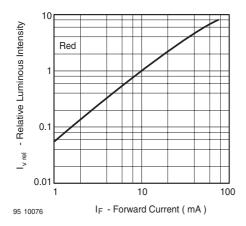
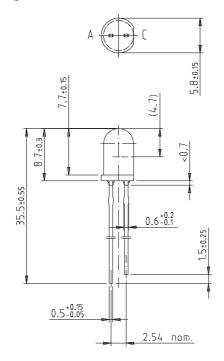
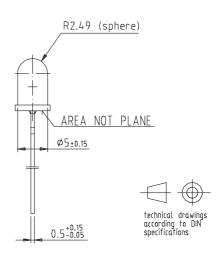


Figure 7. Relative Luminous Intensity vs. Forward Current

VISHAY

Package Dimensions in mm





95 10917



Ozone Depleting Substances Policy Statement

It is the policy of Vishay Semiconductor GmbH to

- 1. Meet all present and future national and international statutory requirements.
- 2. Regularly and continuously improve the performance of our products, processes, distribution and operating systems with respect to their impact on the health and safety of our employees and the public, as well as their impact on the environment.

It is particular concern to control or eliminate releases of those substances into the atmosphere which are known as ozone depleting substances (ODSs).

The Montreal Protocol (1987) and its London Amendments (1990) intend to severely restrict the use of ODSs and forbid their use within the next ten years. Various national and international initiatives are pressing for an earlier ban on these substances.

Vishay Semiconductor GmbH has been able to use its policy of continuous improvements to eliminate the use of ODSs listed in the following documents.

- 1. Annex A, B and list of transitional substances of the Montreal Protocol and the London Amendments respectively
- 2. Class I and II ozone depleting substances in the Clean Air Act Amendments of 1990 by the Environmental Protection Agency (EPA) in the USA
- 3. Council Decision 88/540/EEC and 91/690/EEC Annex A, B and C (transitional substances) respectively.

Vishay Semiconductor GmbH can certify that our semiconductors are not manufactured with ozone depleting substances and do not contain such substances.

We reserve the right to make changes to improve technical design and may do so without further notice.

Parameters can vary in different applications. All operating parameters must be validated for each customer application by the customer. Should the buyer use Vishay Semiconductors products for any unintended or unauthorized application, the buyer shall indemnify Vishay Semiconductors against all claims, costs, damages, and expenses, arising out of, directly or indirectly, any claim of personal damage, injury or death associated with such unintended or unauthorized use.

Vishay Semiconductor GmbH, P.O.B. 3535, D-74025 Heilbronn, Germany Telephone: 49 (0)7131 67 2831, Fax number: 49 (0)7131 67 2423

www.vishay.com

Rev. 1.7, 31-Aug-04