

Description: magnetic buzzer

Date: 11/13/2006

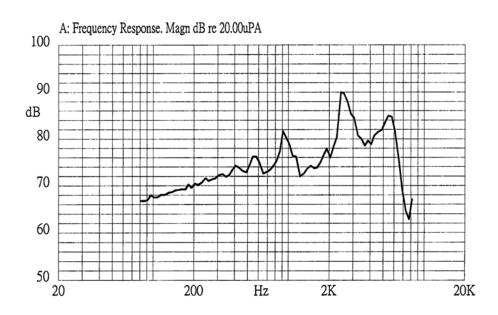
Unit: mm Page No: 1 of 5



Specifications

Rated voltage	3.6 Vo-р	Vo-p
Operating voltage	3.0 - 5.0 Vo-p	ov
Mean current	80 mA max.	Applying rated voltage, 2730 Hz square wave, ½ duty
Coil resistance	20 ±3 Ω	
Sound output	Min. 85 (Typical 90) dBA	Distance at 5cm (A-weight free air). Applying rated voltage of 2730 Hz, square wave, ½ duty.
Rated frequency	2730 Hz	-
Operating tempurature	-30 ~ +70° C	
Storage tempurature	-40 ~ +85° C	
Dimensions	L8.5 x W8.5 x H3.2 mm	See attached drawing
Weight	0.60 g	
Material	L.C.P. (White)	
Terminal	SMD type (Au Plating)	See attached drawing
RoHS	yes	

Frequency Response Curve



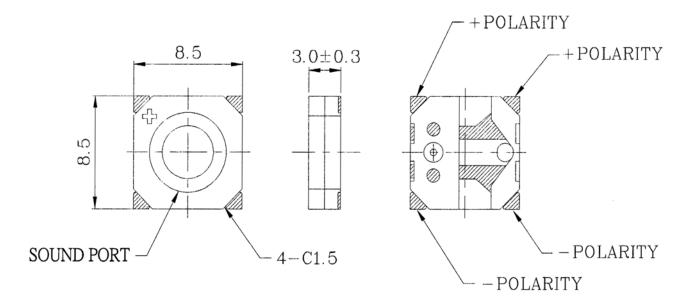
Description: magnetic buzzer

Date: 11/13/2006

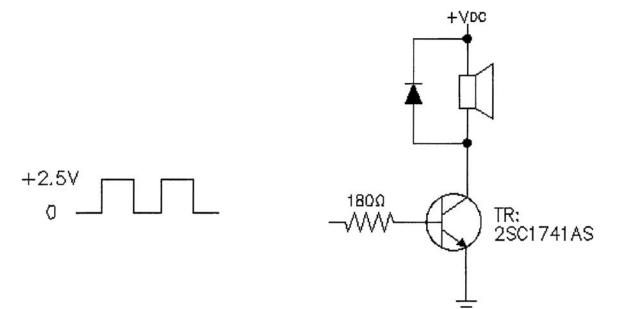
Unit: mm Page No: 2 of 5

Appearance Drawing

Tolerance: ±0.5



Measurement Method





Description: magnetic buzzer

Date: 11/13/2006

Unit: mm

Page No: 3 of 5

Mechanical Characteristics

Item	Test Condition	Evaluation Standard	
Solderability	Lead terminals are immersed in solder bath	95% surface of lead pads must	
	of +270 ±5°C for 3 ±1 seconds.	be covered with fresh solder.	
Soldering Heat Resistance	The product follows the reflow temperature	No in interference in operation.	
	curve to test its reflow thermo stability.		
Terminal Mechanical Strength	Lead pads shall be soldered onto the pc	No damage or cutting off.	
	board and the force of 9.8 N (1.0 kg) shall		
	be applied behind the part for 10 seconds.		
Vibration	The buzzer will be measured after applying		
	a vibration amplitude of 1.5 mm with 10 to	After the test, the part shall meet	
	55 Hz band of vibration frequency to each of	specifications without any	
	the 3 perpendicular directions for 2 hours.	damage to the appearance and	
Drop Test	The part is to be dropped from a height of	the SPL should be within ±10	
	75 cm onto a 40 mm thick wooden board 3 dBA of the initial SPL.		
	times in 3 axis (X, Y, Z) for a total of 9 drops.		

Environment Test

Item	Test Condition	Evaluation Standard	
High temp. test	The part will be subjected to +85°C for 96 hours.		
Low temp. test	The part will be subjected to -40°C for 96 hours		
Thermal shock			
	+85°C -40°C 30 min. 30 min. 60 min.	After the test, the part shall meet specifications without any damage to the appearance or performance and the SPL should	
Temp./Humidity cycle	The part shall be subjected to 10 cycles. One cycle will last for 24 hours and consist of: +85 °C a,b:90~98%RH c:80~98%RH c:80~98%RH	be within ±10 dBA of the initial SPL.	



Description: magnetic buzzer

Date: 11/13/2006

Unit: mm

Page No: 4 of 5

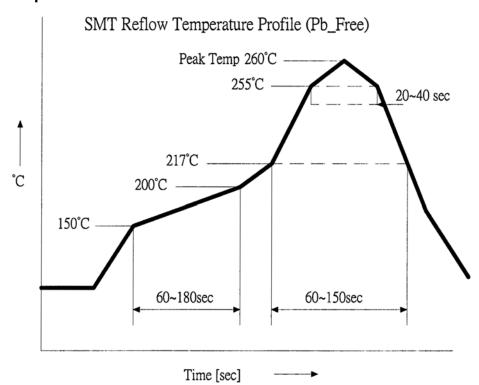
Mechanical Characteristics

Item	Test Condition	Evaluation Standard
Operating (Life Test)	1. Continuous life test:	
	The part will be subjected to 72 hours at +55°C	After the test, the part shall meet
	with 3.6 V, 2730 Hz applied.	specifications without any
		damage to the appearance. After
	2. Intermittent life test:	4 hours at +25°C, the SPL
	A duty cycle of 1 minute on, 1 minute off, a	should be within ±10 dBA of the
	minimum of 10,000 times at room temp	initial SPL.
	(+25±10°C) with 3.6 V, 2730 Hz applied.	

Test Conditions

Standard Test Condition	a) Tempurature: +5 ~ +35°C	b) Humidity: 45 - 85%	c) Pressure: 860 - 1060 mbar
Judgement Test Condition	a) Tempurature: +25±2°C	b) Humidity: 60 - 70%	c) Pressure: 860 - 1060 mbar

Recommended Temperature Profile for Reflow Oven

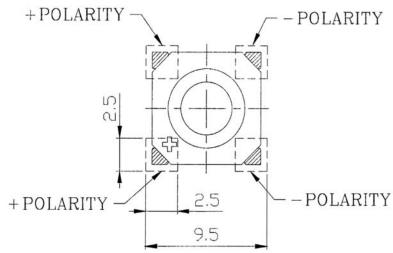


Description: magnetic buzzer

Date: 11/13/2006

Unit: mm Page No: 5 of 5

Recommended Land Pattern



Packaging

