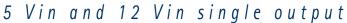
SIL15C Series





NEW Product

DC-DC CONVERTERS C Class Non-isolated

- 15 A current rating
- Input voltage range: 4.5 Vdc to 5.5 Vdc or 10.2 Vdc to 13.8 Vdc
- Output voltage range: 0.9 Vdc 5.0 Vdc
- Industry leading value
- Cost optimised design
- Excellent transient response
- Output Voltage adjustability
 - Pathway for future upgrades
 - Supports silicon voltage migration
- Resulting in reduced design-in and qualification time
- Designed in reliability: MTBF of >7 million hrs per Telcordia SR-332
- Available RoHS compliant

The SIL15C Series is a new high density open frame non-isolated converter for spacesensitive applications. Each model has a wide input range (4.5 Vdc to 5.5 Vdc or 10.2 Vdc to 13.8 Vdc) and offer a wide 0.9 Vdc to 3.3 Vdc/5 Vdc output voltage range with a 15 A load. An external resistor adjusts the output voltage from its pre-set value of 0.9 Vdc to any value up to the maximum allowed value for that model. Typical efficiencies are 89% for the 5 V input version and 91% for the 12 V input version. The SIL15C series offers remote ON/OFF and overcurrent protection as standard. With full international safety approval including EN60950 and UL/cUL60950, the SIL15C reduces compliance costs and time to market.

All specifications are typical at nominal input, full load at 25 °C unless otherwise stated

OUTPUT SPECIFICATIONS

Voltage adjustability (See Note 5)	5 V input models 12 V input models	0.9-3.3 Vdc 0.9V-5.0 Vdc
Output setpoint accuracy	With 1.0% trim res	sistors ±2.5%
Line regulation	Low line to high lin	the ±0.2% max.
Load regulation	Full load to min. Ic	ad ±0.5% max.
Min/max load		0 A/15 A
Overshoot (at turn on)	5 V input models 12 V input models	3% max. 1% max.
Undershoot		100 mV max.
Ripple and noise 5 Hz to 20 MHz	(See Note 1)	See table
Transient response (See Note 2)	Deviation	100 mV 200 μs recovery to within regulation band

INPUT SPECIFICATIONS

Input voltage range	5 V input model 12 V input model	4.5-5.5 Vdc 10.2-13.8 Vdc
Input current	Minimum load Remote OFF	65 mA 20 mA
Input current (max.) (See Note 3)	5 V input model 12 V input model	11.5 A @ lo max. 8.1 A @ lo max.
Input reflected ripple (See Note 4)	5 V input model 12 V input model	200 mA (pk-pk) 200 mA (pk-pk)
Remote ON/OFF Logic compatibility ON OFF		Active high >2.4 Vdc <0.8 Vdc
Start-up time (See Note 9)	Power up Remote ON/OFF	<20 ms <20 ms





2 YEAR WARRANTY

SPECIFICATIONS

INPUT SPECIFICATIONS (CONTD.)
INFUT SPECIFICATIONS (CONTD.)

Turn ON threshold	5 Vin 12 Vin	4.5 Vdc 9.0 Vdc
Turn OFF threshold	5 Vin 12 Vin	4.3 Vdc 7.5 Vdc

GENERAL SPECIFICATIONS

ENVIRONMENTAL SPECIFICATIONS

Thermal performance (See Note 8)	Operating ambient temperature	ent, 0 °C to +80 °C
(Non-operating	-40 °C to +125 °C
PROTECTION		
Short-circuit protection		Hiccup, non-latching
RECOMMENDED SYSTE	M CAPACITANCE	
Input capacitance Output capacitance	(See Note 11) (See Note 11)	270 μF/20 mΩ esr max. 680 μF/10 mΩ esr max.

International Safety Standard Approvals



UL/cUL CAN/CSA 22.2 No. E139421 UL 60950 file No. E139421

TÜV Product Service (EN60950) Certificate No. B 04 08 19870 228 CB report and certificate to US/6415C/UL

File Name: sil15c.pdf Rev (05): 13 Dec 2005

SIL15C Series



5 Vin and 12 Vin single output

DC-DC CONVERTERS C Class Non-isolated For the most current data and application support visit www.artesyn.com/powergroup/products.htm **NEW Product** OUTPUT OUTPUT OUTPUT REGULATION INPUT OUTPUT **EFFICIENCY** MODEL POWER OVP CURRENT CURRENT NUMBER (8,13,14,15) VOLTAGE (12) VOLTAGE (TYP.) LINE LOAD (MIN.) (MAX.) (MAX.) 50 W ±0.2% SIL15C-05SADJ-VJ 4 5-5 5 Vdc N/A 0.9-3.3 Vdc 0 A 15 A 89% ±0.5% 75 W 10.2-13.8 Vdc N/A 0.9-5.0 Vdc 0 A 15 A 91% ±0.2% ±0.5% SIL15C-12SADJ-VJ Part Number System with Options SIL15C-12SADJ-VJ **Product Family** Packaging Options (15) J = Pb-free (RoHS 6/6 compliant) SIL = Single in Line **Rated Output Current Mounting Option** V = Vertical Mount 15 = 15 AmpsH = Horizontal Mount Performance C = Cost Optimised Number of Outputs SADJ = Single Adjustable Output Input Voltage 05 = 4.5 Vdc to 5.5 Vdc 12 = 10.2 Vdc to 13.8 Vdc **Output Voltage Adjustment of the SIL15C Series** The ultra-wide output voltage trim range offers major advantages to users who select the SIL15C series. It is no longer necessary to purchase a variety of modules in order to cover different output voltages. The output voltage can be trimmed in a range of 0.9 Vdc to 5.0 Vdc. When the SIL15C series converter leaves the factory the output has been adjusted to the default voltage of 0.9 V

Notes

- 1 Measured as per recommended set-up. Cin = 270 μF (20 m Ω esr max, Cout = 680 μF (10 m Ω esr max).
- 2 di/dt = 10 Å/µs, Vin = Nom, Tc = 25 °C, load change = 0.50 lo max. to 0.75 lo max. and 0.75 lo max. to 0.50 lo max.
- 3 External input fusing is recommended.
- 4 Measured with external filter. See Application Note 131 for details.
- 5 Uses external resistor from trim pin to output ground. Min value = 485 Ω for 5 V model, 280 Ω for 12 V model. See Application Note 131 for details.
- 6 Signal line assumed <3 m in length
- 7 This product is only for inclusion by professional installers within other equipment and must not be operated as a stand alone product.
- 8 The standard unit with the suffix '-V' is for vertical mounting. To order a unit with horizontal mounting, please add the suffix '-H' to the model number, e.g. SIL15C-05SADJ-HJ.
- 9 Power-up is the time from application of dc input to Power Good enabled. Remote ON/OFF is from ON/OFF asserted high to power good enabled.
- 10 See Application Note 131 for operation above 50 °C.
- 11 See Application Note 131 for ripple current requirements.
- 12 These models have a wide trim output. 5 Vin has an output of 0.9 Vdc to 3.3 Vdc and 12 Vin has an output of 0.9 Vdc to 5 Vdc. An external resistor adjusts the output voltage.
- 13 To order a unit with a pin length of 0.150", please add suffix 'P4' to the model number, e.g. SIL15C-05SADJ-HP4J.
- 14 TSE RoHS 5/6 (non Pb-free) compliant versions may be available on special request, please contact your local sales representative for details.
- special request, please contact your local sales representative for defails.
 NOTICE: Some models do not support all options. Please contact your local Artesyn representative or use the on-line model number search tool at http://www.artesyn.com/powergroup/products.htm to find a suitable alternative.

Ripple and Noise Specification

Model	Output Voltage	Pk - Pk	RMS
5 V input models	0.9-2.5 Vdc	30 mV	15 mV
	3.3 Vdc	40 mV	15 mV
12 V input models	0.9-2.5 Vdc	50 mV	20 mV
	3.3-5 Vdc	50 mV	20 mV

SIL15C Series 5 Vin and 12 Vin single output

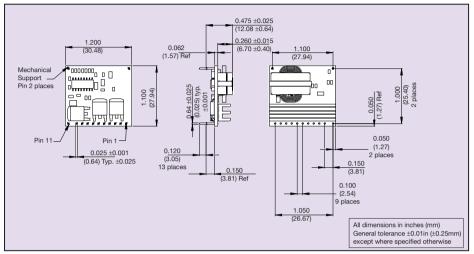


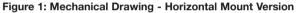
DC-DC CONVERTERS C Class Non-isolated

For the most current data and application support visit www.artesyn.com/powergroup/products.htm

NEW Product

3





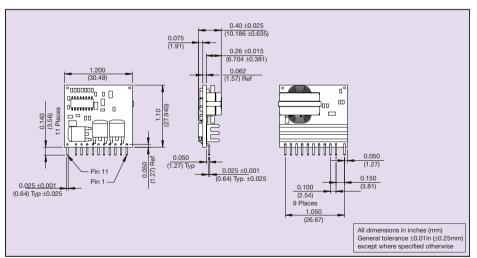


Figure 2: Mechanical Drawing - Vertical Mount Version

PIN CONNECTIONS		
PIN NUMBER	FUNCTION	
1	Vout	
2	Vout	
3	Vout	
4	Trim	
5	Remote ON/OFF	
6	Power Good	
7	Ground	
8	Ground	
9	Reserved	
10	Vin	
11	Vin	
12	Mechanical support (horizontal version only)	
13	Mechanical support (horizontal version only)	

Datasheet © Artesyn Technologies® 2005

The information and specifications contained in this datasheet are believed to be correct at time of publication. However, Artesyn Technologies accepts no responsibility for consequences arising from printing errors or inaccuracies. Specifications are subject to change without notice. No rights under any patent accompany the sale of any such product(s) or information contained herein.

Please consult our website for the following items: Application Note Longform Datasheet

www.artesyn.com