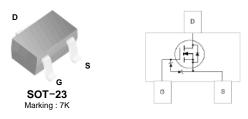
March 2010



2N7002K N-Channel Enhancement Mode Field Effect Transistor

Features

- Low On-Resistance
- Low Gate Threshold Voltage
- Low Input Capacitance
- Fast Switching Speed
- Low Input/Output Leakage
- Ultra-Small Surface Mount Package
- Pb Free/RoHS Compliant
- ESD HBM=2000V (Typical:3000V) as per JESD22 A114 and ESD CDM=2000V as per JESD22 C101



Absolute Maximum Ratings * T_A = 25°C unless otherwise noted

Symbol	Paramet	er	Value	Units
V _{DSS}	Drain-Source Voltage		60	V
V _{DGR}	Drain-Gate Voltage $R_{GS} \le 1.0 M\Omega$		60	V
V _{GSS}	Gate-Source Voltage		±20	V
Ι _D	Drain Current	Continuous Pulsed	300 800	mA
Τ _J	Operating Junction Temperature Range		-55 to +150	°C
T _{STG}	Storage Temperature Range		-55 to +150	°C

* These ratings are limiting values above which the serviceability of any semiconductor device may by impaired.

Thermal Characteristics

Symbol	Parameter	Value	Units
PD	Total Device Dissipation Derating above T _A = 25°C	350 2.8	m₩ m₩/°C
R_{\thetaJA}	Thermal Resistance, Junction to Ambient *	350	°C/W

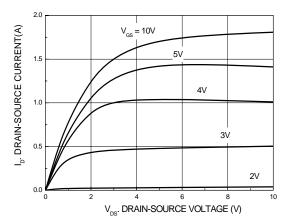
* Device mounted on FR-4 PCB, 1 inch x 0.85 inch x 0.062 inch. Minimum land pad size

Symbol	Parameter	Test Condition	MIN	MAX	Units
Off Char	acteristics (Note1)			1	
BV _{DSS}	Drain-Source Breakdown Voltage	V _{GS} = 0V, I _D =10uA	60		V
I _{DSS}	Zero Gate Voltage Drain Current	V_{DS} = 60V, V_{GS} = 0V V_{DS} = 60V, V_{GS} = 0V, $@T_{C}$ = 125°C		1.0 500	μA
I _{GSS}	Gate-Body Leakage	V_{GS} = ±20V, V_{DS} = 0V		±10	μA
On Char	acteristics (Note1)	·			
V _{GS(th)}	Gate Threshold Voltage	$V_{DS} = V_{GS}, I_D = 250 \text{uA}$	1.0	2.5	V
R _{DS(ON)}	Satic Drain-Source On-Resistance	$V_{GS} = 10V, I_D = 0.5A$ $V_{GS} = 4.5V, I_D = 200mA$		2 4	Ω
I _{D(ON)}	On-State Drain Current	$V_{GS} = 10V, V_{DS} = 7.5V$ $V_{GS} = 4.5V, V_{DS} = 10V$	1.5 1.2		А
9 _{FS}	Forward Transconductance	$V_{DS} = 10V, I_{D} = 0.2A$	200		mS
Dynamic	Characteristics	· · · · ·			
C _{iss}	Input Capacitance			50	pF
C _{oss}	Output Capacitance	V _{DS} = 25V, V _{GS} = 0V, f = 1.0MHz		15	pF
C _{rss}	Reverse Transfer Capacitance			6	pF
	g Characteristics	·			
t _{D(ON)}	Turn-On Delay Time	V _{DD} = 30V, I _{DSS} = 200mA,		5	20
t _{D(OFF)}	Turn-Off Delay Time	R _G = 10Ω, V _{GS} = 10V		30	ns

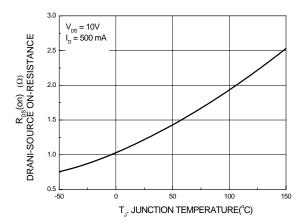
Note1 : Short duration test pulse used to minimize self-heating effect.

Typical Performance Characteristics

Figure 1. On-Region Characteristics









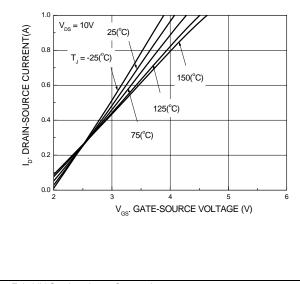


Figure 2. On-Resistance Variation with Gate Voltage and Drain Current

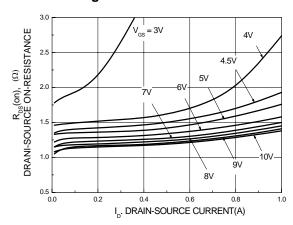


Figure 4. On-Resistance Variation with Gate-Source Voltage

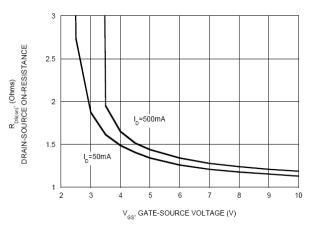
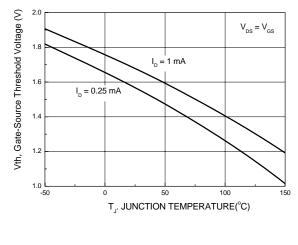
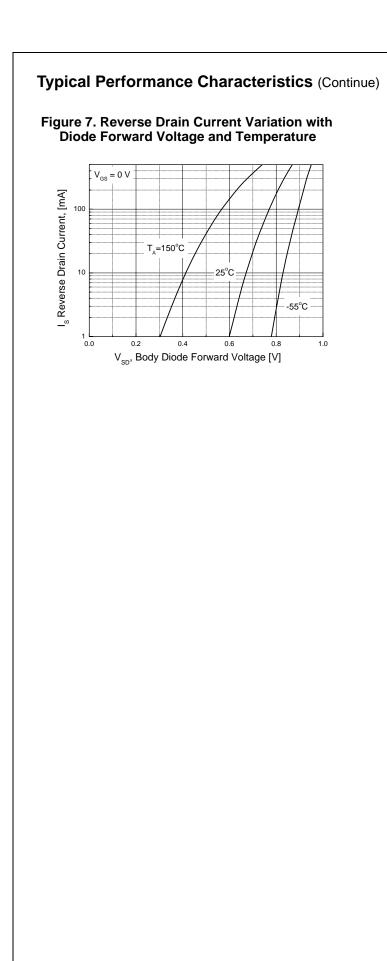
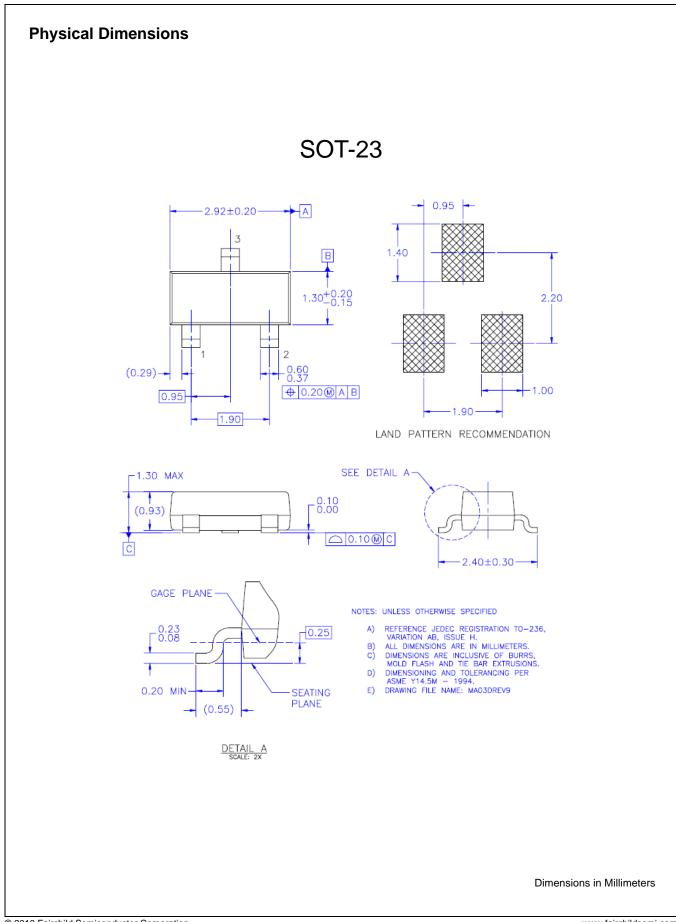


Figure 6. Gate Threshold Variation with Temperature



© 2010 Fairchild Semiconductor Corporation 2N7002K Rev. A2





5

© 2010 Fairchild Semiconductor Corporation 2N7002K Rev. A2

2N7002K — N-Channel Enhancement Mode Field Effect Transistor



SEMICONDUCTOR

TRADEMARKS

The following includes registered and unregistered trademarks and service marks, owned by Fairchild Semiconductor and/or its global subsidiaries, and is not intended to be an exhaustive list of all such trademarks.

AccuPower TM Auto-SPM TM Build it Now TM CorePLUS TM CorePOWER TM CROSSVOLT TM CTL TM CUrrent Transfer Logic TM DEUXPEED [®] Dual Cool TM EcoSPARK [®] EfficientMax TM \mathbf{F} F airchild [®] Fairchild [®] Fairchild Semiconductor [®] FACT Quiet Series TM FACT [®] FAST [®] FastvCore TM FETBench TM FlashWriter ^{®*} FPS TM F-PFS TM	FRFET [®] Global Power Resource SM Green FPS™ e-Series™ Gmax™ GTO™ IntelliMAX™ ISOPLANAR™ MicroPANTM MicroPAK™ MicroPak2™ MicroPak2™ MillerDrive™ MotionMax™ Motion-SPM™ OptoHiTT™ OPTOLOGIC [®] OPTOPLANAR [®]	PowerTrench [®] PowerXS [™] Programmable Active Droop [™] QFET [®] QS [™] Quiet Series [™] RapidConfigure [™] O [™] Saving our world, 1mW/W/kW at a time [™] SignalWise [™] SmartMax [™] SMART START [™] SMART START [™] SPM [®] STEALTH [™] SuperFET [™] SuperFET [™] SuperSOT [™] -6 SuperSOT [™] -8 SupreMOS [™] Sync-Lock [™] Sync-Lock [™]	The Power Franchise Tranchise TinyBoost TM TinyBuck TM TinyCalc TM TinyLogic [®] TINYOPTOTM TinyPOWer TM TinyPOWer TM TinyPOWer TM TinyPOWer TM TinyPOWer TM TinyPOWer TM TinyPOWer TM UNYOPTOTM TinyPOWer TM TinyPOWer TM TinyPOWer TM TinyPOWer TM TinyPOWer TM TinyPOWer TM TinyPower TM TinyPower TM UNYOPTOTM TinyPower TM TinyPower TM T
--	---	--	--

* Trademarks of System General Corporation, used under license by Fairchild Semiconductor.

DISCLAIMER

FAIRCHILD SEMICONDUCTOR RESERVES THE RIGHT TO MAKE CHANGES WITHOUT FURTHER NOTICE TO ANY PRODUCTS HEREIN TO IMPROVE RELIABILITY, FUNCTION, OR DESIGN, FAIRCHILD DOES NOT ASSUME ANY LIABILITY ARISING OUT OF THE APPLICATION OR USE OF ANY PRODUCT OR CIRCUIT DESCRIBED HEREIN; NEITHER DOES IT CONVEY ANY LICENSE UNDER ITS PATENT RIGHTS, NOR THE RIGHTS OF OTHERS. THESE SPECIFICATIONS DO NOT EXPAND THE TERMS OF FAIRCHILD'S WORLDWIDE TERMS AND CONDITIONS, SPECIFICALLY THE WARRANTY THEREIN, WHICH COVERS THESE PRODUCTS.

LIFE SUPPORT POLICY

FAIRCHILD'S PRODUCTS ARE NOT AUTHORIZED FOR USE AS CRITICAL COMPONENTS IN LIFE SUPPORT DEVICES OR SYSTEMS WITHOUT THE EXPRESS WRITTEN APPROVAL OF FAIRCHILD SEMICONDUCTOR CORPORATION.

As used herein:

- Life support devices or systems are devices or systems which, (a) are intended for surgical implant into the body or (b) support or sustain life, and (c) whose failure to perform when properly used in accordance with instructions for use provided in the labeling, can be reasonably expected to result in a significant injury of the user.
- A critical component in any component of a life support, device, or system whose failure to perform can be reasonably expected to cause the failure of the life support device or system, or to affect its safety or effectiveness.

ANTI-COUNTERFEITING POLICY

Fairchild Semiconductor Corporation's Anti-Counterfeiting Policy. Fairchild's Anti-Counterfeiting Policy is also stated on our external website, www.fairchildsemi.com, under Sales Support.

Counterfeiting of semiconductor parts is a growing problem in the industry. All manufacturers of semiconductor products are experiencing counterfeiting of their parts. Customers who inadvertently purchase counterfeit parts experience many problems such as loss of brand reputation, substandard performance, failed applications, and increased cost of production and manufacturing delays. Fairchild is taking strong measures to protect ourselves and our customers from the proliferation of counterfeit parts. Fairchild strongly encourages customers to purchase Fairchild parts either directly from Fairchild or from Authorized Fairchild Distributors who are listed by country on our web page cited above. Products customers buy either from Fairchild directly or from Authorized Fairchild Distributors are genuine parts, have full traceability, meet Fairchild's quality standards for handling and storage and provide access to Fairchild's full range of up-to-date technical and product information. Fairchild and our Authorized Distributors will stand behind all warranties and will appropriately address any warranty issues that may arise. Fairchild will not provide any warranty coverage or other assistance for parts bought from Unauthorized Sources. Fairchild is committed to combat this global problem and encourage our customers to do their part in stopping this practice by buying direct or from authorized distributors.

PRODUCT STATUS DEFINITIONS

Datasheet Identification	Product Status	Definition
Advance Information	Formative / In Design	Datasheet contains the design specifications for product development. Specifications may change in any manner without notice.
Preliminary	First Production	Datasheet contains preliminary data; supplementary data will be published at a later date. Fairchild Semiconductor reserves the right to make changes at any time without notice to improve design.
No Identification Needed	Full Production	Datasheet contains final specifications. Fairchild Semiconductor reserves the right to make changes at any time without notice to improve the design.
Obsolete	Not In Production	Datasheet contains specifications on a product that is discontinued by Fairchild Semiconductor. The datasheet is for reference information only.