





#### **DUAL SURFACE MOUNT SCHOTTKY BARRIER DIODE**

### **Features**

- Low Forward Voltage Drop
- Fast Switching
- PN Junction Guard Ring for Transient and ESD Protection
- Lead Free By Design/RoHS Compliant (Note 1)
- "Green" Device (Note 4)

### **Mechanical Data**

- Case: SOT-563
- Case Material: Molded Plastic, "Green" Molding Compound. UL Flammability Classification Rating 94V-0
- Moisture Sensitivity: Level 1 per J-STD-020D
- Terminal Connections: See Diagram
- Terminals: Finish Matte Tin annealed over Alloy 42 leadframe. Solderable per MIL-STD-202, Method 208
- Marking Information: See Page 2 Ordering Information: See Page 2
- Weight: 0.003 grams (approximate)





Top View **Bottom View** 



Device Schematic

### **Maximum Ratings** @T<sub>A</sub> = 25°C unless otherwise specified

Characteristic	Symbol	Value	Unit
Peak Repetitive Reverse Voltage Working Peak Reverse Voltage DC Blocking Voltage	V <sub>RRM</sub> V <sub>R</sub> WM V <sub>R</sub>	40	٧
Forward Continuous Current (Note 2)	I <sub>FM</sub>	200	mA
Forward Surge Current (Note 2) @ t < 1.0s	I <sub>FSM</sub>	600	mA

### Thermal Characteristics

Characteristic	Symbol	Value	Unit
Power Dissipation (Note 2)	P <sub>D</sub>	150	mW
Thermal Resistance, Junction to Ambient Air (Note 2)	$R_{ hetaJA}$	833	°C/W
Operating Temperature Range	TJ	-55 to +125	°C
Storage Temperature Range	T <sub>STG</sub>	-65 to +150	°C

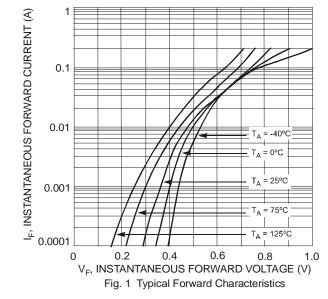
### **Electrical Characteristics** @T<sub>A</sub> = 25°C unless otherwise specified

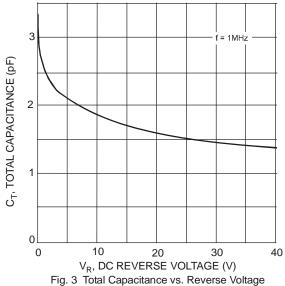
Characteristic	Symbol	Min	Тур	Max	Unit	Test Condition
Reverse Breakdown Voltage (Note 3)	$V_{(BR)R}$	40	_	_	V	$I_R = 10\mu A$
Forward Voltage	V <sub>F</sub>	_	_	380 1000	mV	$t_p < 300 \mu s, I_F = 1.0 mA$ $t_p < 300 \mu s, I_F = 40 mA$
Reverse Leakage Current (Note 3)	I <sub>R</sub>	_	20	200	nA	$t_p < 300 \mu s$ , $V_R = 30 V$
Total Capacitance	C <sub>T</sub>	_	4.0	5.0	pF	$V_R = 0V$ , $f = 1.0MHz$
Reverse Recovery Time	t <sub>rr</sub>	_	_	5.0	ns	$I_F = I_R = 10$ mA to $I_R = 1.0$ mA, $R_L = 100\Omega$

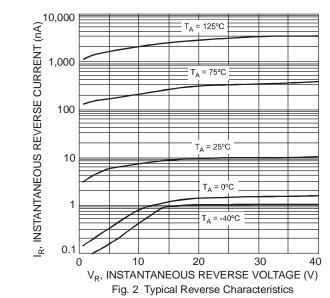
Notes:

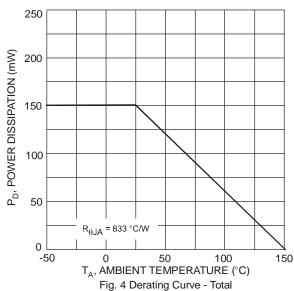
- 1. No purposefully added lead.
- 2. Part mounted on FR-4 board with recommended pad layout, which can be found on our website at http://www.diodes.com/datasheets/ap02001.pdf.
- 3. Short duration pulse test used to minimize self-heating effect.
- 4. Diodes Inc.'s "Green" policy can be found on our website at http://www.diodes.com/products/lead\_free/index.php.









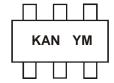


## Ordering Information (Note 5)

Dort Number	Coco	Dockoning
Part Number	Case	Packaging
BAS40V-7	SOT-563	3000/Tape & Reel

Notes: 5. For packaging details, go to our website at http://www.diodes.com/datasheets/ap02007.pdf.

# **Marking Information**



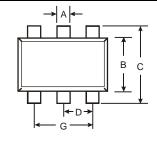
KAN = Product Type Marking Code YM = Date Code Marking Y = Year (ex: R = 2004) M = Month (ex: 9 = September)

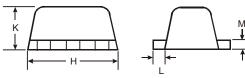
Date Code Key

Year	2004	2005	2006	2007	2008	2009	2010	2011	2012	2013	2014	2015
Code	R	S	Т	U	V	W	X	Υ	Z	Α	В	С
Month	Jan	Feb	Mar	Apr	May	Jun	Jul	Aug	Sep	Oct	Nov	Dec
Code	1	2	3	4	5	6	7	8	9	0	N	D



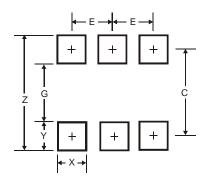
### **Package Outline Dimensions**





	SOT-563						
Dim	Min	Max	Тур				
Α	0.15	0.30	0.20				
В	1.10	1.25	1.20				
С	1.55	1.70	1.60				
D	-	-	0.50				
G	0.90	1.10	1.00				
Н	1.50	1.70	1.60				
K	0.55	0.60	0.60				
L	0.10	0.30	0.20				
M	0.10	0.18	0.11				
All	All Dimensions in mm						

## **Suggested Pad Layout**



Dimensions	Value (in mm)
Z	2.2
G	1.2
Х	0.375
Y	0.5
С	1.7
E	0.5

#### IMPORTANT NOTICE

Diodes Incorporated and its subsidiaries reserve the right to make modifications, enhancements, improvements, corrections or other changes without further notice to any product herein. Diodes Incorporated does not assume any liability arising out of the application or use of any product described herein; neither does it convey any license under its patent rights, nor the rights of others. The user of products in such applications shall assume all risks of such use and will agree to hold Diodes Incorporated and all the companies whose products are represented on our website, harmless against all damages.

#### LIFE SUPPORT

Diodes Incorporated products are not authorized for use as critical components in life support devices or systems without the expressed written approval of the President of Diodes Incorporated.