

### IGBT4 Modules

#### **SKM 100GB12T4G**

**Target Data** 

#### **Features**

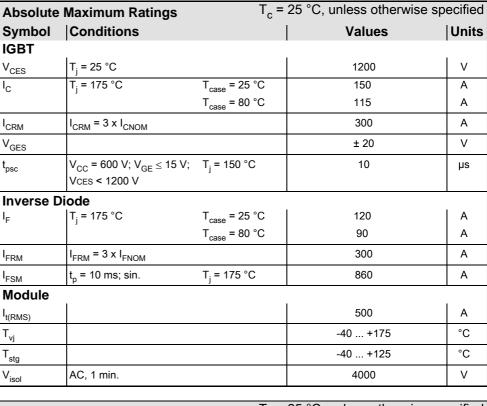
- IGBT4 = 4. Generation (Trench)
   IGBT
- V<sub>CEsat</sub> with positive temperature coefficient
- High short circuit capaility, self limiting to 6 x I<sub>CNOM</sub>
- Soft switching 4. Generation CAL diode (CAL4)

#### **Typical Applications**

- AC inverter drives
- UPS
- Electronic welders at f<sub>sw</sub> up to 20 kHz

#### Remarks

• Case temperature limited to  $T_c$  = 125°C max, recomm.  $T_{op}$  = -40 ... +150°C, product rel. results valid for  $T_i \le 150^\circ$ 



Characteristics		$T_c = 25  ^{\circ}C$ , unless otherwise specified					
Symbol	Conditions		min.	typ.	max.	Units	
IGBT						•	
$V_{GE(th)}$	$V_{GE} = V_{CE}$ , $I_{C} = 4 \text{ mA}$		5	5,8	6,5	V	
I <sub>CES</sub>	$V_{GE} = 0 V, V_{CE} = V_{CES}$	T <sub>j</sub> = 25 °C				mA	
V <sub>CE0</sub>		T <sub>j</sub> = 25 °C		0,8	0,9	V	
		T <sub>j</sub> = 150 °C		0,7	0,8	V	
$r_{CE}$	V <sub>GE</sub> = 15 V	T <sub>j</sub> = 25°C		10,5	11,5	mΩ	
		T <sub>j</sub> = 150°C		15,5	16,5	$m\Omega$	
V <sub>CE(sat)</sub>	I <sub>Cnom</sub> = 100 A, V <sub>GE</sub> = 15 V			1,85	2,05	V	
		$T_j = 150^{\circ}C_{chiplev}$		2,25	2,45	V	
C <sub>ies</sub>				6,2		nF	
C <sub>oes</sub>	$V_{CE} = 25, V_{GE} = 0 V$	f = 1 MHz		0,41		nF	
C <sub>res</sub>				0,35		nF	
$Q_G$	V <sub>GE</sub> = -8V/+15V			570		nC	
$R_{Gint}$	T <sub>j</sub> = 25 °C			2		Ω	
$t_{d(on)}$						ns	
t <sub>r</sub> E <sub>on</sub>	$R_{Gon} = \Omega$	V <sub>CC</sub> = 600V		44		ns	
E <sub>on</sub>	P -0	I <sub>Cnom</sub> = 100A T <sub>i</sub> = 150 °C		11		mJ	
$t_{ m d(off)} \ t_{ m f}$	$R_{Goff} = \Omega$	$V_{GE} \le -8V$				ns ns	
E <sub>off</sub>		GE = 3V		11		mJ	
R <sub>th(j-c)</sub>	per IGBT				0,29	K/W	





#### **IGBT4** Modules

#### **SKM 100GB12T4G**

**Target Data** 

#### **Features**

- IGBT4 = 4. Generation (Trench)
   IGBT
- V<sub>CEsat</sub> with positive temperature coefficient
- High short circuit capaility, self limiting to 6 x I<sub>CNOM</sub>
- Soft switching 4. Generation CAL diode (CAL4)

### **Typical Applications**

- AC inverter drives
- UPS
- Electronic welders at f<sub>sw</sub> up to 20 kHz


#### Remarks

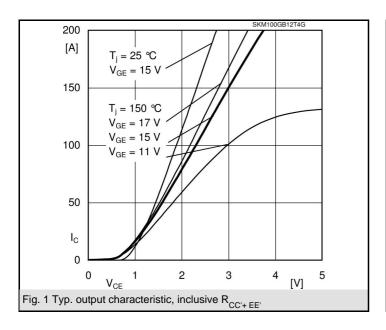
• Case temperature limited to  $T_c$  = 125°C max, recomm.  $T_{op}$  = -40 ... +150°C, product rel. results valid for  $T_i \le 150^\circ$ 

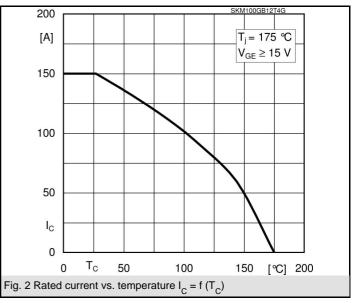
Characteristics										
Symbol	Conditions		min.	typ.	max.	Units				
Inverse Diode										
$V_F = V_{EC}$	I <sub>Fnom</sub> = 100 A; V <sub>GE</sub> = 0 V			2,25	2,55	V				
		$T_j = 150  ^{\circ}C_{\text{chiplev.}}$ $T_j = 25  ^{\circ}C$		2,2	2,5	V				
$V_{F0}$		T <sub>j</sub> = 25 °C		1,3	1,5	V				
		$T_j = 150 ^{\circ}\text{C}$ $T_j = 25 ^{\circ}\text{C}$		0,9	1,1	V				
r <sub>F</sub>				9,5	10,5	mΩ				
		$T_j = 150 ^{\circ}\text{C}$ $T_j = 150 ^{\circ}\text{C}$		13	14	mΩ				
I <sub>RRM</sub>	I <sub>Fnom</sub> = 100 A	T <sub>j</sub> = 150 °C				A				
Q <sub>rr</sub>	\\\\\\\\\\\\\\\\\\\\\\\\\\\\\\\\\\\\\\			7.5		μC				
E <sub>rr</sub>	V <sub>GE</sub> ≤ -8V			7,5		mJ				
R <sub>th(j-c)</sub>	per diode				0,49	K/W				
Freewheeling Diode										
$V_F = V_{EC}$	$I_{Fnom} = A; V_{GE} = V$	$T_j = {^{\circ}C_{chiplev.}}$				V				
$V_{F0}$		$T_{j} = {^{\circ}C_{chiplev}}.$ $T_{j} = {^{\circ}C}$ $T_{j} = {^{\circ}C}$ $T_{j} = {^{\circ}C}$				V				
r <sub>F</sub>		$T_j = {^{\circ}C}$				V				
I <sub>RRM</sub>	I <sub>Fnom</sub> = A	T <sub>j</sub> = °C				Α				
Q <sub>rr</sub>						μC				
E <sub>rr</sub>						mJ				
	per diode					K/W				
Module										
L <sub>CE</sub>				15	20	nΗ				
R <sub>CC'+EE'</sub>	res., terminal-chip	T <sub>case</sub> = 25 °C			0,35	mΩ				
		T <sub>case</sub> = 125 °C			0,5	mΩ				
R <sub>th(c-s)</sub>	per module			0,02	0,038	K/W				
M <sub>s</sub>	to heat sink M6		3		5	Nm				
M <sub>t</sub>	to terminals M6		2,5		5	Nm				
w					325	g				

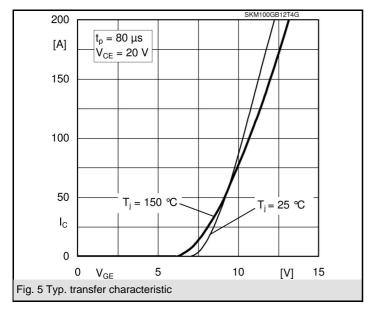
This is an electrostatic discharge sensitive device (ESDS), international standard IEC 60747-1, Chapter IX.

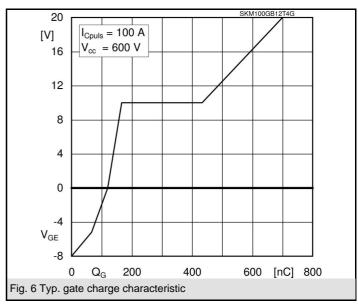
This technical information specifies semiconductor devices but promises no characteristics. No warranty or guarantee expressed or implied is made regarding delivery, performance or suitability.

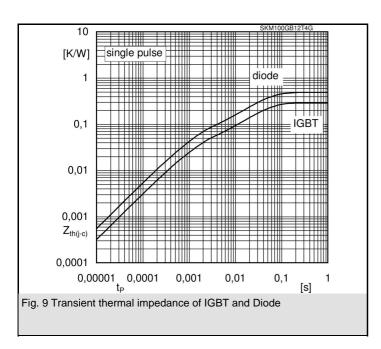


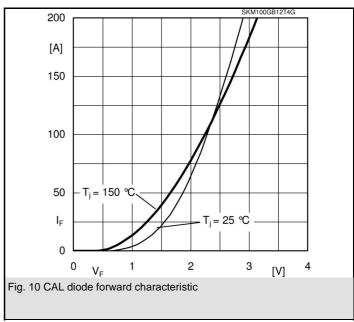












4 11-07-2007 SCH © by SEMIKRON

5 11-07-2007 SCH © by SEMIKRON