

CX9SM AT CRYSTAL

14 MHz to 250 MHz

Low Profile, Ultra-Miniature Surface Mount AT Quartz Crystal

DESCRIPTION

Designed and manufactured in the USA, Statek's CX9SM AT guartz crystal is the newest device available in frequencies ranging from 14 MHz to 250 MHz. This device has been specifically designed for applications requiring a very small foot print and low profile. It is 4.1 mm x 1.5 mm with a height under 1 mm. Using micro-machining processes, this surface-mountable crystal is hermetically sealed within an ultra-miniature ceramic package to ensure high stability and Tight calibration and excellent low aging. frequency/temperature stability make the CX9SM ideally suited for many high frequency applications.

FEATURES

- Low profile (less than 1 mm)
- Ultra-miniature, surface mount design
- Available with glass or ceramic lid
- Hermetically sealed ceramic package
- High shock and vibration survival
- Excellent aging characteristics
- Designed for low power applications
- Full military testing available
- Designed and manufactured in the USA

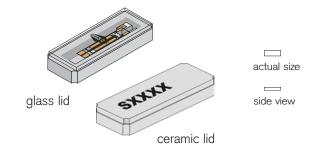
APPLICATIONS

Medical

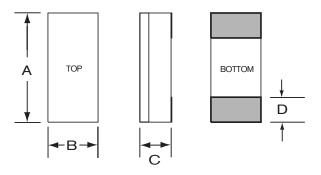
- Neurostimulators
- Medical Telemetry
- Chronic Pain Management
- Cochlear Implants
- Infusion Pumps
- Military & Aerospace
 - Avionic Indicators and Instrumnts
 - Cockpit Instrumentation Displays
 - Data Communications
 - Survival radio

Industrial, Computer & Communications

- Communications
- Transmitters
- Pulse Generators
- Tracking Beacons
- Wildlife Telemetry



PACKAGE DIMENSIONS



	TYPICAL		MAXIMUM	
DIM	inches	mm	inches	mm
А	0.160	4.10	0.170	4.32
В	0.060	1.50	0.068	1.73
С	-	-	see below	
D	0.031	0.79	0.038	0.97

THICKNESS (DIM C) MAXIMUM

	GLASS LID		CERAMIC LID	
MAX	inches	mm	inches	mm
SM1	0.034	0.87	0.035	0.90
SM2/SM4	0.034	0.87	0.035	0.90
SM3/SM5	0.036	0.91	0.037	0.94





SPECIFICATIONS

Specifications are typical at 25°C unless otherwise noted. Specifications are subject to change without notice.

Fundamental Frequency	<u>25 MHz</u>		<u>155.52 MHz</u>
Motional Resistance $R_1(\Omega)$	30	30	25
Motional Capacitance C_1 (fF)	1.8	2.1	2.5
Quality Factor Q (k)	120	60	16
Shunt Capacitance C ₀ (pF)	1.0	1.0	1.4
Calibration Tolerance ¹	± 100 ppm	, or tighter	as required
Load Capacitance	10 pF (unles	ss specified of	herwise)
Drive Level	200 µW M	1AX for f ≤	50 MHz
	100 μW M	1AX for $f >$	• 50 MHz
Frequency-Temperature	± 50 ppm	to ± 10 p	pm (Commercial)
Stability ^{1,3}	\pm 100 ppm to \pm 20 ppm (Industrial)		
	± 100 ppm	n to <u>+</u> 30 p	pm (Military)
Aging, first year ³	5 ppm MA	X (better tha	n 1 ppm available)
Shock, survival	5,000 g, C).3 ms, 1/	2 sine
Vibration, survival ⁴	20 g, 10-2	2,000 Hz s	swept sine
Operating Temp. Range	-10°C to + -40°C to + -55°C to +	-85°C (In	dustrial)
Storage Temp. Range	-55°C to +	-125°C	
Max Process Temperature	260°C for	20 sec.	

1. Other tolerances available. Contact factory.

 Does not include calibration tolerance. The characteristics of the frequency stability over temperature follow that of the AT thickness-shear mode.

 5 ppm MAX for frequencies below 40 MHz. For tighter tolerances and higher frequencies contact factory.

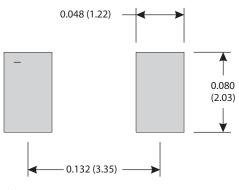
4. Per MIL-STD-202G, Method 204D, Condition D. Random vibration testing also available.

TERMINATIONS

Designation	Termination
SM1	Gold Plated
SM2	Solder Plated
SM3	Solder Dipped
SM4	Solder Plated (Lead Free)
SM5	Solder Dipped (Lead Free)

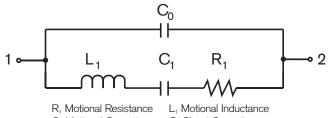
Max Process Temperature 260°C for 20 sec.

SUGGESTED LAND PATTERN



inches (mm)

EQUIVALENT CIRCUIT

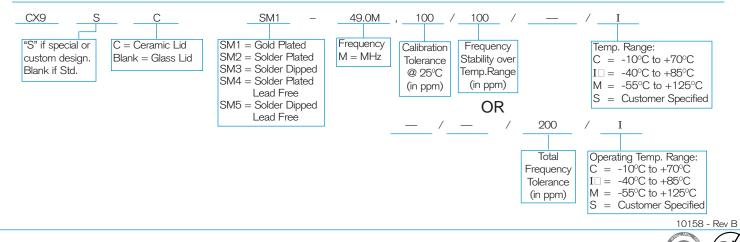


C₁ Motional Capacitance C₀ Shunt Capacitance

PACKAGING OPTIONS

- Tray Pack
- 16mm tape, 7" or 13" reels Per EIA 481 (see Tape and Reel data sheet 10109)

HOW TO ORDER CX9SM AT CRYSTALS



RSG Electronic Components GmbH - Sprendlinger Landstr. 115 - 63069 Offenbach - Germany - www.rsg-electronic.de