Innovoir 2-Wire Low-Profile Duct Smoke Detector



A Division of Pittway 3825 Ohio Avenue, St. Charles, IL 60174 1-800-SENSOR2 (736-7672), Fax 630-377-6495 http://www.systemsensor.com



Models Available

DH100I 2-wire Ionization Detector
DH100P 2-wire Photoelectronic Detector

Features

- Outside mounting tabs
- Telescoping sampling tube*
- Built-in reset button
- Easy to clean
- 12/24 VDC operation
- Ion or photo models available
- Remote test station option
- Air velocity rating from 500 to 4000 FPM
- Remote annunciator option
- Easy and quick mounting to round or rectangular ducts from 1'-12' wide
- Textured cover for convenient visual inspection
- UL 268A listed
- 3-year warranty

System Sensor DH100 2-wire duct smoke detector is available as either an ionization or photoelectric model. This new design allows for simplified cleaning and

maintenance, or a change in application without removing the duct housing. The DH100 samples air currents passing through a duct and gives dependable performance for management of fans, blowers, and air conditioning systems, preventing the spread of toxic smoke and fire gases through the protected area.

WARNING: Duct smoke detectors have specific limitations. **DUCT DETECTORS ARE:**

NOT a substitute for an open area smoke detector, **NOT** a substitute for early warning detection, and **NOT** a replacement for a building's regular fire detection system.

Refer to NFPA 72 and 90A for additional duct detector application information.

Specifications

 Length:
 $14^3/8$ inches (37 cm.)

 Width:
 $5^1/2$ inches (14 cm.)

 Depth:
 $2^3/4$ inches (7 cm.)

 Shipping Weight:
 3.75 lbs. (1.7 kg.)

Operating

Temperature Range: 23° to 131° F (-5° to 55° C)

Operating

Humidity Range: 10% to 93% relative humidity

Air Duct Velocity: 500 to 4000 ft./min.

^{*}Patent pending

Architectural/Engineering Specifications

The air duct smoke detector shall be a System Sensor Model DH100 Series Duct Smoke Detector. The detector housing shall be UL listed per UL 268A specifically for use in air handling systems. The detector shall operate at air velocities of 500 feet per minute to 4000 feet per minute. It shall be capable of local testing via magnetic switch or remote testing using the RTS451KEY Remote Test Station. The unit shall be reset by local reset button or RTS451KEY. The duct detector housing shall incorporate an airtight smoke chamber in compliance with UL 268A, Standard for Smoke Detectors for Duct Applications. The housing shall be capable of mounting to either rectangular or round

ducts without adapter brackets. An integral filter system shall be included to reduce dust and residue effects on detector and housing, thereby reducing maintenance and servicing. Sampling tubes shall either be telescoping or be easily installed after the housing is mounted to the duct by passing through the duct housing. The enlosure shall meet all applicable NEC and NFPA standards regarding electrical junction boxes. Terminal connections shall be of the strip and clamp method suitable for 12-18 AWG wiring.

Electrical Ratings - DH100 (Includes Detector)

System Voltage: 12/24 VDC

Ripple Voltage: 4 Volts peak to peak Start-up Capacitance: 0.02 μ F maximum 8.5 VDC minimum

35 VDC maximum 120 μA maximum

Alarm Ratings: 4.2 VDC minimum at 10mA

6.6 VDC maximum at 100mA

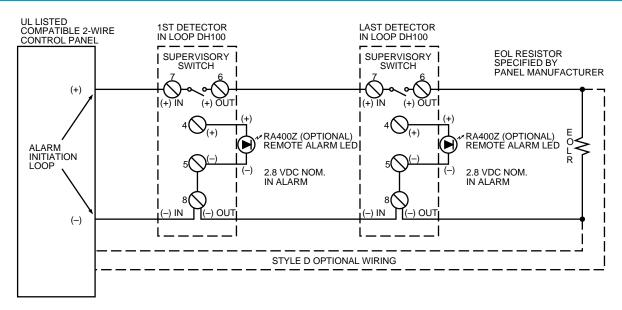
Alarm current must be limited to 100mA or less by the control panel.

If used, the RA400Z remote lamp operates within the specified alarm currents.

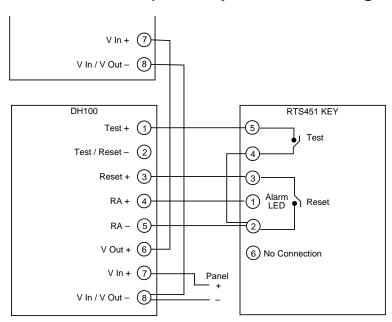
Reset Voltage: 2.50 VDC minimum
Reset Time: 0.3 Sec. maximum
Start-up Time: 34.0 Sec. maximum

Page 2 A05-976-00

DH100 Wiring Guide



System wiring diagram for 2-wire duct detectors (detectors powered from initiating circuit)



Wiring diagram for RTS451/RTS451KEY Remote Test Station to 2-wire duct detectors

Page 3 A05-976-00

Ordering Information

Part No.	Description	RTS451KEY	Remote test station with key lock
DH100I	2-wire ionization duct detector	RTS451	Remote test station
DH100P	2-wire photoelectronic duct detector	RA400Z	Remote annunciator alarm LED
A5052-00	Replacement ionization sensor board	APA451	Remote annunciator with piezo alarm
A5069-00	Replacement photoelectronic sensor board	MOD400R	Sensitivity test module
A5061-00	2-wire power board	F36-09-00	Replacement air filters (two per package)
<u>Accessories</u>		M02-04-00	Test magnet
ST-1.5	Metal sampling tube duct widths 1'-2'	P48-21-00	End cap for metal sampling tubes
ST-3	Metal sampling tube duct widths 2'-4'	S08-39-01	Photo replacement screen
ST-5	Metal sampling tube duct widths 4'-8'	PA400B	Mini-Alert sounder
ST-10	Metal sampling tube duct widths 8'-12'	PS24LOB	Mini-Alert add-on strobe
T80-71-00	Telescoping sampling tube	PS12/24LENSC	Ceiling-mount "SMOKE" lens
P48-55-00	End cap for T80-71-00	PS12/24LENSW	Wall-mount "SMOKE" lens

Accessories

System Sensor provides system flexibility with a variety of accessories, including two remote test stations, and several different means of visible and audible system

annunciation. As with our duct detectors, all duct detector accessories are UL listed.



Piezo Annunciator (UL S4011)



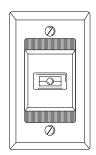
RTS451KEY Remote Test Station with Key (UL S2522)



PA400 with PS24LOW Add-on Strobe (PS12/24LENSW smoke lens option available) (UL S3593)



RTS451 Remote Test Station (UL S2522)



RA400Z Remote Annunciator (UL S2522)

System Sensor Worldwide Manufacturing & Distribution

In Canada:

Telephone: 905-812-0767 Fax: 905-812-0771

In China:

Telephone: 852-2191-9003 Fax: 852-2736-6580 In the Far East:

Telephone: 852-2191-9003 Fax: 852-2736-6580

In India:

Telefax: 91-022-8202564

In Italy:

Telephone: 39-40-9490-111 Fax: 39-40-382137

In Singapore:

Telephone: 65-273-2230 Fax: 65-273-2610 In the United Kingdom:

Telephone: 44-1403-276500 Fax: 44-1403-276501