

Hall Effect IC with Two complementary Outputs

Features:

- Operate from 2.8V to 28V supply voltage.
- On-chip Hall sensor.
- Internal bandgap regulator allows temperature compensated operations and a wide operating voltage range.
- High output sinking capability up to 600mA for driving large load.
- Lower current change rate reduces the peak output voltages during switching.
- Available in rugged low profile SIP-4L packages.
- Built-in protection diode for reverse power supply fault.

General Description:

WSH415 is designed to integrate Hall sensor with two complementary output drivers on the same chip, it is suitable for speed measurement, revolution counting, positioning, and DC brushless motors. It includes a temperature compensated voltage regulator, a differential amplifier, a Hysteresis controller, two open-collector output drivers capable of sinking 600mA current load. An on-chip protection diode is implemented to prevent reverse power fault.

The temperature-dependent bias increases the supply voltage of the hall plates and adjusts the switching points to the decreasing induction of magnets at higher temperatures. Subsequently, the open collector output switches to the appropriate state. WSH415 are rated for operation over temperature range from -20° C to 100°C and voltage ranges from 2.8V to 28V.

Name	P/I/O	Pin#	Description
Vcc	Р	1	Positive Power Supply
OUT1	0	2	Output Pin #1
OUT2	0	3	Output Pin #2
Vss	Р	4	Ground

Pin Descriptions: SIP-4L

Absolute Maximum Rating (at Ta=25° C)

Supply Voltage	Vcc	28V
Output Voltage	Vout	36V



WSH415

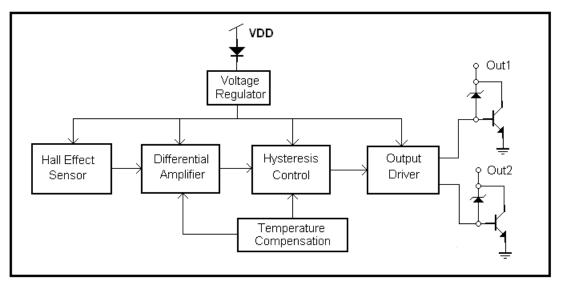
Magnetic flux density		В	 Unlimited
Reverse Protection Voltage		Vr	 28V
Output Current	continuous	Ic	 500mA
	Hold current	Ih	 600mA
	Peak current	Ip	 800mA
Operating Temp	erature Range	Та	 (-20°C to +100°C)
Storage Temperature Range		Ts	 (-65°C to +150°C)
Package Power Dissipation		Pd	 500mw for SIP-4L

Electrical Characteristics:

(T=+25°C, Vcc=2.8V to 28V)

Characteristic	Symbol	Test Conditions	Min	Тур	Max	Units
Supply Voltage	Vcc		2.8		28	V
Output Saturation Voltage	Vout(sat)	Vcc=20V, Ic=200mA B > Bop		0.15	0.4	V
Output Leakage Current	Ileakage	Vcc=20V, B < Brp		<0.1	10	uA
Supply Current	Isupply	Vcc=20V, Output &	—	25	30	mA
Output Rising Time	Tr	Vcc=12V, RL=820Ω CL=20Pf		3.0	10	us
Output Falling Time	Tf	Vcc=12V, RL=820Ω CL=20Pf		0.3	1.5	us
Output Time Differential	∆t	Vcc=12V, RL=820Ω CL=20Pf		0.3	3	us

Function Block:





WSH415

Magnetic Characteristics:

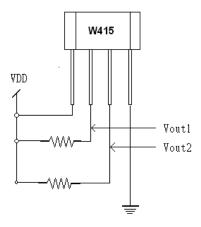
Characteristics	Symbol	Quantity	Min	$Ta = -20^{\circ}C \text{ to } +100^{\circ}C$ $Typ.$	Max	Unit
Operating Point	Bop			60	120	Gauss
Release Point	Brp		-120	-60		
Hysteresis Window	Bop-Brp			50	150	Gauss

Ordering Information:

SIP- 4L: WSH415-XPAN3

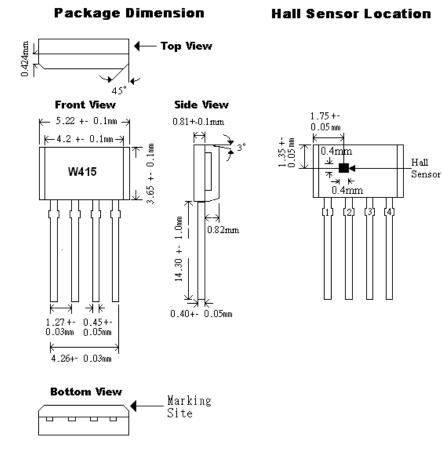
Elec. Grade: 120 Gauss

Test Circuit:

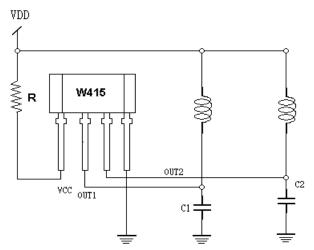




Package Information:



Application Circuit:



Recommend:

12V: R= 0~200Ω

18V: R=300~500Ω