AM-151/AMC-151



Cascadable Amplifier 10 to 500MHz

Rev. V5

Features

• NOISE FIGURE: 5 dB (TYP.)

HIGH THIRD ORDER IP: +38 dBM (TYP.)

P1dB: +21 dBm (TYP.)

Description


The AM-151 amplifier uses a coupler feedback design with high intercept and compression points. The use of coupler feedback minimized noise figure and DC current in a high intercept amplifier. This amplifier is packaged a TO-8 package. Due to the internal power dissipation, the thermal rise is minimized. The ground plane on the PC board should be configured to remove heat from under the package. AM-151 is ideally suited for use where a high intercept high reliability amplifier is required.

Ordering Information

Part Number	Package			
AM-151-PIN [*]	TO-8-1			
AMC-151- SMA**	SMA Connectorized			

^{*}Mounting kit part number AU00071 required for PCB application **SMA Connectorized part is not RoHs compliant.

Product Image



Absolute Maximum Ratings

Parameter	Absolute Maximum			
Maximum Input Power	+20 dBm			
DC Voltage	+15.75 V			
Continuous Input Power	+18 dBm			
Operating Temperature	-55° to +85°C			
Storage Temperature	-65° to +125°C			

Electrical Specifications: $Z_0 = 50\Omega$, $V_{CC} = +15 V_{DC}$

Parameter	Test Conditions	Frequency	Units	Min.	Тур.	Max.
Gain	@ +25°C	50 MHz	MHz	11.5	12.0	12.5
Frequency Response	_	5-500 MHz	dB	_	_	±1.0
Gain Variation with Temperature	_	5-500 MHz	dB	_	_	±0.8
1 dB Compression	Output Power	5-500 MHz 10-500 MHz	dBm dBm	+19 +20	=	=
Noise Figure (max)	_	5-500 MHz	dB	_	_	7.0
Reverse Transmission	_	5-500 MHz	dB	_	-16.0	-13.0
VSWR	_	5-500 MHz	Ratio	_	_	2.0:1
Output IP ²	Two-tone inputs up to +10 dBm	5-500 MHz	dBm	+48	_	_
Output IP ³	Two-tone inputs up to +10 dBm	5-500 MHz	dBm	+34	_	_
V bias	_	_	dBm	+14.5	+15.0	+15.5
I bias	V bias = +15 Vdc	_	mA	_	85	100
Power Dissiapation	@ +15 V Bias	_	mW	_	1275	_

^{***}Heat Sinking: Operation at case temperature above +95°C is not recommended. Heat sinking adequate to dissipate 1.3 W must be provided in use.

[•] India Tel: +91.80.4155721 • China Tel: +86.21.2407.1588

Visit www.macomtech.com for additional data sheets and product information.



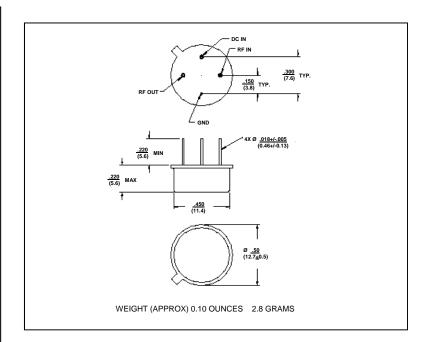
Cascadable Amplifier 10 to 500MHz

Rev. V5

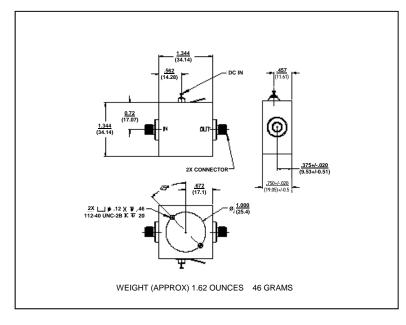
Typical Performance Curves at +25°C

Gain 400 Frequency (MHz) Intercept Point - 2ND ORDER TWO-TONE - - 2ND HARMONIC Frequency - MHz Noise Figure FIGURE Power Output* 200 300 400 FREQUENCY - MHz 500 100 *at 1 dB Gain Compression **VSWR** FREQUENCY - MHz

Outline Drawing: TO-8-1 *



Outline Drawing: SMA Connectorized *



- Dimensions in () are in mm. Unless otherwise noted: .XXX = \pm .010" (.XX = \pm 0.25) .XX = \pm 0.02 (.X = \pm 0.5)
- ADVANCED: Data Sheets contain information regarding a product M/A-COM Technology Solutions is considering for development. Performance is based on target specifications, simulated results, and/or prototype measurements. Commitment to develop is not guaranteed.

 PRELIMINARY: Data Sheets contain information regarding a product M/A-COM Technology.
- PRELIMINARY: Data Sheets contain information regarding a product M/A-COM Technology Solutions has under development. Performance is based on engineering tests. Specifications are typical. Mechanical outline has been fixed. Engineering samples and/or test data may be available. Commitment to produce in volume is not guaranteed.
- North America Tel: 800.366.2266 Europe Tel: +353.21.244.6400
- India Tel: +91.80.4155721
 China Tel: +86.21.2407.1588
 Visit www.macomtech.com for additional data sheets and product information.