

Electronics

# Voltage Variable Absorptive Attenuator 30 dB, 0.5-2.0 GHz

## Features

- Single Positive Voltage Control: 0 to +5 Volts
- 30 dB Voltage Variable Attenuation
- ± 2 dB Linearity from BSL
- Low DC Power Consumption
- Temperature Range: -40°C to +85°C
- Fast Switching Speed
- Lead-Free SOIC-8 Package
- 100% Matte Tin Plating over Copper
- Halogen-Free "Green" Mold Compound
- 260°C Reflow Compatible
- RoHS\* Compliant Version of AT-110-2

## Description

M/A-COM's MAAVSS0008 is a GaAs MMIC voltage variable absorptive attenuator in a lead-free SOIC-8 surface mount plastic package. The MAAVSS0008 is ideally suited for use where linear attenuation fine tuning and very low power consumption are required.

Typical applications include radio, cellular, GPS equipment and automatic gain/level control circuits.

The MAAVSS0008 is fabricated with a monolithic GaAs MMIC using a mature 1-micron process. The process features full chip passivation for increased performance and reliability.

## **Ordering Information**

Part Number	Package		
MAAVSS0008	Bulk Packaging		
MAAVSS0008TR	1000 piece reel		

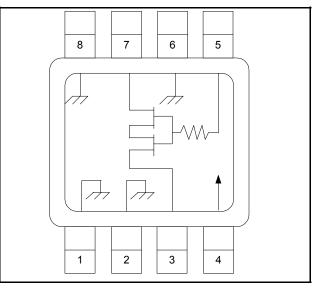
Note: Reference Application Note M513 for reel size information.

## RoHS Compliant



MAAVSS0008 V2

## Functional Schematic <sup>1,2,3</sup>



1.  $V_{CC}$  = +5 VDC ± 0.5 VDC @ 300 µA maximum.

2.  $V_c = 0$  VDC to +5 VDC @ 6.6 mA maximum.

3. External DC blocking capacitors are required on all RF ports.

## **Pin Configuration**

Pin No.	Function	Pin No.	Function
1	Ground	5	Vc
2	Ground	6	Ground
3	RF Port	7	RF Port
4	V <sub>CC</sub>	8	Ground

## Absolute Maximum Ratings <sup>4,5</sup>

Parameter	Absolute Maximum		
Input Power	+21 dBm		
Supply Voltage $V_{CC}$	-1 V <u>&lt;</u> V <sub>CC</sub> <u>&lt;</u> +8 V		
Control Voltage $V_{C}$	-1 V <u>&lt;</u> V <sub>C</sub> <u>&lt;</u> V <sub>CC</sub> + 0.5 V		
Operating Temperature	-40°C to +85°C		
Storage Temperature	-65°C to +150°C		

4. Exceeding any one or combination of these limits may cause permanent damage to this device.

M/A-COM does not recommend sustained operation near these survivability limits.

\* Restrictions on Hazardous Substances, European Directive 2002/95/EC.

1

M/A-COM Inc. and its affiliates reserve the right to make changes to the product(s) or information contained herein without notice. M/A-COM makes no warranty, representation or guarantee regarding the suitability of its products for any particular purpose, nor does M/A-COM assume any liability whatsoever arising out of the use or application of any product(s) or information.

• North America Tel: 800.366.2266 / Fax: 978.366.2266

- Europe Tel: 44.1908.574.200 / Fax: 44.1908.574.300
- Asia/Pacific Tel: 81.44.844.8296 / Fax: 81.44.844.8298

Visit www.macom.com for additional data sheets and product information.



## RoHS Compliant



# Voltage Variable Absorptive Attenuator 30 dB, 0.5-2.0 GHz

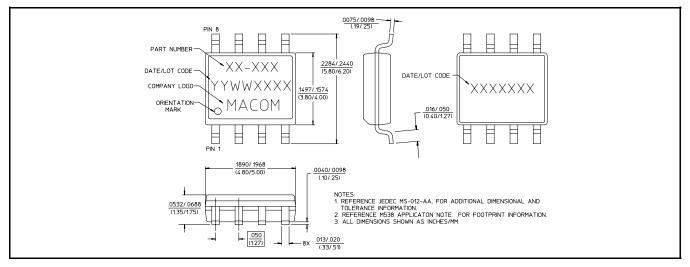
MAAVSS0008 V2

## Electrical Specifications<sup>6</sup>: $T_A = 25^{\circ}C$ , $Z_0 = 50 \Omega$

Parameter	Test Conditions	Units	Min	Тур	Max
Insertion Loss	0.5 - 1.0 GHz 1.0 - 2.0 GHz	dB dB		2.8 3.3	3.0
Attenuation	1.0 GHz 1.0 - 2.0 GHz	dB dB	37.5 —	 35	—
Flatness (Peak to Peak)	0.5 - 1.0 GHz 1.0 - 2.0 GHz	dB dB		± 0.5 ± 1.2	—
VSWR	_	Ratio	—	2:1	_
Trise, Tfall	10% to 90% RF, 90% to 10% RF	μS	—	0.2	_
Ton, Toff	50% Control to 90% RF, 50% Control to 10% RF	μS	—	0.2	_
Transients	In-band	mV	—	70	—

6. External DC blocking capacitors are required on all RF ports.

## Lead-Free SOIC-8<sup>†</sup>



<sup>†</sup> Reference Application Note M538 for lead-free solder reflow recommendations.

## **Handling Procedures**

Please observe the following precautions to avoid damage:

### **Static Sensitivity**

Gallium Arsenide Integrated Circuits are sensitive to electrostatic discharge (ESD) and can be damaged by static electricity. Proper ESD control techniques should be used when handling these devices.

2

- Europe Tel: 44.1908.574.200 / Fax: 44.1908.574.300
- Asia/Pacific Tel: 81.44.844.8296 / Fax: 81.44.844.8298

Visit www.macom.com for additional data sheets and product information.

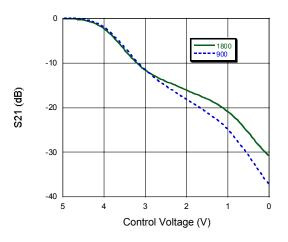
M/A-COM Inc. and its affiliates reserve the right to make changes to the product(s) or information contained herein without notice. M/A-COM makes no warranty, representation or guarantee regarding the suitability of its products for any particular purpose, nor does M/A-COM assume any liability whatsoever arising out of the use or application of any product(s) or information.



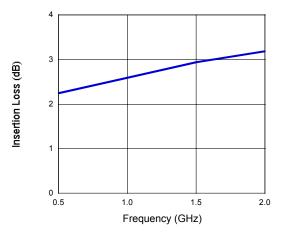
## Voltage Variable Absorptive Attenuator 30 dB, 0.5-2.0 GHz

## Typical Performance Curves @ 25°C

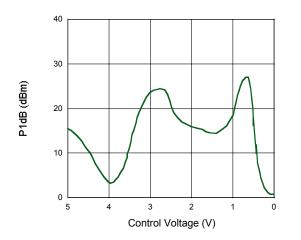
Attenuation vs. Control Voltage, F = 900, 1800 MHz



### Insertion Loss vs. Frequency



### 1 dB Compression vs. Control Voltage. F = 900 MHz



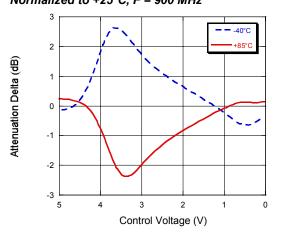
M/A-COM Inc. and its affiliates reserve the right to make changes to the product(s) or information contained herein without notice. M/A-COM makes no warranty, representation or guarantee regarding the suitability of its products for any particular purpose, nor does M/A-COM assume any liability whatsoever arising out of the use or application of any product(s) or information.

RoHS Compliant

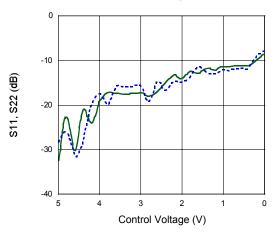


MAAVSS0008 V2

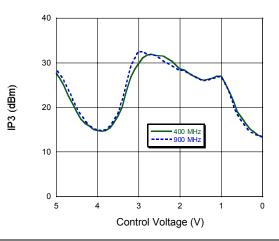
Attenuation vs. Temperature Normalized to +25°C, F = 900 MHz



#### Return Loss vs. Control Voltage, F = 900 MHz



### IP3 vs. Control Voltage



- North America Tel: 800.366.2266 / Fax: 978.366.2266
- Europe Tel: 44.1908.574.200 / Fax: 44.1908.574.300
- Asia/Pacific Tel: 81.44.844.8296 / Fax: 81.44.844.8298

Visit www.macom.com for additional data sheets and product information.