

Vishay Lite–On Power Semiconductor

10A Bridge Rectifier

Features

- Diffused junction
- Low forward voltage drop, high current capability
- Surge overload rating to 300A peak
- Ideal for printed circuit board applications
- Case to terminal isolation voltage 2500V
- Plastic material UL Recognition flammability classification 94V–0
- This series is UL listed under recognized component index, file number E95060

Absolute Maximum Ratings

$T_j = 25^{\circ}C$					
Parameter	Test Conditions	Туре	Symbol	Value	Unit
Repetitive peak reverse voltage		PBU1001	V _{RRM}	50	V
=Working peak reverse voltage		PBU1002	=V _{RWM}	100	V
=DC Blocking voltage		PBU1003	=V _R	200	V
		PBU1004		400	V
		PBU1005		600	V
		PBU1006		800	V
		PBU1007		1000	V
Peak forward surge current			I _{FSM}	300	А
Average forward current	T _C =100°C		I _{FAV}	10	А
Junction and storage temperature range			T _j =T _{stg}	-65+150	°C

Electrical Characteristics

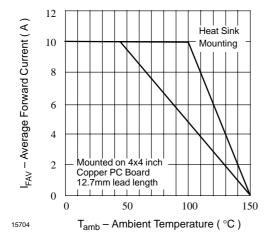
 $T_i = 25^{\circ}C$

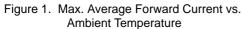
Parameter	Test Conditions	Туре	Symbol	Min	Тур	Max	Unit
Forward voltage	I _F =5A		V _F			1	V
Reverse current	T _C =25°C		I _R			10	μΑ
	T _C =125°C		I _R			1	mA
I ² t Rating for fusing			l ² t			373	A ² s
Thermal resistance junction to case	mounted on heatsink		R _{thJC}		8		K/W

Vishay Lite-On Power Semiconductor



Characteristics ($T_j = 25^{\circ}C$ unless otherwise specified)





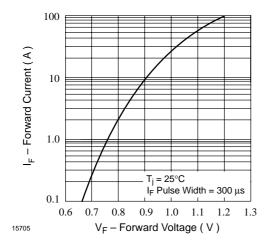


Figure 2. Typ. Forward Current vs. Forward Voltage

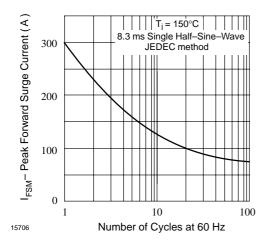


Figure 3. Max. Peak Forward Surge Current vs. Number of Cycles

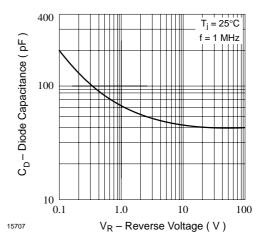


Figure 4. Typ. Diode Capacitance vs. Reverse Voltage

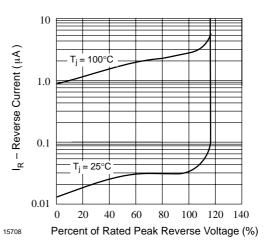
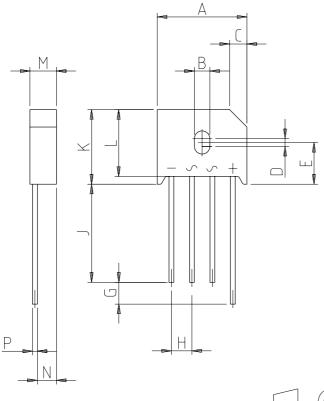


Figure 5. Typ. Reverse Current vs. Percent of Rated Peak Reverse Voltage



Vishay Lite–On Power Semiconductor

Dimensions in mm



	PBU				
Dim	Min	Max			
Α	22.70	23.70			
В	3.80	4.10			
C	4.20	4.70			
D	1.70	2.20			
E	10.30	11.30			
G	4.50	6.80			
Н	4.80	5.80			
J	25.40	-			
K	-	19.30			
L	16.80	17.80			
М	6.60	7.10			
Ν	4.70	5.20			
Ρ	Ø1.20	Ø1.30			
Al	All Dimensions in mm				



14475

Case: molded plastic Polarity: as marked on case Approx. weight: 8.0 grams Mounting position: any Mounting: through hole for #6 screw Mounting torque: 5.0 Inch-pounds maximum Marking: type number

Vishay Lite-On Power Semiconductor



Ozone Depleting Substances Policy Statement

It is the policy of Vishay Semiconductor GmbH to

- 1. Meet all present and future national and international statutory requirements.
- 2. Regularly and continuously improve the performance of our products, processes, distribution and operating systems with respect to their impact on the health and safety of our employees and the public, as well as their impact on the environment.

It is particular concern to control or eliminate releases of those substances into the atmosphere which are known as ozone depleting substances (ODSs).

The Montreal Protocol (1987) and its London Amendments (1990) intend to severely restrict the use of ODSs and forbid their use within the next ten years. Various national and international initiatives are pressing for an earlier ban on these substances.

Vishay Semiconductor GmbH has been able to use its policy of continuous improvements to eliminate the use of ODSs listed in the following documents.

- 1. Annex A, B and list of transitional substances of the Montreal Protocol and the London Amendments respectively
- 2. Class I and II ozone depleting substances in the Clean Air Act Amendments of 1990 by the Environmental Protection Agency (EPA) in the USA
- 3. Council Decision 88/540/EEC and 91/690/EEC Annex A, B and C (transitional substances) respectively.

Vishay Semiconductor GmbH can certify that our semiconductors are not manufactured with ozone depleting substances and do not contain such substances.

We reserve the right to make changes to improve technical design and may do so without further notice. Parameters can vary in different applications. All operating parameters must be validated for each customer application by the customer. Should the buyer use Vishay-Telefunken products for any unintended or unauthorized application, the buyer shall indemnify Vishay-Telefunken against all claims, costs, damages, and expenses, arising out of, directly or indirectly, any claim of personal damage, injury or death associated with such unintended or unauthorized use.

> Vishay Semiconductor GmbH, P.O.B. 3535, D-74025 Heilbronn, Germany Telephone: 49 (0)7131 67 2831, Fax number: 49 (0)7131 67 2423